

VACUETTE® FC Mix Tube

Effective glycolysis inhibition for precise determination of the in vivo blood sugar content.



for immediate stabilisation of blood sugar content

Stabilisation immediately after collection.



GLUCOSE STABILISATION RIGHT FROM THE BEGINNING

Plasma glucose levels are essential for the evaluation of diabetes mellitus as well as gestational diabetes.

Diabetes mellitus is one of the most common metabolic disorders in the world. The breakdown of glucose (glycolysis) in venous blood samples is of great significance in pre-analytics, particularly in relation to the diagnosis of diabetes mellitus and gestational diabetes.

Greiner Bio-One has a solution in the form of the VACUETTE® FC Mix Tube.

This special additive mixture not only reduces the pH value and blocks the pH-dependent enzymes that would be active in the initial stage of the glycolysis cascade. The VACUETTE® FC Mix Tube from Greiner BioOne can also stabilize the sample immediately after collection for up to 48 hours.

THE ADVANTAGES ARE CLEAR:

- / Based on the in vivo value (almost 100%)
- / Avoids false negative diagnoses of diabetes patients
- / Stabilisation allows for longer transport and storage times

FC MIX PRESERVES

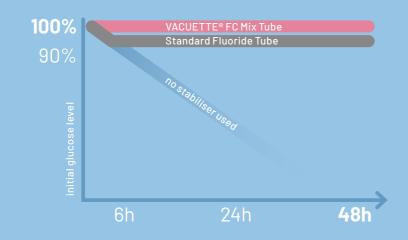
the in vivo concentration of glucose for up to 48 hours


IMMEDIATE STABILISATION

INITIAL GLUCOSE LEVEL⁵

Greiner Bio-One has a solution to stop the breakdown of glucose in venous blood samples.

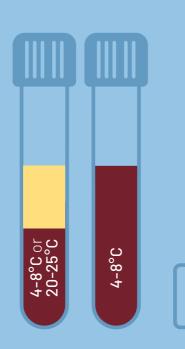
The citrate fluoride additive in the tube stabilises the in vivo concentration of glucose in the sample 1 right from the beginning





Should the tubes be stored longer than 24 hours at room temperature, samples should be centrifuged after blood collection.

1800 G



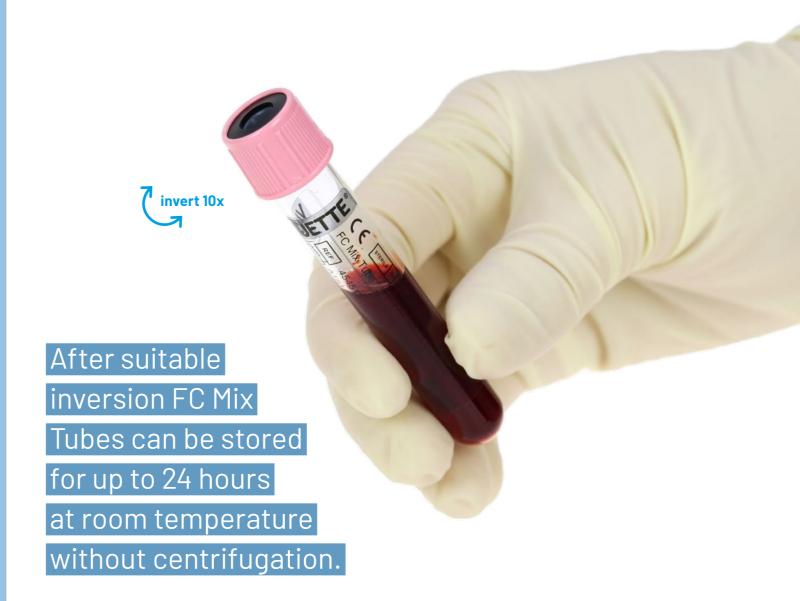
Centrifuged aliquots from FC Mix Tubes can be stored for up to 48 hours at room temperature. Tubes should be centrifuged within 20 minutes after blood collection. Cooling of the samples is also suitable for 48 hours glucose stabilization.

TRIED-AND-TESTED VACUUM TECHNOLOGY

The shatter-proof tube is made of polyethylene terephthalate (PET). PET is important for the stability of the vacuum. The safety cap is particularly easy to open and allows for hygienic working. The transparent plastic label provides an optimum view of the tube contents.

The powder additive in the VACUETTE® FC Mix Tube has no dilution effect. There is no need to take a conversion factor into consideration. Inverting ten times ensures that the tube additive is completely dissolved and well

mixed with the sample.



www.gbo.com

Find these and more products in our online shop

THE UNIQUE ADDITIVE MIXTURE IS WHAT MAKES THE DIFFERENCE

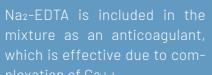
According to the guidelines from the DDG*/DGGG**, the citrate fluoride additive in the tube stabilises the *in vivo* concentration of glucose in the sample ^{1,2}.

Citrate/citric acid buffer ensures a quick stabilisation: Glycolysis depends on the pH value. It is catalysed by the enzymes hexokinase and phosphofructokinase. When stored between + 4°C and room temperature, the enzymes, and consequently also glycolysis, are suppressed and the blood sugar is therefore constantly held at the in vivo value ^{3,4}.

In order to extend the inhibition to 48 hours, the tube contains a sodium fluoride additive.

THE ADDITIVE COMPONENTS SERVE TO STABILISE.

- / Citrate/citric acid buffer ensures quick stabilisation
- / Inhibition via sodium fluoride
- / EDTA as anticoagulant





Download

studies on www.gbo.com Extensive study material on the

VACUETTE® FC Mix
Tube can be found

PRODUCT OVERVIEW

VACUETTE® FC Mix Tube

Inner / Outer [Qty.]: 50 / 1,200

Item No.	Nominal volume	Cap colour	Ring Colour	Thread type	Tube size	Label
454510	2 ml	o pink	○white	non-ridged	13 x 75	transparent
454511	2 ml	grey	○ white	non-ridged	13 x 75	transparent
454512	3 ml	grey	● black	non-ridged	13 x 75	paper
454513	3 ml	o pink	● black	non-ridged	13 x 75	transparent
454514	3 ml	grey	● black	non-ridged	13 x 75	transparent

REFERENCES:

Carta M, Bonetti G, Giavarina D. Plasma glucose sampling using lyophilized citrate tubes: impact on the diagnosis of gestational diabetes mellitus. Diabet Med. 2020 Oct 15:e14422. doi: 10.1111/dme.14422.

Bonetti, G., Giavarina, D., & Carta, M. (2019). Clinical impact of citrate-containing tubes on the detection of glucose abnormalities by the oral glucose tolerance test, Diagnosis, 6(4), 377-383. doi: https://doi.org/10.1515/dx-2018-0100

- * Deutsche Diabetes Gesellschaft (German Diabetes Society)
- ** Deutsche Gesellschaft für Gynäkologie und Geburtshilfe (German Society for Gynaecology and Obstetrics)

- Kellerer et al, Gestationsdiabetes mellitus

 Praxisleitlinie der DDG und der DGGG,
 [Gestational diabetes practice guidelines of the DDG and DGGG] (2011)
- Sacks et al, Guidelines and Recommendations of Laboratory Analysis in the Diagnosis and Management of Diabetes Mellitus, Clinical Chemistry 57:6 (2011)
- Yagmur and Van Helden et al, Effektive Glykolyse-Inhibierung im Citrat-gepufferten venösen Vollblut und Plasma [Effective glycolysis inhibition in citrate-buffered venous full blood and plasma], Lab Med (2012), 36(3):169-177
- Gambino et al, Acidification of Blood Is Superior to Sodium Fluoride Alone as an Inhibitor of Glycolysis, Clinical Chemistry 55:5 (2009)
- 5. Diagnostic Samples: From The patient to the Laboratory, 4th Edition
- Biochemie, Jeremy M. Berg, John L. Tymoczko, Lubert Stryer, 2007

s/ www.gbo.com

making a difference



GREINER BIO-ONE GMBH KREMSMÜNSTER, AUSTRIA

PHONE +43 7583 6791-0 FAX +43 7583 6318 E-MAIL office@at.gbo.com



GREINER BIO-ONE IS A GLOBAL PLAYER.

FIND THE CONTACT DETAILS OF YOUR LOCAL PARTNER ON OUR WEBSITE.



This product information is addressed exclusively to healthcare professionals. Devices of Greiner Bio-One are to be used by properly trained healthcare professionals only in accordance with the relevant Instructions for Use (IFU). For a listing of indications, contraindications, precautions and warnings, please refer to the Instructions for Use which accompanies each product. For more information contact your local Greiner Bio-One sales representative or visit our website.

All information is provided without guarantee despite careful processing. Any liability, warranty or guarantee of Greiner Bio-One GmbH is excluded. All rights, errors and changes are reserved. If not stated otherwise, Greiner Bio-One GmbH has all copyrights and/or other (user-)rights in this documents, in particular to signs such as the mentioned (word-picture-)brands and logos. Any use, duplication or any other use of the rights of Greiner Bio-One GmbH is expressly prohibited. Media owner: Greiner Bio-One GmbH / Manufacturer: [Samson Druck GmbH / 5581 St. Margarethen]

