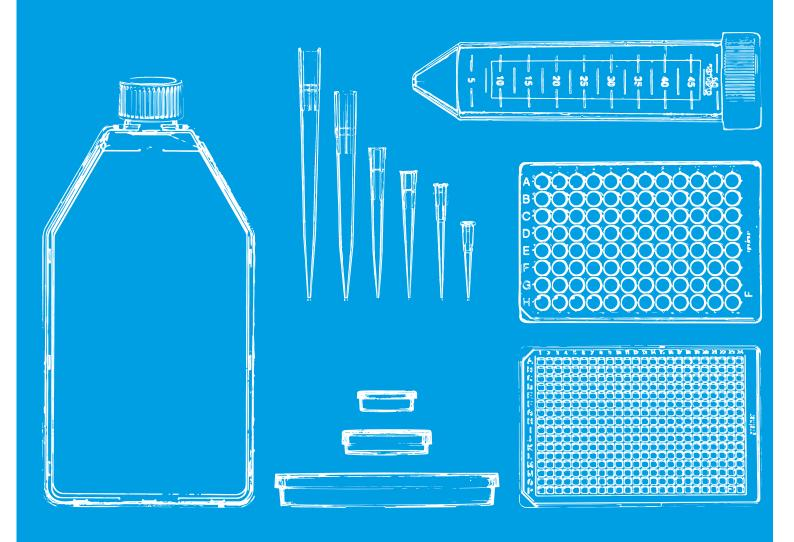
making a difference

Download our latest catalogue:



BIOSCIENCE CATALOGUE







www.gbo.com

making a difference



To us, health is the highest personal priority. This inspires our daily mission of serving life sciences and healthcare professionals with advanced and sustainable products and solutions.

It is the passion and commitment of our employees employees that makes the difference. With a targeted approach, our global team continuously strives for excellence and works closely with our customers.

We empower people to make a difference in health.

H Z U H Z O U

6 10 12 14

OEM

Tailor made solutions

BIOSCIENCE PREANALYTICS

Making a difference in research and science

PRODUCTS


Here you can find our product overview

18 251 284

Preanalytical

specimen collec-

tion systems and safety solutions



TECHNICAL APPENDIX



VALUE PROPOSITIONS

About our value propositions



SERVICE

17

E-Commerce Solutions from Greiner Bio-One NUMERICAL

INDEX

CELL CULTURE

35

CELLSTAR [®] Cell Culture Flasks	40
CELLSTAR [®] Cell Culture Dishes	48
CELLSTAR [®] Cell Culture Multiwell Plates	53
ThinCert [®] Cell Culture Inserts for 6, 12 and	
24 Well Multiwell Plates	57
ThinCert [®] 96 Well HTS Insert for	
high-throughput applications	62
CELLSTAR [®] Cell Culture Microplates	64
CELLSTAR [®] Cell Culture Tubes	72
EASYstrainer Cell Strainers	74

77 MASS CELL CULTURE

CELLMASTER Cell Culture Roller Bottles	78
CELLdisc Cell Culture Device	81

89 3D CELL CULTURE

CELLSTAR [®] Cell Culture Vessels Cell-Repellent Surface	90
Magnetic 3D Cell Culture	94
ThinCert [®] Cell Culture Inserts for 6, 12	
and 24 Well Multiwell Plates	99

105 PRODUCTS FOR MICROSCOPY

CELLview Dish Cell Culture Dish with Glass Bottom	110
CELLview Slide Cell Culture Slide with Glass Bottom	112
CELLview Plate Cell Culture Plate with Glass Bottom	114
SCREENSTAR Microplates	116
SensoPlate Glass Bottom Microplates	118

S H U D D C U C U C





96 Well Microplates	126
384 Well Microplates	130
1536 Well Microplates	134
Polypropylene Storage Plates	136
Microplates for Compound Storage	139
Non-binding Microplates	141
Streptavidin-coated Microplates	144
UV-Star® Microplates	146
Lids / Sealers / CapMats	148
Protein Crystallisation Plates	151



ELISA Microplates	160
ELISA Strip Plates	162
Immuno Tubes	165
Terasaki Plates	167



172

179 TUBES / MULTIPURPOSE BEAKERS

Tubes without closures	180
Tubes with closures	183
Separation Tubes	188
Multipurpose Containers / Beakers	190

195 CRYOTECHNICS

Cryo.s Cryo Tubes	196
, , ,	202
Cryo.s Biobanking Tubes	205

217 REACTION TUBES / ANALYSER CUPS

Reaction Tubes Analyser Cups	218
Semi-micro / Macro Cuvette	221

225 MOLECULAR BIOLOGY

Sapphire PCR Tubes	226
Sapphire PCR Microplates	230

233 LIQUID HANDLING

Sapphire Pipettes	234
Sapphire Pipette Tips	237
CELLSTAR [®] Serological Pipettes	246



Lab Equipment

252







WE ARE PROUD TO PRESENT YOU OUR NEW DIGITAL SHOWROOM & 3D CELL CULTURE LAB











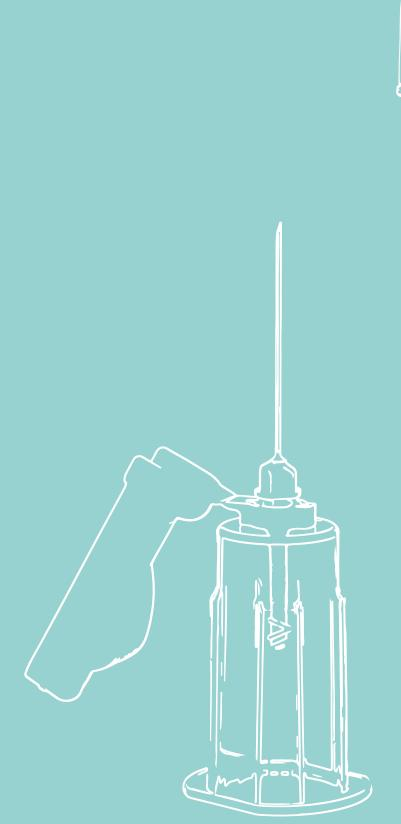
MAKING A DIFFERENCE IN RESEARCH AND SCIENCE

Greiner Bio-One is one of the leading suppliers of special products for the cultivation and analysis of cell and tissue cultures. Under the brand name CELLSTAR®, we offer cell culture flasks, dishes and plates in a wide variety of formats and surface modifications, so that you will always find exactly the right product for every application and all cell types.

In addition, we have been developing and producing microplates for high-throughput screening for more than 60 years, enabling industry and research to carry out fast and efficient drug testing. Among other things, Greiner Bio-One was the first manufacturer to introduce a microplate in 1536 well format to the market, setting new standards in terms of automation, performance and cost reduction.

Based on decades of experience in the cryogenic storage of samples, we also offer comprehensive solutions for automated storage systems in biobanks.

- / High-quality products for your lab
- / Special products for cell and tissue culture
- / Microplates for industry and research
- / Cryogenic storage systems





PREANALYTICAL SPECIMEN COLLECTION SYSTEMS AND SAFETY SOLUTIONS

Greiner Bio-One was the first company in the world to successfully launch a blood collection system made out of virtually unbreakable PET plastic including a safety cap. Many components of the VACUETTE® System have often been copied, but never reached our high quality standards.

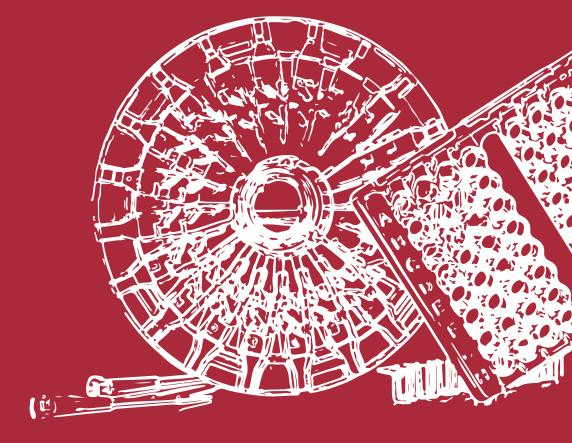
As a trendsetter in the field

of sample collection, we offer solutions that meet the highest demands of our customers. Because your work is an important contribution to health protection.

Continuously new and improved product solutions, perfect functionality, maximum safety and high product quality are the result of decades of experience.

- / Provide safety
- / Simplify handling
- / Provide support
- / Increase efficiency
- / Save costs






TAILOR MADE SOLUTIONS

Greiner Bio-One as an Original Equipment Manufacturer (OEM) is a long-term partner of the pharmaceutical industry, biotechnology, diagnostic and medical technology industries. The company manufactures numerous products through injection moulding and offers the entire product development and production process. From design, via prototyping, through fully automated manufacturing, Greiner Bio-One delivers the complete solution with support of experienced scientists, engineers and specialists. With a global sales network spe-

cifically established for the field of OEM, Greiner Bio-One offers custom-made solutions with personal service.

- / Research & development with diverse application and research laboratories
- / Construction of moulds, planning of plants and assembly lines
- / Modern, fully automated production
- / Post-production according to customer requirements
- / Comprehensive quality assurance and management system
- / Worldwide networked warehousing and customer service



SERVICE@ GREINER BIO-ONE

FAST. SECURE. EFFICIENT. E-COMMERCE SOLUTIONS FROM GREINER BIO-ONE

As your strong partner in the fields of biotechnology, diagnostics, medical devices and research, Greiner Bio-One already provides you with solutions on a daily basis. In addition, we can offer you a wide selection of e-business solutions to ensure the optimal integration of our products and services into your purchasing process. That in turn will significantly reduce your process-related costs and warehouse costs.

Take advantage of e-business connectivity and make your processes faster, more secure and more efficient. Greiner Bio-One offers you numerous solutions and the necessary expertise to support your processes, regardless of which ERP system you use. Would you like to purchase via our online shop or are you interested in one of our eProcurement solutions such as EDI or OCI?

In order to stay informed, you can subscribe to our Greiner Bio-One Newsletter and never miss any news about our products and events.



- / Online-Shop
- / EDI (Electronic Data Interchange)
- / OCI (Open Catalogue Interface)
- / Electronic catalogues

Subscribe to our newsletter and never miss the latest news!





As scientists, we share your passion for your research success. We are happy to support you wherever and whenever we are needed.

greiner

TRUE TRUST

Take advantage of our experience and passion for your projects and tasks

WE KEEP OUR PROMISES

For us, real trust means keeping promises. This is one of the core values that we are committed to as a company, both towards you as our customers and towards our employees.

As a family-owned company, we believe that trusting, active partnership is the key to sustainable and reliable processes. We understand your requirements, speak your language and are happy to support you in advancing your scientific progress. We are at your side at every stage – our competent team of experts is always on hand, from the first contact and flawless delivery of our products, to all forms of after-sales service.



PUT YOUR TRUST IN US:

- Partner for sustainable and reliable processes
- 60 years of experience in science and healthcare
- / Innovation with tradition
- Support during every work step



With state-of-the-art technology, we develop high-performance solutions for consistent, reproducible results that you can always rely on.

greiner

QUALITY

Reproducible results you can rely on

CONSISTENTLY HIGH QUALITY FOR RELIABLE RESULTS

Quality has been our top priority for 60 years. This applies all over the world, as all of our production facilities are committed to the same high standard.

Our products are made from strictly controlled, certified raw materials. With state-of-theart production technology and continuous in-process checks by specially trained employees, we ensure consistent quality of the products. Quality promise not only relates to the manufacturing process and therefore to product quality, but to every process and every interaction with you. We are ISO 9001 and ISO 13485 certified.



CONSISTENT HIGH QUALITY:

- / Locationindependent
- / State-of-the-art manufacturing technologies
- / Controlled and certified raw materials
- / ISO 9001 and ISO 13485 certified



DISCOVER MORE:



Thanks to our presence in over 100 countries, you can rely on us to provide you with consistent high quality, availability and support.

Wherever you are.

GLOBAL PRESENCE

There to support you - wherever you are

ON-SITE FOR YOU WORLDWIDE

By global presence we mean being there for you whenever and wherever you need us.

Our seven production sites in Europe, Asia and North and South America meet the same high quality standards and ensure low-risk delivery routes and a secure product supply. The support teams of our 28 offices and distributors in more than 100 countries are helpful and competent, and are always on hand when you need help or support.



WE PLACE IMPOR-TANCE ON:

- / Competent local support
- / Optimum product availability
- / Consistent high quality worldwide



DISCOVER MORE:



Our innovative spirit supports the results of your pioneering work. In the past, present and future.

STATE-OF-THE-ART TECHNOLOGY

Pioneers for progress

IDEAS BECOME SOLUTIONS

For more than 60 years, our passion for plastic technology and manufacturing processes has driven us to constantly innovate to support you optimally in your daily work and ensure your success.

We have been instrumental in the development of consumables in the diagnostics and life sciences industries, as well as in the medical market, since 1963. We are proud of our rich pioneering history – from the production of the first plastic petri dishes, to Europe's first plastic vacuum sampling system or the invention of the world's first 1536-well microplates. We will continue to strive for new and innovative product solutions that are precisely tailored to your requirements and optimally support you in your daily work.



PROGRESS NEEDS PIONEERS:

- Product solutions for current and emerging trends
- / Innovative production technologies



We work hand in hand with you to develop tailored solutions to suit your requirements.

CUSTOMER FOCUS

We focus on you and your goals

WE SUPPORT YOU SO WE CAN MAKE BIG THINGS HAPPEN TOGETHER

Everything we do and the way we do it is designed to make your work easier. By understanding your wishes and needs, as well as your requirements and workflows, we are able to offer you real added value and thus trust in longterm and sustainable customer relationships.

We are here to provide you with the best products and solutions

to suit your needs. Our dedicated team ensures that processes run smoothly and is always on hand when needed. Our multidisciplinary teams have many years of practical experience in science and laboratory work and understand the challenges of your daily work first hand. We are happy to use this expert knowledge to create training materials tailored to your specific needs.



WE OFFER:

- / Long-term customer relationship
- / Solutions to suit your requirements
- / Training and training materials



DISCOVER MORE:



We use over 60 years of experience in the laboratory and healthcare sectors, and our passion for innovation, to meet your requirements and grow with you.

EXPERTISE

n all relevant market trends

WE SPEAK YOUR LANGUAGE

We understand your tasks and their workflows with all their requirements. Our experts are at your side with more than 60 years of experience – from the development of products and solutions to support with regulatory issues or individual training.

More than 80% of our sales and application specialists have a background in natural sciences

and practical experience in the laboratory. We would be happy to advise you on site – at the place where your requirements arise. You can rely on our expertise to quickly integrate our products into your processes, because we know and understand your workflow. We are happy to support you in every step of your individual workflow, for example with product training, support documentation and service.



WHAT WE OFFER:

- Comprehensive portfolio for your workflow needs
- / Experienced team of industry experts
- / Best practices for optimal efficiency



DISCOVER MORE:



We help you to optimize your operations and processes so that you can always achieve the best possible results.



EFFICIENCY

We are your partner for increasing efficiency – inside and outside the laboratory

WE INCREASE YOUR EFFICIENCY

In the laboratory and day-today work, increasing efficiency is no longer just an option, but an essential requirement. As a strategic cooperation partner for day-to-day routine activities in and outside the laboratory, we support you in overcoming your current and future challenges.

We offer significant added value by supporting the efficiency of your workflows. For example, our digital solutions create a connection between pre-barcoded test tubes and patient data from the laboratory information system. This reliably rules out mix-ups and minimizes sampling errors. Your workflows can thus be measurably optimized, better results can be achieved with minimum time, resources, and work.



YOUR STRATEGIC PARTNER:

- / Increased efficiency
- / Digital solutions
- / Best practice recommendations



DISCOVER MORE:



We are committed to climate protection and limiting global warming to 1.5°C.

SUSTAINABILITY

the principle behind our processes for many years

BECAUSE IT'S REALLY IMPORTANT TO US

Sustainable action is the basic prerequisite for a future worth living in. As a plastics processing company, we strive to develop sustainable solutions that provide answers to the major challenges of our time.

Greiner AG's overarching "Blue-Plan" strategy focuses on the three pillars of climate, circular economy and people. Greiner Bio-One is also working intensively on these sub-areas.

As a producer of plastic medical products, it is our declared longterm goal to combine ecological, economic and social aspects. We attach particular importance not only to your excellent supply of high-quality products, but also to energy-efficient and sustainable operation as a plastics producer.




OUR GOALS UNTIL 2030:

- / Comprehensive circular approach
- Preparation of employees for the challenges of the future



DISCOVER MORE:





The secret of the continuing success of the CELLSTAR[®] product line from Greiner Bio-One lies in its high quality and reliability. For more than 60 years, Greiner Bio-One has been setting standards for future-oriented research and new technologies in the field of cell culture.

CELL CULTURE

/	CELLSTAR® Cell Culture Flasks
	Cell Scraper45 Media Bottles46 Disposal Bags47
1	CELLSTAR® Cell Culture Dishes
1	CELLSTAR® Cell Culture Multiwell Plates 53 Multiwell Plates 6 / 12 / 24 / 48 Well Format54 Multiwell Plates Advanced TC
/	ThinCert [®] Cell Culture Inserts for 6, 12 and 24 Well Multiwell Plates

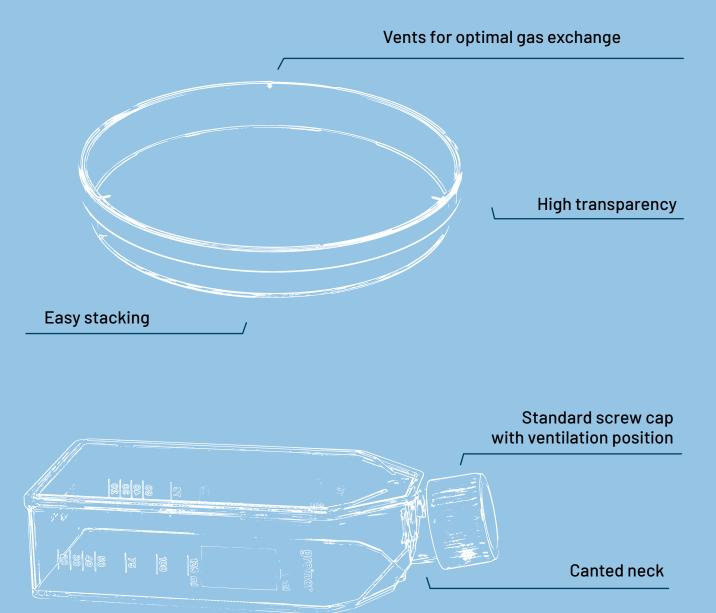
ThinCert® Plate 6 / 12 Well.....60

/	ThinCert® 96 Well HTS Insert For high-
	throughput applications62
	ThinCert® 96 Well HTS Insert (Membrane plates
	and receiver plates)63
	Receiver plates for ThinCert® 96 Well HTS Insert
	63
/	CELLSTAR® Cell Culture Microplates 64
	Cell Culture Microplates 96 Well65
	Cell Culture Microplates 96 Well - µClear®66
	Cell Culture Microplates 96 Well - Half Area66
	Cell Culture Microplates 96 Well - CELLCOAT® .67
	Cell Culture Microplates 96 Well - Advanced TC68
	Suspension Culture Microplates 96 Well68
	Cell Culture Microplates 384 Well69
	Cell Culture Microplates 384 Well - Small Volume
	Cell Culture Microplates 1536 Well70
	Lids
/	CELLSTAR [®] Cell Culture Tubes
	CELLreactor73
	CELLSTAR® Cell Culture Tubes73
1	EASYstrainer Cell Strainers74
	EASYstrainer75

CELLSTAR[®]

Quality and reliability for over 60 years

- / Automated production processes
- / Consistent quality control system
- / High-quality raw material



Graduation and writing area on both sides

OPTIMISED CELL CULTURE SURFACES FOR BETTER RESULTS


Cells cultured on plastic surfaces require interaction with molecules in the microenvironment to stimulate normal functioning and proliferation. Easily culturable cell lines are commonly grown on tissue culture treated surfaces like CELLSTAR® tissue culture or in suspension like CELLSTAR® suspension culture. The CELLSTAR® product line offers solutions for most applications in cell biology including the propagation of cells, the performance of cellbased assays, and imaging procedures.

CELLSTAR® cell culture vessels with a cell-repellent surface reliably prevent cell attachment in suspension cultures of semiadherent and adherent cell lines where standard hydrophobic surfaces generally used for suspension culture are insufficient. All cell culture products are labelled with expiry date and lot number in order to ensure transparency of product processes and retraceability of our products throughout the production process.



LITERATURE:

- Application Note "siRNA-dependent gene silencing on various cell culture surfaces" (F071105)
- Application Note "Improved cultivation / differentiation of embryonic stem cells" (F073117)
- Application Note "Cultivation and differentiation of hADSCs with CELLSTAR[®] and CELLCOAT[®] products" (F073113)



QUALITY CONTROL Based on automated production processes with quality controls, we provide immaculate, high-quality products for all areas of cell culture.

THE BEST SCREW CAP FOR EVERY APPLICATION

The secured click-in ventilation position is reached, once the cap snaps in audibly. In addition, the correct position is indicated by a vertical tip of a triangle and the readable writing VENT. This allows visual verification of the aeration position, even when the flasks are stacked in the incubator. If the cap is turned clockwise to the end stop, the flask is closed gas-tight.

Filter screw caps for cell culture / suspension culture flasks, roller bottles and the CELLreactor have a patented hydrophobic capillary pore membrane. The defined and constant pore size of 0.2 µm is achieved with minimal variation by means of a specially developed, high-technology method. The filter insert provides both optimal protection against contamination and efficient gas exchange. By using PET / PTFE which are responsible for the mechanical strength and hydrophobic properties of the membrane, these advantages are retained even if the inside of the cap is briefly wetted with medium.

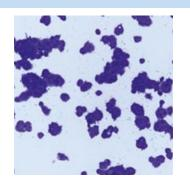




HIGH-QUALITY RAW MATERIAL

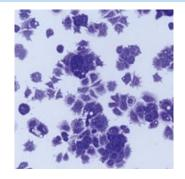
Exclusively high-grade polystyrene and polyethylene terephthalate are used as raw materials for manufacturing our cell culture products.

Polystyrene (PS) is characterised by its high clarity, which greatly simplifies the optical control of cell growth in polystyrene flasks, tubes and roller bottles. Polyethyleneterephthalate (PET) is used for manufacturing roller bottles, media bottles and membranes, due to its beneficial chemical, optical and mechanical properties.



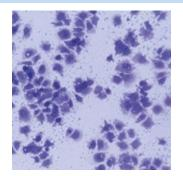
CELLSTAR®

CELLSTAR® TC is the standard surface for cultivation of adherent cells. The special physical surface treatment leads to the incorporation of polar groups such a carboxyl and hydroxyl residues, which functionalised the hydrophobic polystyrene surface resulting in improved and consistent cell attachment.



Advanced TC

The Advanced TC surface is based on polymer modification to result in a highly hydrophilic surface which positively influences cellular features and functions. Advanced TC facilitates consistent and homogenous cell attachment, increasing the overall cell yield and reducing cell loss.



CELLCOAT®

The CELLCOAT® product line comprises cell culture vessels which are coated with biological or synthetic proteins of the extracellular matrix (Collagen Type I, Fibronectin, Laminin) or synthetic proteins (Poly-D-Lysine, Poly-L-Lysine).



with our cell culture flasks in your lab:



CELLSTAR[®] CELL CULTURE FLASKS

Greiner Bio-One offers standard and filter cap cell culture flasks with different surfaces. All Greiner Bio-One cell culture flasks are made of high-grade polystyrene and are free of detectable DNases, RNases, human DNA, endotoxins and are non-cytotoxic.

The specific design facilitates optimal access to the flask when using a cell scraper or pipette. The top stacking rim stabilizes the flask and facilitates easy flask stacking in the incubator.

Both sides of the flask have printed graduation marks to aid liquid fill. Filter or standard screw caps options available with click-in ventilation positioning to guarantee gas exchange.

Greiner Bio-One flasks offer a specific physical surface treatment to ensure adhesion and proliferation of adherent cells. In contrast, the Advanced TC surface options provide optimal conditions for the cultivation of sensitive and fastidious cells as well as for use in restricted growth conditions.

- Standard or filter 1 screw cap
- **Canted neck**
- Sterile and userfriendly packaging
- 1 Growth area for adherent cells: 25, 75 and 175 cm²
- Filling volume for 1 suspension cells: 50, 250, 550, 650 ml



CELLSTAR[®] Standard Cell Culture Flasks

For the maintenance of adherent cells Greiner Bio-One offers a specific physical surface treatment which ensures adhesion and proliferation of these cells.

/ Item No. 690170 with measuring grid

STERILE	FREE OF detectable DNase	FREE OF detectable human DNA	FREE OF detectable RNase	cytotoxic	yrogenic

Raw material: PS, Surface tree	atment: TC,	Sterile: +

ltem no.	Flask design	Growth area	Cap colour	Working volume	Total volume	Cap design	Tri- ple-packed	Sterile	Qty. inner / outer
690160		25 cm ²	red	5 ml - 10 ml	50 ml	screw cap		+	10/200
690170		25 cm ²	red	5 ml - 10 ml	50 ml	screw cap		+	10/200
690160-TRI		25 cm ²	red	5 ml - 10 ml	50 ml	screw cap	yes	+	10 / 130
690175		25 cm ²	red	5 ml - 10 ml	50 ml	filter screw cap		+	10/200
690175-TRI		25 cm ²	red	5 ml - 10 ml	50 ml	filter screw cap	yes	+	10 / 130
658170		75 cm ²	red	15 ml - 38 ml	250 ml	screw cap		+	5/120
658170-TRI		75 cm ²	red	15 ml - 38 ml	250 ml	screw cap	yes	+	5/90
658175		75 cm ²	red	15 ml - 38 ml	250 ml	filter screw cap		+	5/120
658175-TRI		75 cm ²	red	15 ml - 38 ml	250 ml	filter screw cap	yes	+	5/90
660160	flat	175 cm ²	red	20 ml - 45 ml	550 ml	screw cap		+	5/50
660160-TRI	flat	175 cm ²	red	20 ml - 45 ml	550 ml	screw cap	yes	+	5/40
660175	flat	175 cm ²	red	20 ml - 45 ml	550 ml	filter screw cap		+	5/50
660175-TRI	flat	175 cm ²	red	20 ml - 45 ml	550 ml	filter screw cap	yes	+	5/40
661160	high	175 cm ²	red	20 ml - 85 ml	650 ml	screw cap		+	4/40
661175	high	175 cm ²	red	20 ml - 85 ml	650 ml	filter screw cap		+	4/40

/ The item no. of triple-packed products is composed of the standard item no. plus -TRI (e.g. 604160-TRI). In general, all Greiner Bio-One cell culture products can be produced triple-packed. Please contact your Greiner Bio-One sales representative regarding customised triplepacked products.



Cell Culture Flasks - Advanced TC

The Advanced TC surface provides optimal conditions for the cultivation of sensitive and fastidious cells or the usage of restricted growth conditions.

- / Consistent and even cell attachment
- / Homogeneous and optimised cell growth



Raw material: PS, Surface treatment: Advanced TC, Sterile: +

ltem no.	Flask design	Growth area	Cap colour	Working volume	Total volume	Cap design	Sterile	Qty. inner / outer
690975		25 cm ²	o blue	5 ml - 10 ml	50 ml	filter screw cap	+	10/200
658970		75 cm ²	🔵 blue	15 ml - 38 ml	250 ml	screw cap	+	5/120
658975		75 cm ²	🔵 blue	15 ml - 38 ml	250 ml	filter screw cap	+	5/120
660960	flat	175 cm ²	🔵 blue	20 ml - 45 ml	550 ml	screw cap	+	5/50
660975	flat	175 cm ²	🔵 blue	20 ml - 45 ml	550 ml	filter screw cap	+	5/50

/ Forum No. 12: Advanced TC: An innovative surface improving cellular assays (F071104)

/ Application Report "Advanced TC for improving the cultivation / differentiation of embryonic stem cells" (F076036)



Cell Culture Flasks - CELLCOAT®

- / Canted neck for optimal access
- / Graduation on both sides
- / Improved adhesion and cell proliferation
- / Reduced-serum or serum-free cultivation
- / Improved growth of primary cells

Raw material: PS, Surface treatment: CELLCOAT®, Cap design: filter screw cap

ltem no.	Flask design	Growth area	Protein coating	Cap colour	Working volume	Total volume	Qty. inner / outer
690950		25 cm ²	Collagen Type I	● red	5 ml - 10 ml	50 ml	10 / 50
658950		75 cm²	Collagen Type I	● red	15 ml - 38 ml	250 ml	5/50
661950	high	175 cm ²	Collagen Type I	● red	20 ml - 85 ml	650 ml	5/40
690940		25 cm ²	Poly-D-Lysine	• red	5 ml - 10 ml	50 ml	10 / 50
658940		75 cm ²	Poly-D-Lysine	• red	15 ml - 38 ml	250 ml	5/50

ltem no.	Flask design	Growth area	Protein coating	Cap colour	Working volume	Total volume	Qty. inner / outer
661940	high	175 cm ²	Poly-D-Lysine	• red	20 ml - 85 ml	650 ml	5/40
690920		25 cm ²	Fibronectin	red	5 ml - 10 ml	50 ml	10 / 10
658920		75 cm ²	Fibronectin	red	15 ml - 38 ml	250 ml	10 / 10
661920	high	175 cm ²	Fibronectin	red	20 ml - 85 ml	650 ml	5/5
690910		25 cm ²	Laminin	• red	5 ml - 10 ml	50 ml	5/10
658910		75 cm ²	Laminin	• red	15 ml - 38 ml	250 ml	5/10
661910	high	175 cm ²	Laminin	• red	20 ml - 85 ml	650 ml	5/5



Suspension Culture Flasks

- / Hydrophobic surface, ideal for suspension cultures, hybridoma and embryonic stem cells
- Graduation on both sides
- / Sterile and user-friendly packaging
- / Canted neck for optimal access

STERILE detec DNa	table detectable	FREE OF detectable RNase	cytotoxic	yrogenic
----------------------	------------------	---------------------------------------	-----------	----------

Raw material: PS, Surface treatment: suspension, Sterile: +

ltem no.	Flask design	Cap colour	Total volume	Cap design	Triple-packed	Sterile	Qty. inner / outer
690190		⊖white	50 ml	screw cap		+	10 / 200
690190-TRI		⊖white	50 ml	screw cap	yes	+	10 / 130
690195		⊖white	50 ml	filter screw cap		+	10 / 200
690195-TRI		⊖ white	50 ml	filter screw cap	yes	+	10 / 130
658190		⊖white	250 ml	screw cap		+	5/120
658190-TRI		⊖white	250 ml	screw cap	yes	+	5/90
658195		⊖white	250 ml	filter screw cap		+	5 / 120
658195-TRI		⊖white	250 ml	filter screw cap	yes	+	5/90
660190	flat	⊖white	550 ml	screw cap		+	5/50
660190-TRI	flat	⊖white	550 ml	screw cap	yes	+	5/40
661190	high	⊖white	650 ml	screw cap		+	4/40
661195	high	⊖white	650 ml	filter screw cap		+	4/40
661195-TRI	high	⊖white	650 ml	filter screw cap	yes	+	4/28



Cell Culture Flasks Cell-Repellent Surface

A cell-repellent surface reliably prevent cell attachment in suspension cultures of semi-adherent and adherent cell lines where standard hydrophobic surfaces generally used for suspension culture are insufficient.

STERILE FREE OF detectable DNase FREE OF detectable human DNA FREE OF detectable RNase FREE OF detectable RNase FREE OF detectable RNase FREE OF detectable rytotoxic Stranger pyrogenic

Raw material: PS, Surface treatment: cell-repellent, Sterile: +

ltem no.	Flask design	Cap colour	Total volume	Cap design	Sterile	Qty. inner / outer
690980	flat	⊖white	50 ml	screw cap	+	10 / 20
690985	flat	○white	50 ml	filter screw cap	+	10/20
658980	flat	⊖white	250 ml	screw cap	+	5/15
658985	flat	○white	250 ml	filter screw cap	+	5 / 15
660980	flat	⊖white	550 ml	screw cap	+	5/5
660985	flat	○white	550 ml	filter screw cap	+	5/5
661980	high	⊖white	650 ml	screw cap	+	4/4
661985	high	○white	650 ml	filter screw cap	+	4/4



AutoFlask - Cell Culture Flask For Automated Systems

- / Standard microplate footprint
- / Compatible with a wide range of cell culture and liquid handling systems
- / Hydrophobic filter membrane
- / Different surface treatments
- / Customised barcoding on request



Flask design: AutoFlask, Growth area: 83.6 cm², Raw material: PS, Total volume: 110 ml, Sterile: +

ltem no.	Barcode	Surface treatment	Product colour	Colour code	Working volume	Sterile	Qty. inner / outer
779160	yes	ТС	⊖clear	• red	20 ml - 40 ml	+	10 / 100

ltem no.	Barcode	Surface treatment	Product colour	Colour code	Working volume	Sterile	Qty. inner / outer
779190	yes	suspension	⊖clear	⊖white	60 ml - 80 ml	+	10 / 100

/ Further information on the AutoFlask: "Comparative cell growth study using the AutoFlask" (F072094)



Cell Scraper

- / For gentle mechanical removal of adherent cells
- / Optimised blade design for maximum cell harvest
- / Blade length: 1.8 cm
- / Pivot angle 60°
- / Sterile individual packaging


Description: Cell Scraper, Feature: blade length 1.8 cm, Sterile: +

ltem no.	Length	Sterile	Qty. inner / outer
541070	28 cm	+	50 / 100
541080	40 cm	+	100 / 100



Media Bottles

- Made of polyethylene terephthalate (PET) /
- I Available in three sizes
- With graduation I
- 1 Triple-packed for GMP compliant workflow



Flask design: Tetragonal, Raw material: PET, Cap design: screw cap, Sterile: +

ltem no.	Cap colour	Total volume	Sterile	Qty. inner / outer
950700	⊖white	500 ml	+	25/50
951700	○white	100 ml	+	25 / 100
952700	⊖white	1,000 ml	+	24 / 24




Disposal Bags

Disposal bags made of polypropylene for sterilisation in the steam autoclave. For users of hot-air sterilisers, disposal bags made of polyamide are suitable for use up to +160 °C.

ltem no.	Feature	Length Width		Nominal capacity	Suitable for steam autoclaves	Suitable for hot air sterilizers	Material	Qty. inner / outer
643201		500 mm	300 mm	101	yes		PP	500/500
643203	Imprint "Biohazard"	500 mm	300 mm	101	yes		PP	500/500
643401		500 mm	300 mm	101		yes	PA	500/500
644201		780 mm	400 mm	301	yes		PP	500/500
644203	Imprint "Biohazard"	780 mm	400 mm	301	yes		PP	500/500
644401		780 mm	400 mm	301		yes	PA	500/500
646201	Imprint "Biohazard"	780 mm	600 mm	65 I	yes		PP	500/500
646203		780 mm	600 mm	65 I	yes		PP	1/500
646401		780 mm	600 mm	65 I		yes	PA	300/300
649201		1,100 mm	700 mm	1301	yes		PP	350/350
649203	Imprint "Biohazard"	1,100 mm	700 mm	1301	yes		PP	350/350
649401		1,100 mm	700 mm	1301		yes	PA	200/200

Foil thickness: 0.05 mm





For exact dimensions of our cell culture dishes, please refer to the product data sheets on our website.



CELLSTAR® CELL CULTURE DISHES

Our CELLSTAR[®] cell culture dishes are manufactured to meet the highest quality standards at Greiner Bio-One.

This assortment of dishes offers a range of growth sizes from 8.7 to 143 cm². These dimensions are provided in nominal sizes of 35, 60, 100, and 145 mm. For culture dishes associated with growth areas of either 58 or 143 cm², we supply variants with side heights of 20 mm (for special applications). In addition to our standard formats we offer 35 mm cell culture dishes that are equipped with four inner rings. Our standard cell culture dishes have been treated in order to optimise growth and adhesion.

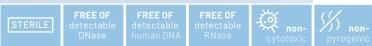
However, we are also capable of providing sterile cell culture trays without any type of coating for suspension culture. Similar to all of our cell culture laboratory products, this range of dishes is packed user-friendly within sterile conditions. This allows technicians to safely handle their samples with a wide variety of cell culture methods without the risk of cell culture contamination.

- / Easy stacking
- Maximal transparency for excellent microscopic analysis
- / Improved cell adhesion through physical surface treatment



Cell Culture Dishes

- Improved cell adhesion through physical surface 1 treatment
- Maximal transparency for excellent microscopic 1 analysis
- Sterile and user-friendly packaging 1
- Easy stacking 1



Surface treatment: TC, Vent nock: yes, Sterile: +

ltem no.	Compart- ments	Height	Ø nominal size	Growth area	Growth area / unit	Working volume	Total volume	Triple- packed	Sterile	Qty. inner / outer
627160		10 mm	35 mm	$8.7\mathrm{cm}^2$		≥3 ml	10 ml		+	10 / 740
627170	4	10 mm	35 mm		$0.93\mathrm{cm}^2$	≥0.08 ml	9 ml		+	10 / 740
628160		15 mm	60 mm	21 cm ²		6 ml - 7 ml	28 ml		+	10/600
628160-TRI		15 mm	60 mm	21 cm ²		6 ml - 7 ml	28 ml	yes	+	10/300
664160		20 mm	100 mm	58 cm ²		16 ml - 17 ml	100 ml		+	15 / 360
664160-TRI		20 mm	100 mm	58 cm ²		16 ml - 17 ml	100 ml	yes	+	15 / 180
639160		20 mm	145 mm	143 cm^2		25 ml - 27 ml	240 ml		+	5/120
639160-TRI		20 mm	145 mm	$143\mathrm{cm}^2$		25 ml - 27 ml	240 ml	yes	+	5/120

/ For exact dimensions of our cell culture dishes, please refer to the product data sheets on our website.



Cell Culture Dishes - Advanced TC

The Advanced TC surface provides optimal conditions for the cultivation of sensitive and fastidious cells or the usage of restricted growth conditions.

- / Consistent and even cell attachment
- Homogeneous and optimised cell growth 1

STERILE FREE OF detectable DNase	FREE OF detectable human DNA	FREE OF detectable RNase	cytotoxic	yrogenic	
--	------------------------------------	--------------------------------	-----------	----------	--

Surface treatment: Advanced TC, Vent nock: yes, Sterile: +

ltem no.	Height	Ø nominal size	Growtharea	Working volume	Total volume	Sterile	Qty. inner / outer
627960	10 mm	35 mm	8.7 cm ²	≤3 ml	10 ml	+	10 / 740
628960	15 mm	60 mm	21 cm ²	6 ml - 7 ml	28 ml	+	10/600

ltem no.	Height	Ø nominal size	Growth area	Working volume	Total volume	Sterile	Qty. inner / outer
664960	20 mm	100 mm	58 cm ²	16 ml - 17 ml	100 ml	+	15 / 360
639960	20 mm	145 mm	143 cm ²	25 ml - 27 ml	240 ml	+	5/120

/ Forum No. 12: Advanced TC: An innovative surface improving cellular assays (F071104)

/ Application Report "Advanced TC for improving the cultivation / differentiation of embryonic stem cells" (F076036)

Cell Culture Dishes - CELLCOAT®

- / Improved adhesion and cell proliferation
- / Reduced-serum or serum-free cultivation
- / Improved growth of primary cells

ltem no.	Height	Ø nominal size	Growth area	Protein coating	Working volume	Total volume	Qty. inner / outer
628950	15 mm	60 mm	21 cm ²	Collagen Type I	6 ml - 7 ml	28 ml	20 / 100
664950	20 mm	100 mm	58 cm ²	Collagen Type I	16 ml - 17 ml	100 ml	10 / 40
628940	15 mm	60 mm	21 cm ²	Poly-D-Lysine	6 ml - 7 ml	28 ml	20/100
664940	20 mm	100 mm	58 cm ²	Poly-D-Lysine	16 ml - 17 ml	100 ml	10 / 40
628930	15 mm	60 mm	21 cm ²	Poly-L-Lysine	6 ml - 7 ml	28 ml	20 / 100
628920	15 mm	60 mm	21 cm ²	Fibronectin	6 ml - 7 ml	28 ml	5/20
664920	20 mm	100 mm	58 cm ²	Fibronectin	16 ml - 17 ml	100 ml	5/10
628910	15 mm	60 mm	21 cm ²	Laminin	6 ml - 7 ml	28 ml	5/20
664910	20 mm	100 mm	58 cm ²	Laminin	16 ml - 17 ml	100 ml	10 / 10

Surface treatment: CELLCOAT®, Vent nock: yes



Cell Culture Dishes Cell-Repellent Surface

Cell culture vessels with cell-repellent surface reliably prevent cell attachment in suspension cultures of semi adherent / adherent cell lines where standard hydrophobic surfaces generally used for suspension culture are insufficient.



Raw material: PS, Surface treatment: cell-repellent, Vent nock: yes, Sterile: +

ltem no.	Height	Ø nominal size	Working volume	Total volume	Sterile	Qty. inner / outer
627979	10 mm	35 mm	≤3 ml	10 ml	+	10/40
628979	15 mm	60 mm	6 ml - 7 ml	28 ml	+	10/20
664970	20 mm	100 mm	16 ml - 17 ml	100 ml	+	1/5



CELLview Dish

The CELLview cell culture dish combines the convenience of a standard size 35 mm disposable plastic cell culture dish with the optical quality of glass, providing superior high-resolution microscopic images of *in-vitro* cultivated cultures.

/ Embedded glass bottom for maximal planarity

ltem no.	Compart- ments	Growth area	Growth area / unit	Surface treatment	Working volume	Total volume	Total volume (well)	Working volume (well)	Sterile	Qty. inner / outer
627861	1	8.7 cm ²		untreated	2.5 ml - 5 ml	10 ml			+	10/40
627860	1	8.7 cm ²		TC	2.5 ml - 5 ml	10 ml			+	10/40
627965	1	8.7 cm ²		Advanced TC	2.5 ml - 5 ml	10 ml			+	10/40
627871	4		1.9 cm ²	untreated			1.5 ml	0.1 ml - 0.5 ml	+	10/40

Ø: 35 mm, Bottom: glass, Vent nock: yes, Sterile: +

ltem no.	Compart- ments	Growth area	Growth area / unit	Surface treatment	Working volume	Total volume	Total volume (well)	Working volume (well)	Sterile	Qty. inner / outer
627870	4		1.9 cm ²	TC			1.5 ml	0.1 ml - 0.5 ml	+	10/40
627975	4		1.9 cm ²	Advanced TC			1.5 ml	0.1 ml - 0.5 ml	+	10/40

/ Application Note "Protein localisation using confocal laser scanning microscopy" (F073101)

/ Application Note "Live cell imaging on Golgi morpholgy using the CELLview dish" (F074048)



OneWell Plate FourWell Plate

- / For the cultivation of a large number of cells the OneWell Plate with ANSI standard dimensions offers the best possible conditions.
- The FourWell Plates allows users to culture cells 1 on slides while remaining in accordance with an HTS-compatible plate. This four-chambered plate is particularly suitable for parallel experiments.



Height: 14.4 mm, Length: 127.8 mm, Width: 85.5 mm, Lid: yes, Vent nock: yes, Sterile: +

ltem no.	Well format	Growth area	Surface treatment	Product colour	Total volume (well)	Sterile	Qty. inner / outer
96077307	4		suspension	⊖clear	18.6 ml	+	8/32
670190	1	95 cm ²	suspension	⊖clear	113.7 ml	+	8/32
670180	1	95 cm²	TC	⊖clear	113.7 ml	+	8/32

/ Sample packs are available on request.

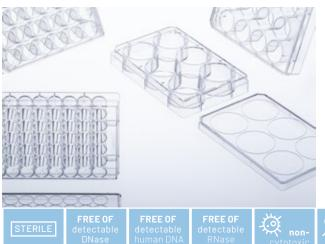


CELLSTAR® CELL CULTURE MULTIWELL PLATES

For both adherent and suspension cell culture, choose Greiner Bio-One's multiwell plates in either 6, 12, 24 or 48 well format.

The special chimney wells in conjunction with low evaporation lids significantly reduce the risk of cross-contamination between the wells. The plates are easily stacked, both with and without lids. Due to their advanced design, the plates still exhibit important features like constant heat and gas exchange even when stacked. Uniform plate dimensions (well depth, diameter and distance between the wells) comply with ANSI standards, enabling easy manual and automated handling. Each plate is sterile, free of detectable DNase, RNase, human DNA, is non-pyrogenic and has a printed lot number for traceability.

- With hydrophilic surface (TC surface treatment) for improved cell adhesion
- With hydrophobic surface for suspension cultures and hybridoma cells
- / High clarity and low autofluorescence
- / Alphanumeric well coding



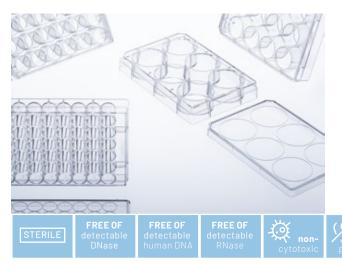
Multiwell Plates 6 / 12 / 24 / 48 Well Format

- / High transparency
- 1 Alphanumeric well coding
- With hydrophilic surface (TC surface treatment) for I improved cell adhesion
- 1 With hydrophobic surface for suspension cultures and hybridoma cells



Bottom: solid, Raw material: PS, Lid: yes, condensation rings, Sterile: +

ltem no.	Well format	Growth area / unit	Surface treatment	Product colour	Total volume (well)	Working volume (well)	Sterile	Qty. inner / outer
657160	6	9.6 cm ²	TC	\bigcirc clear	16 ml	2 ml - 5 ml	+	1/100
665180	12	3.9 cm ²	TC	\bigcirc clear	6.5 ml	2 ml - 4 ml	+	1/100
662160	24	1.9 cm ²	TC	\bigcirc clear	3.3 ml	0,5 ml - 1,5 ml	+	1/100
677180	48	1 cm ²	TC	\bigcirc clear	1.7 ml	0.5 ml - 1 ml	+	1/100
657185	6		suspension	\bigcirc clear	16 ml		+	1/100
665102	12		suspension	\bigcirc clear	6.5 ml		+	1/100
662102	24		suspension	\bigcirc clear	3.3 ml		+	1/100
677102	48		suspension	⊖clear	1.7 ml		+	1/100



Multiwell Plates Advanced TC

The Advanced TC surface provides optimal conditions for the cultivation of sensitive and fastidious cells or the usage of restricted growth conditions.

/ Consistent and even cell attachment

Bottom: solid, Raw material: PS, Surface treatment: Advanced TC, Lid: yes, condensation rings, Sterile: +

ltem no.	Well format	Growth area / unit	Product colour	Total volume (well)	Working volume (well)	Sterile	Qty. inner / outer
657960	6	9.6 cm ²	⊖clear	16 ml	2 ml - 5 ml	+	1/100
665980	12	3.9 cm ²	⊖clear	6.5 ml	2 ml - 4 ml	+	1/100

ltem no.	Well format	Growth area / unit	Product colour	Total volume (well)	Working volume (well)	Sterile	Qty. inner / outer
662960	24	1.9 cm ²	⊖clear	3.3 ml	0,5 ml - 1,5 ml	+	1 / 100
677980	48	1 cm ²	⊖clear	1.7 ml	0.5 ml - 1 ml	+	1/100

/ Forum No. 12: Advanced TC: An innovative surface improving cellular assays (F071104)

/ Application Report "Advanced TC for improving the cultivation / differentiation of embryonic stem cells" (F076036)



Multiwell Plates CELLCOAT®

- / Improved adhesion and cell proliferation
- / Reduced-serum or serum-free cultivation
- / Improved growth of primary cells

Bottom: solid, Raw material: PS, Surface treatment: CELLCOAT®, Lid: yes, condensation rings

ltem no.	Well format	Growth area / unit	Protein coating	Product colour	Total volume (well)	Working volume (well)	Qty. inner / outer
657950	6	9.6 cm ²	Collagen Type I	○clear	16.1 ml	2 ml - 5 ml	5/50
662950	24	1.9 cm ²	Collagen Type I	⊖clear	3.3 ml	0,5 ml - 1 ml	5/50
657940	6	9.6 cm ²	Poly-D-Lysine	⊖clear	16.1 ml	2 ml - 5 ml	5/50
662940	24	1.9 cm ²	Poly-D-Lysine	⊖clear	3.3 ml	0,5 ml - 1 ml	5/50
657930	6	9.6 cm ²	Poly-L-Lysine	⊖clear	16.1 ml	2 ml - 5 ml	5/50
662930	24	1.9 cm ²	Poly-L-Lysine	⊖clear	3.3 ml	0,5 ml - 1 ml	5/50



Multiwell Plates Cell-Repellent Surface

Cell culture vessels with cell-repellent surface reliably prevent cell attachment in suspension cultures of semi adherent / adherent cell lines where standard hydrophobic surfaces generally used for suspension culture are insufficient.

Well profile: F-bottom, Bottom: solid, Raw material: PS, Surface treatment: cell-repellent, Lid: yes, condensation rings, Sterile: +

ltem no.	Well format	Product colour	Total volume (well)	Working volume (well)	Sterile	Qty. inner / outer
657970	6	⊖clear	16.1 ml	2 ml - 5 ml	+	1/5
662970	24	⊖clear	3.3 ml	0,5 ml - 1,5 ml	+	1/5
677970	48	⊖clear	1.7 ml	0.5 ml - 1 ml	+	1/5

/ Forum No. 17: CELLSTAR[®] Cell Culture Vessels with Cell-Repellent Surface (F073777)

/ Application Report "Advantage of CELLSTAR® Cell Culture Vessels with Cell-Repellent Surfaces for 3-D Cell Culture in Hydrogels" (F073792).

i

- / Forum No. 8: ThinCert[®] cell culture products – Overview (F073017)
- Application Note "Immuno cytochemis-try"(F073100)
- / For further information and application notes please refer to our website: www.gbo.com



THINCERT® CELL CULTURE INSERTS FOR 6, 12 AND 24 WELL MULTIWELL PLATES

For advanced cell and tissue culture applications, Greiner Bio-One offers a broad range of membrane supports - ThinCert[®].

Combining 6 different membrane specifications (pore size and density) in geometries to fit 6, 12 and 24 well plates, the ThinCert[®] cell culture inserts are suitable for a wide range of applications including transport, secretion and diffusion studies, migrational experiments, cytotoxicity testing, co-cultures, trans epithelial electric resistance (TEER) measurements, as well as primary cell culture.

ThinCert[®] cell culture inserts are compatible with standard CELLSTAR[®] multiwell plates from Greiner Bio-One, and are pre-packed together with the requisite number of plates. The automated production process includes double optical control of each insert produced, ensuring that any biological contamination is avoided. The sterility of the single blisterpacked inserts and multiwell plates is ensured by irradiation.

- / Stable clear polystyrene housing
- / Sealed PET capillary pore membrane
- / Pre-configured multiwell plates with ThinCert[®] cell culture inserts available on request



ThinCert[®] Cell Culture Inserts 6 Well

- / Hanging geometry
- / Improved cell adhesion through physical surface treatment
- / Simplified pipetting due to self-lift geometry
- / Enhanced pipetting access and gas exchange

Feature: 4 multiwell plates / box, Height: 16.25 mm, Ø internal: 24.85 mm, Ø external: 27.85 mm, Cultural surface: 452.4 mm², Surface treatment: TC, Working volume (ThinCert[®]): 1 ml - 3.6 ml, Working volume (well): 2 ml - 4.15 ml, Sterile: +

ltem no.	Pore density	Øpore	Optical membrane properties	Sterile	Qty. inner / outer
657640	1 x 10 ⁸ / cm ²	0.4 µm	translucent	+	1/24
657641	2 x 10 ⁸ / cm ²	0.4 µm	clear	+	1/24
657610	2 x 10 ⁸ / cm ²	1µm	clear	+	1/24
657630	0,6 x 10 ⁶ / cm ²	3 µm	clear	+	1/24
657631	2 x 10 ⁸ / cm ²	3 µm	translucent	+	1/24
657638	0,15 x 10 ⁶ / cm ²	8 µm	translucent	+	1/24

ThinCert® Cell Culture Inserts for 6, 12 and 24 Well Multiwell Plates




ThinCert[®] Cell Culture Inserts 12 Well

- / Hanging geometry
- Improved cell adhesion through physical surface 1 treatment
- Simplified pipetting due to self-lift geometry Γ
- Enhanced pipetting access and gas exchange 1



Feature: 4 multiwell plates / box, Height: 16.25 mm, Ø internal: 13.85 mm, Ø external: 15.85 mm, Cultural surface: 113.1 mm², Surface treatment: TC, Working volume (ThinCert®): 0.3 ml - 1 ml, Working volume (well): 1 ml - 2 ml, Sterile: +

ltem no.	Pore density	Øpore	Optical membrane properties	Sterile	Qty. inner / outer
665640	1 x 10 ⁸ / cm ²	0.4 µm	translucent	+	1/48
665641	2 x 10 ⁸ / cm ²	0.4 µm	clear	+	1/48
665610	2 x 10 ⁸ / cm ²	1µm	clear	+	1/48
665630	0,6 x 10 ⁶ / cm ²	3 µm	clear	+	1/48
665631	2 x 10 ⁸ / cm ²	3μm	translucent	+	1/48
665638	0,15 x 10 ⁶ / cm ²	8 µm	translucent	+	1/48



ThinCert[®] Cell Culture Inserts 24 Well

- / Hanging geometry
- / Improved cell adhesion through physical surface treatment
- / Simplified pipetting due to self-lift geometry
- / Enhanced pipetting access and gas exchange



ltem no.	Pore density	Øpore	Optical membrane properties	Sterile	Qty. inner / outer
662640	1 x 10 ⁸ / cm ²	0.4 µm	translucent	+	1/48
662641	2 x 10 ⁸ / cm ²	0.4 µm	clear	+	1/48
662610	2 x 10 ⁸ / cm ²	1µm	clear	+	1/48
662630	0,6 x 10 ⁶ / cm ²	3 µm	clear	+	1/48
662631	2 x 10 ⁸ / cm ²	3 µm	translucent	+	1/48
662638	0,15 x 10 ⁶ / cm ²	8 µm	translucent	+	1/48

Surface treatment: TC, Working volume (ThinCert®): 0.1 ml - 0.35 ml, Working volume (well): 0.4 ml - 1.2 ml, Sterile: +



ThinCert[®] Plate 6 / 12 Well

- / Optimised for use with ThinCert® cell culture inserts
- / Deep wells for an increased volume of medium in air-lift culture
- / Notches for fixed insert position
- / Available in 6 and 12 well format

Height: 39.5 mm, Length: 129.5 mm, Width: 86.6 mm, Lid: yes, condensation rings, Sterile: +

ltem no.	Well format	Working volume (well)	Sterile	Qty. inner / outer
657110	6	≤20 ml	+	1/50

Cell Culture

ThinCert® Cell Culture Inserts for 6, 12 and 24 Well Multiwell Plates

ltem no.	Well format	Working volume (well)	Sterile	Qty. inner / outer
665110	12	≤4 ml	+	1/60



(i)

 Application Note "High-throughput in-vitro airway modelling with ThinCert[®] 96 Well HTS Insert" (F073140)

THINCERT[®] 96 WELL HTS INSERT FOR HIGH-THROUGHPUT APPLICATIONS

ThinCert[®] 96 well HTS insert is the latest high-throughput addition to our ThinCert[®] family which opens doors to automation and offers an efficient solution to scale up your membrane-based cell culture application. Take advantage of the assay miniaturisation to maximise both time and cost savings when compared to single-insert solutions.

ThinCert[®] 96 well HTS inserts offer a diverse selection of membrane specifications (pore size and density) within a 96 well format. The automation-friendly inserts are highly versatile and can be utilised for various applications such as transport, secretion, and diffusion studies, migration/invasion experiments, co-cultures, cytotoxicity tests, TEER measurements (Trans Epithelial Electric Resistance) and the generation of tissue models (e.g., endothelia and epithelia). The two-component system comprises a 96 well porous membrane plate manufactured entirely from polycarbonate (PC) and a corresponding polystyrene (PS) receiver plate. The tissue culture treated PC membrane allows for an ideal exchange of nutrients and substances, creating in vivo-like cultivation conditions to facilitate optimal cell growth, monolayer formation, and tissue differentiation.

- 96 well system for high-throughput applications
- / Automation-friendly geometry
- Pore sizes of 0.4 µm, 3 µm and 8 µm covering a range of different applications
- High permeability and transparency for optimal diffusion rates and optical features



ThinCert[®] 96 Well HTS Insert


(Membrane plates and receiver plates)

- / Pore sizes of 0.4 µm, 3 µm and 8 µm covering a range of different applications
- / High permeability and transparency for optimal diffusion rates and optical features
- / Working volume per well (membrane plate): 15 160 μl
- / Working volume per well (receiver plate): 120 300 μl



Well format: 96, Surface treatment: TC, Lid: yes, condensation rings, Sterile: +

ltem no.	Pore density	Øpore	Optical membrane properties	Sterile	Qty. inner / outer
655640	1 x 10 ⁸ / cm ²	0.4 µm	translucent	+	1/5
655641	$2 \times 10^7 / \text{ cm}^2$	0.4 µm	optimised transparency	+	1/5
655630	$2 \times 10^{6} / \text{ cm}^{2}$	3μm	clear	+	1/5
655680	$1 \times 10^{5} / \text{ cm}^{2}$	8 µm	clear	+	1/5



Receiver plates for ThinCert[®] 96 Well HTS Insert

- / Reduced wicking effect
- / High permeability and transparency for optimal diffusion rates and optical features
- / Working volume per well (receiver plate): 120 300 µl



Lid: yes, condensation rings, Sterile: +

ltem no.	Growth area	Surface treatment	Sterile	Qty. inner / outer
655169		untreated	+	8 / 32
655167	53 mm²	TC	+	8 / 32



(i)

- Application Note "Establishing a cell culture assay based on TR-FRET for screening G-Protein-coupled receptors" (F074058)
- Application Note "Selection of cell culture surfaces for the adipogenic differentiation of hMSCs" (F010003)


CELLSTAR® CELL CULTURE MICROPLATES

Cell culture treated microplates are available in the following versions: 96, 384, 1536 well format.

Depending on the application, the well profile is a key feature in a 96 well cell culture microplate. The chimney well cell culture microplate has the same well profile as the standard F-bottom plate. The difference to the standard plate is the chimney-like arrangement of the wells i.e. each well stands on its own. Therefore the risk of contamination from sample material being carried over is minimised. Clear-bottom microplates have pigmented walls and a transparent thin film bottom, the so-called μ Clear[®] bottom. In contrast to our standard microplates with a solid polystyrene bottom, they are ideal for cell culture and microscopic applications using fluorescence or luminescence detection methods.

For many applications, a reduction of the sample volume is an important feature. 96 well half area microplates offer an interesting alternative here. They can be pipetted automatically as well as manually without any problem and allow a reduction of the sample volume up to 50 %.

- / Available with different cell culture surfaces for optimal cell culture conditions
- Footprint compatible with automated systems
- / Alphanumeric well coding



Cell Culture Microplates 96 Well

- / With U-bottom, V-bottom or F-bottom
- Clear / black / white 1
- Chimney well design, raised wells and 1 condensation rings in lids prevent cross-contamination
- 1 Improved cell adhesion through physical surface treatment

STERILE	FREE OF detectable DNase	FREE OF detectable human DNA	FREE OF detectable RNase	cytotoxic	yrogenic
---------	--------------------------------	------------------------------------	--------------------------------	-----------	----------

Well format: 96, Bottom: solid, Raw material: PS, Surface treatment: TC, Sterile: +

ltem no.	Growth area / unit	Well profile	Product colour	Working volume (well)	Lid	Sterile	Qty. inner / outer
650160	35 mm ²	U-bottom	\bigcirc clear	40 µl - 280 µl	no	+	1/100
650180	35 mm ²	U-bottom	\bigcirc clear	40 µl - 280 µl	yes	+	1/100
651160	28 mm ²	V-bottom	\bigcirc clear	40 µl - 200 µl	no	+	1/100
651180	28 mm ²	V-bottom	\bigcirc clear	40 µl - 200 µl	yes	+	1/100
655160	34 mm ²	F-bottom / Chimney Well	\bigcirc clear	25 µl - 340 µl	no	+	1/100
655162	34 mm ²	F-bottom / Chimney Well	\bigcirc clear	25 µl - 340 µl	no	+	5/100
655180	34 mm²	F-bottom / Chimney Well	⊖clear	25 µl - 340 µl	yes, condensa- tion rings	+	1 / 100
655182	34 mm²	F-bottom / Chimney Well	⊖clear	25 µl - 340 µl	yes, condensa- tion rings	+	10 / 160
655073	34 mm ²	F-bottom / Chimney Well	⊖white	25 µl - 340 µl	no	+	10/40
655083	34 mm²	F-bottom / Chimney Well	⊖white	25 µl - 340 µl	yes, condensa- tion rings	+	8/32
655079	34 mm ²	F-bottom / Chimney Well	● black	25 µl - 340 µl	no	+	10/40
655086	34 mm ²	F-bottom / Chimney Well	● black	25 µl - 340 µl	yes, condensa- tion rings	+	8/32

/ For selected products Greiner Bio-One also offers user-friendly bulk packaging.

/ Barcode labelling on request



Cell Culture Microplates 96 Well - µClear®

Clear-bottom microplates have pigmented walls and a transparent thin film bottom, the so-called µClear[®] bottom. In contrast to our standard microplates with a solid polystyrene bottom, they are ideal for cell culture and microscopic applications using fluorescence or luminescence detection methods.

Well format: 96, Growth area / unit: 34 mm², Well profile: F-bottom / Chimney Well, Bottom: μClear®, Raw material: PS, Surface treatment: TC, Working volume (well): 25 μl - 340 μl, Sterile: +

ltem no.	Product colour	Lid	Sterile	Qty. inner / outer
655088	⊖white	no	+	10 / 40
655098	○white	yes, condensation rings	+	8 / 32
655087	● black	no	+	10 / 40
655090	● black	yes, condensation rings	+	8/32



Cell Culture Microplates 96 Well - Half Area

For many applications, a reduction of the sample volume is an important feature. 96 well half area microplates offer an interesting alternative here. They can be pipetted automatically as well as manually without any problem and allow a reduction of the sample volume up to 50 %.

Well format: 96, Growth area / unit: 15 mm², Well profile: F-bottom, Raw material: PS, Surface treatment: TC, Plate design: half area, Working volume (well): 15 µl - 175 µl, Lid: yes, Sterile: +

ltem no.	Bottom	Product colour	Sterile	Qty. inner / outer
675180	solid	⊖clear	+	8 / 32
675083	solid	○white	+	8 / 32
675086	solid	● black	+	8 / 32

ltem no.	Bottom	Product colour	Sterile	Qty. inner / outer
675090	µClear®	● black	+	8 / 32

/ For selected products Greiner Bio-One also offers user-friendly bulk packaging.



Cell Culture Microplates 96 Well - CELLCOAT®

- / Improved adhesion and cell proliferation
- / Reduced-serum or serum-free cultivation
- / Improved growth of primary cells

Well format: 96, Growth area / unit: 34 mm², Well profile: F-bottom / Chimney Well, Raw material: PS, Surface	
treatment: CELLCOAT®, Working volume (well): 25 μl – 340 μl, Lid: yes, condensation rings	

ltem no.	Bottom	Protein coating	Product colour	Qty. inner / outer
655950	solid	Collagen Type I	⊖clear	5/20
655956	µClear®	Collagen Type I	● black	5/20
655940	solid	Poly-D-Lysine	⊖clear	5/20
655944	µClear®	Poly-D-Lysine	○white	5/20
655946	µClear®	Poly-D-Lysine	● black	5/20
655948	µClear®	Poly-D-Lysine	● black	20 / 120
655930	solid	Poly-L-Lysine	⊖clear	5/20
655936	µClear®	Poly-L-Lysine	● black	5/20



Cell Culture Microplates 96 Well - Advanced TC

The Advanced TC surface provides optimal conditions for the cultivation of sensitive and fastidious cells or the usage of restricted growth conditions.

/ Consistent and even cell attachment



Well format: 96, Growth area / unit: 34 mm², Well profile: F-bottom / Chimney Well, Raw material: PS, Surface treatment: Advanced TC, Working volume (well): 25 µl - 340 µl, Lid: yes, condensation rings, Sterile: +

ltem no.	Bottom	Product colour	Sterile	Qty. inner / outer
655980	solid	⊖clear	+	1/100
655983	µClear®	○white	+	8 / 32
655986	µClear®	● black	+	8/32




Suspension Culture Microplates 96 Well

- Hydrophobic surface, ideal for suspension cul-1 tures, hybridoma and embryonic stem cells
- Solid bottom 1

Well format: 96, Bottom: solid, Raw material: PS, Surface treatment: suspension, Sterile: +

ltem no.	Well profile	Product colour	Working volume (well)	Lid	Sterile	Qty. inner / outer
650185	U-bottom	○clear	40 µl - 280 µl	yes	+	60/240
655185	F-bottom / Chimney Well	⊖clear	25 µl - 340 µl	yes, condensa- tion rings	+	60/240



Cell Culture Microplates 384 Well

- / Clear / black / white
- / Solid bottom or $\mu Clear^\circ$ film bottom
- / Barcode labelling on request
- / Alphanumeric well coding


Well format: 384, Growth area / unit: 10 mm², Well profile: F-bottom, Raw material: PS, Working volume (well): 15 μl – 110 μl

ltem no.	Bottom	Surface treatment	Protein coating	Product colour	Total volume (well)	Lid	Sterile	Qty. inner / outer
781165	solid	TC		⊖clear		no	+	10/40
781182	solid	TC		⊖clear		yes	+	8/32
781073	solid	TC		\bigcirc white		no	+	10/40
781080	solid	TC		○white		yes	+	8/32
781079	solid	TC		• black		no	+	10/40
781086	solid	TC		black		yes	+	8/32
781093	µClear®	TC		⊖white		no	+	10/40
781098	µClear®	TC		○white		yes	+	8/32
781092	µClear®	TC		● black		no	+	10/40
781091	µClear®	TC		• black		yes	+	8/32
781090	µClear®	TC		● black		yes	+	20 / 120
781950	solid	CELLCOAT®	Collagen Type I	⊖clear	131 µI	yes		5/20
781956	µClear®	CELLCOAT®	Collagen Type I	● black	131 µI	yes		5/20
781940	solid	CELLCOAT®	Poly-D-Lysine	⊖clear	131 µI	yes		5/20
781944	µClear®	CELLCOAT®	Poly-D-Lysine	\bigcirc white	131 µI	yes		5/20
781946	µClear®	CELLCOAT®	Poly-D-Lysine	● black	131 µI	yes		5/20
781948	µClear®	CELLCOAT®	Poly-D-Lysine	● black	131 µI	yes		20 / 120
781930	solid	CELLCOAT®	Poly-L-Lysine	⊖clear	131 µI	yes		5/20
781936	µClear®	CELLCOAT®	Poly-L-Lysine	● black	131 µI	yes		5/20
781983	µClear®	Advanced TC		○white	131 µI	yes	+	8/32
781986	µClear®	Advanced TC		● black	131 µI	yes	+	8/32



Well format: 384, Growth area / unit: 2.7 mm², Well profile: F-bottom, Bottom: solid, Raw material: PS, Plate geometry: HiBase, Plate design: Small Volume, Working volume (well): 4 µl - 25 µl, Lid: yes

ltem no.	Surface treatment	Protein coating	Product colour	Sterile	Qty. inner / outer
784080	TC		⊖white	+	8 / 32
784086	TC		● black	+	8/32
784946	CELLCOAT®	Poly-D-Lysine	● black		5/30



Cell Culture Microplates 1536 Well

- / Clear / black / white
- / Solid bottom or $\mu Clear^\circ$ film bottom
- / Barcode labelling on request

Well format: 1536, Growth area / unit: 2.3 mm², Well profile: F-bottom, Raw material: PS, Plate geometry: HiBase, Working volume (well): 3 µl - 10 µl

ltem no.	Bottom	Surface treatment	Protein coating	Product colour	Lid	Sterile	Qty. inner / outer
782180	solid	TC		⊖clear	yes	+	1/32
782073	solid	TC		○white	no	+	15 / 60
782080	solid	TC		⊖white	yes	+	10 / 40
782078	solid	TC		black	no	+	15 / 60
782086	solid	TC		● black	yes	+	10 / 40
782093	µClear®	TC		○white	no	+	15/60
782092	µClear®	TC		● black	no	+	15/60
782946	µClear®	CELLCOAT®	Poly-D-Lysine	● black	yes		5/20



Lids

All sterile lids are non-cytotoxic.

ltem no.	Height	Product colour	Condensation rings	Lid type	Sterile	Qty. inner / outer
656101	9 mm	⊖clear	no	high		1 / 100
656161	9 mm	⊖clear	no	high	+	1/100
656170	9 mm	⊖clear	yes	high		1/100
656171	9 mm	⊖clear	yes	high	+	1/100
656190	6 mm	⊖clear	no	flat		20/200
656191	6 mm	⊖clear	no	flat	+	20/200
691101	4.8 mm	⊖clear	no	ultra low		25/100
691161	4.8 mm	⊖clear	no	ultra low	+	25/100



- Application Note: Cultivation of Suspension and Hybridoma Cells in CELLSTAR[®] CELLreactor Tubes (F073918)
- / Application Note: Superior protein yields in suspension CHO cells using FectoPRO[™]-mediated transient transfection in CELLSTAR[®] CELLreactor (F073926)

CELLSTAR[®] CELL CULTURE TUBES

CELLSTAR® CELLreactor tube can be used as small bioreactor for suspension and spheroid cell culture, facilitating miniaturisation of large-scale setups and maximising the number of parallel experiments. Each CELLreactor tube cap features several holes and a membrane with a pore size of 0.2 µm to guarantee maximal sterility while providing excellent gas exchange. In case the aeration has to be reduced, individual openings can be sealed.

Agitation of internal liquids is achieved with standard shaking lab equipment minimising foam formation and shearing forces induced by integrated mixing devices. Compared to cell culture and spinner flask as well as other cultivation disposables, no transfer for cell harvest is reguired. Based on the conical design, the tubes fit in standard 15 ml / 50 ml centrifuge rotors and cells can be spun down in the same tube. In addition to cell culture applications, the CELLSTAR® CELLreactor tube can also be applied for the expansion of aerobic bacteria, yeast or other microorganisms in shaken cultures as well as storage of components and liguids requiring gas exchange.

- / Bioreactor for suspension and spheroid cells
- Expansion of aerobic bacteria, yeast and microorganisms
- / Storage of components and liquids requiring gas exchange



CELLreactor

15 ml and 50 ml polypropylene tube with filter screw cap

- / For cultivation of suspension cells and expansion of aerobic microorganisms
- Facilitates a high number of parallel experiments
- Maximal sterility and excellent gas exchange
- Conical tube design and in-tube harvest



Graduation: yes, Writing field: yes, Raw material: PP, Bottom shape: conical, Cap design: filter screw cap, Sterile: +

ltem no.	Height	ø	Cap colour	Working volume	Nominal volume	Sterile	Qty. inner / outer
188241	120 mm	17 mm	● blue	1 ml - 5 ml	15 ml	+	20/500
227245	115 mm	30 mm	● blue	1 ml - 35 ml	50 ml	+	20/500

/ Application Note: Cultivation of Suspension and Hybridoma Cells in CELLSTAR® CELLreactor Tubes (F073918)

/ Application Note: Superior protein yields in suspension CHO cells using FectoPROTM-mediated transient transfection in CELLSTAR® CELLreactor(F073926)



CELLSTAR® Cell Culture Tubes

- Manufactured from crystal clear polystyrene 1
- Improved cell adhesion through physical surface 1 treatment
- 1 Available with screw cap, bayonet cap or two-position cap

STERILE	FREE OF detectable DNase	FREE OF detectable human DNA	FREE OF detectable RNase	cytotoxic	yrogenic

ltem no.	Height	Ø	Support skirt	Cap colour	Working volume	Nominal volume	Cap design	Sterile	Qty. inner / outer
120160	75 mm	12.4 mm	no		≤4 ml	4.5 ml		+	1/1.000
120190	75 mm	12.4 mm	no		≤4 ml	4.5 ml		+	25/2.000
163160	100 mm	17 mm	no	● red	≤12 ml	12 ml	screw cap	+	5/1.000
164160	100 mm	16.8 mm	yes	red	≤12 ml	12 ml	bayonet cap	+	5/1.000
191160	95 mm	18 mm	no		≤12.5 ml	14 ml		+	1/750

Raw material: PS, Surface treatment: TC, Sterile: +

1



EASYSTRAINER CELL STRAINERS

With EASYstrainer cell strainers, Greiner Bio-One offers an innovative and user-friendly solution for the filtration of cell suspensions.

EASYstrainer can be used, for example, after enzymatic tissue digestion for primary cell isolation or for cell preparation prior to flow cytometry. The large cell strainers fit on all conical 50 ml tubes and are available with mesh sizes of 40, 70 and 100 µm. EASYstrainer Small fits 15 ml tubes as well as smaller tubes and reaction vessels. It is available with mesh sizes of 20, 40, 70 and 100 µm. ThestackabilityofEASYstrainers with different mesh sizes allows for the separation of cells with different sizes in one step. In addition, the upper part of EASYstrainer Small can be inverted. This allows retained cells to be rinsed out for further use. EASYstrainer makes working aseptically much easier: It can be held via a surrounding rim or a handle in order to avoid accidental contact with the sterile filter material. Additional safety is provided by the transparent blister packaging from which the strainers can be conveniently and aseptically removed.

- / Flexible fit, suitable for tubes from 1.5 ml to 50 ml
- / Available Mesh Sizes: 20, 40, 70 und 100 µm
- / No liquid overspill



Sterile: +

ltem no.	Description	Mesh size	Product colour	Sterile	Qty. inner / outer
542040	EASYstrainer for 50 ml tubes	40 µm	● green	+	1/50
542070	EASYstrainer for 50 ml tubes	70 µm	● blue	+	1/50
542000	EASYstrainer for 50 ml tubes	100 µm	⊖ yellow	+	1/50
542120	EASYstrainer Small for tubes: 1.5 / 5 / 15 ml and 12x75 mm	20 µm	● red	+	1/50
542140	EASYstrainer Small for tubes: 1.5 / 5 / 15 ml and 12x75 mm	40 µm	● green	+	1/50
542170	EASYstrainer Small for tubes: 1.5 / 5 / 15 ml and 12x75 mm	70 µm	● blue	+	1/50
542100	EASYstrainer Small for tubes: 1.5 / 5 / 15 ml and 12x75 mm	100 µm	● yellow	+	1/50



The cultivation of cells as mass cultures has become increasingly important over the past few decades. Mass cell cultures are mainly used for the production of vaccines or recombinant proteins for therapeutic approaches.

MASS CELL CULTURE

/	CELLMASTER Cell Culture Roller Bottles
	Roller Bottles Polystyrene79
	Roller Bottles Polyethylene
	Terephthalate(PET)80
/	CELLdisc Cell Culture Device81
	CELLdisc 1 / 4 / 8 / 12 / 16 / 24 / 40 Layers82
	CELLdisc External Filter83
	CELLdisc Closed Filling Caps84
	CELLhandle85
	CELLstage Filling Accessory85
	CELLevator86
	CELLring86





 For further information, please refer to our website: www.gbo.com



CELLMASTER CELL CULTURE ROLLER BOTTLES

Roller bottles made of polystyrene or PET range in size from 850 cm² to 4250 cm² growth area and are available either with standard or filter screw caps. The standard screw cap enables a tight closing and contamination-free cultivation. The filter screw cap contains a membrane with a pore size of 0.2 µm guarantees optimal protection against contamination. It provides a high gas exchange rate which enables a mass cultivation of cells using e.g. bicarbonate buffer and CO_2 .

The product range includes a short and a long form, labelled as X and XL, accordingly. Both sizes are available with a smooth or radially ribbed surface. The ribbed design increases the growth area of the roller bottle without changing space requirements. All roller bottles are sterilised by irradiation according to validated procedures (ISO 11137). Endotoxin testing is conducted in accordance with USP 85 with a tolerance level of 0.03 EU/ml.

- / PS or PET roller bottles
- / Different sizes with or without radially ribbed surface
- / Graduations from 200 to 2000 ml
- / Seamless production technique rules out leaking seams



Roller Bottles Polystyrene

/ For adherent cell culture

- Manufactured from crystal clear polystyrene 1
- I Certified USP Class VI end product testing
- 1 Lot number and expiry date on each bottle
- Filter screw cap with 0.2 µm pore size 1

STERILE	FREE OF detectable DNase	FREE OF detectable human DNA	FREE OF detectable RNase	cytotoxic	yrogenic
---------	---------------------------------------	------------------------------------	---------------------------------------	-----------	----------

Ø: 122 mm, Graduation: yes, Raw material: PS, Surface treatment: TC, Sterile: +

ltem no.	Flask design	Height	Growtharea	Cap colour	Surface	Total volume	Cap design	Sterile	Qty. inner / outer
680660	1 X	271 mm	850 cm ²	🔵 blue	smooth	2,520 ml	screw cap	+	2/24
680665	1 X	271 mm	850 cm ²	● blue	smooth	2,520 ml	screw cap	+	24 / 24
680648	1 X	271 mm	850 cm ²	● blue	smooth	2,520 ml	screw cap	+	24 / 48
680658	1 X	271 mm	850 cm ²	● blue	smooth	2,520 ml	filter screw cap	+	2/24
680668	1 X	271 mm	850 cm ²	🔵 blue	smooth	2,520 ml	filter screw cap	+	24 / 24
680645	1 X	271 mm	850 cm ²	● blue	smooth	2,520 ml	filter screw cap	+	24/48
681670	2.5 X	271 mm	2,125 cm ²	🔵 blue	ribbed	2,300 ml	screw cap	+	2/24
681675	2.5 X	271 mm	2,125 cm ²	● blue	ribbed	2,300 ml	screw cap	+	24 / 24
681672	2.5 X	271 mm	2,125 cm ²	🔵 blue	ribbed	2,300 ml	filter screw cap	+	2/24
682660	1 XL	500 mm	1,700 cm ²	● blue	smooth	4,970 ml	screw cap	+	1/12
682612	1 XL	500 mm	1,700 cm ²	🔵 blue	smooth	4,970 ml	screw cap	+	12 / 12
682624	1 XL	500 mm	1,700 cm ²	● blue	smooth	4,970 ml	screw cap	+	12 / 24
682615	1 XL	500 mm	1,700 cm ²	🔵 blue	smooth	4,970 ml	filter screw cap	+	12 / 12
682625	1 XL	500 mm	1,700 cm ²	🔵 blue	smooth	4,970 ml	filter screw cap	+	12 / 24
682670	5 XL	500 mm	4,250 cm ²	🔵 blue	ribbed	4,640 ml	screw cap	+	1/12
682672	5 XL	500 mm	4,250 cm ²	🔵 blue	ribbed	4,640 ml	screw cap	+	12 / 24
682678	5 XL	500 mm	4,250 cm ²	🔵 blue	ribbed	4,640 ml	filter screw cap	+	1/12



Roller Bottles

Polyethylene Terephthalate (PET)

- / For adherent cell culture
- / Certified USP Class VI end product testing
- / With standard screw cap

Flask design: 1 X, Height: 271 mm, Ø: 116 mm, Growth area: 850 cm², Graduation: yes, Raw material: PET, Surface: smooth, Total volume: 2,300 ml, Cap design: screw cap, Sterile: +

ltem no.	Cap colour	Sterile	Qty. inner / outer
680190	● blue	+	1 / 18
680195	● blue	+	30/30



CELLDISC CELL CULTURE DEVICE

CELLdisc is a multilayer cell culture device covering a range of 250 cm² to 10,000 cm² growth area. The innovative ergonomic design provides a versatile system from research scale to industrial batches with a 40 % higher surface/volume ratio then conventional multilayer systems.

A centrally located ventilation channel assures uniform distribution of gas throughout the device whereas the wide opening port simplifies manual filling. The compact and robust cylindrical device is ideally suited for automation and upscaling of cell cultures. For the connection of the individual layers a proprietary, particle, and adhesive free assembly technique is used and the complete end product is USP Class VI certified.

To guarantee an ideal cell culture environment CELLdisc is provided with two surface treatments: Beside the **TC surface** for standard cells and applications CELLdisc is also available with the **Advanced TC surface**, improving cultivation of sensitive cells, even under restricted growth conditions and increasing cellular adhesion, proliferation and transfection rates.

- / Mass Cell Culture
- / Antibody, virus and vaccine production
- Production of recombinant or therapeutic proteins



CELLdisc

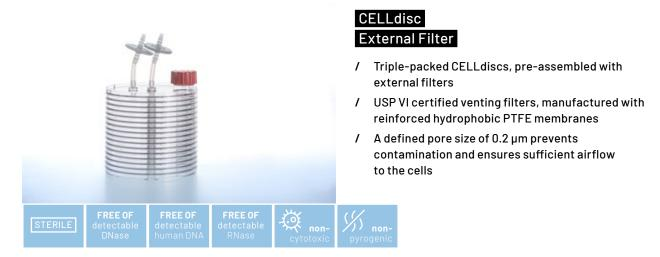
1 / 4 / 8 / 12 / 16 / 24 / 40 Layers

- / 40 % higher surface/volume ratio than comparable systems
- Easy operation and minimal space occupation /
- Media exchange without contact to cell layers 1

STERILE FREE OF detectable DNase Human (ole detectable	cytotoxic	yrogenic
--	----------------	-----------	----------

Ø: 200 mm, Raw material: PS, Cap design: screw cap, Sterile: +

ltem no.	Layers	Height	Growth area	Surface treatment	Cap colour	Working volume	Sterile	Qty. inner / outer
678101	1	61 mm	250 cm ²	TC	● red	15 ml - 50 ml	+	1/8
678104	4	93 mm	1,000 cm²	TC	• red	60 ml - 200 ml	+	1/4
678108	8	135 mm	2,000 cm ²	TC	red	120 ml - 400 ml	+	1/3
678112	12	177 mm	3,000 cm ²	TC	red	180 ml - 600 ml	+	1/2
678116	16	220 mm	4,000 cm ²	TC	● red	240 ml - 800 ml	+	1/2
678124	24	304 mm	6,000 cm ²	TC	red	360 ml - 1,200 ml	+	1/2
678140	40	474 mm	10,000 cm ²	TC	red	600 ml - 2,000 ml	+	1/1
678904	4	93 mm	1,000 cm ²	Advanced TC	● blue	60 ml - 200 ml	+	1/4
678908	8	135 mm	2,000 cm ²	Advanced TC	● blue	120 ml - 400 ml	+	1/3
678912	12	177 mm	3,000 cm ²	Advanced TC	● blue	180 ml - 600 ml	+	1/2
678916	16	220 mm	4,000 cm ²	Advanced TC	● blue	240 ml - 800 ml	+	1/2
678924	24	304 mm	6,000 cm ²	Advanced TC	● blue	360 ml - 1,200 ml	+	1/2
678940	40	474 mm	10,000 cm ²	Advanced TC	● blue	600 ml - 2,000 ml	+	1/1



Feature: External Filter, Ø: 200 mm, Raw material: PS, Surface treatment: TC, Cap design: screw cap, Sterile: +

ltem no.	Layers	Height	Growth area	Cap colour	Working volume	Sterile	Qty. inner / outer
678101-EXF	1	61 mm	250 cm ²	● red	15 ml - 50 ml	+	1/4
678104- EXF	4	93 mm	1,000 cm ²	● red	60 ml - 200 ml	+	1/3
678108- EXF	8	135 mm	2,000 cm ²	● red	120 ml - 400 ml	+	1/2
678112-EXF	12	177 mm	3,000 cm ²	• red	180 ml - 600 ml	+	1/2
678116-EXF	16	220 mm	4,000 cm ²	• red	240 ml - 800 ml	+	1/2
678124-EXF	24	304 mm	6,000 cm ²	• red	360 ml - 1,200 ml	+	1/2
678140- EXF	40	474 mm	10,000 cm²	● red	600 ml - 2,000 ml	+	1/1



CELLdisc Closed Filling Caps

- / Triple-packed CELLdiscs, pre-assembled with external filters and closed filling cap
- Choice of single tubing (CF1) or double tubing (CF2) depending on desired emptying process
- / Tubing with MPC type connector for quick and safe connection /disconnection

Ø: 200 mm, Rav	v material: PS,	Surface treatmen	t: TC, Ca <mark>j</mark>	o design: screw	cap, Sterile: +

ltem no.	Feature	Layers	Height	Growth area	Cap colour	Working volume	Sterile	Qty. inner / outer
678101-CF1	hose connector without Dip-In	1	61 mm	250 cm ²	●red	15 ml - 50 ml	+	1/4
678104-CF1	hose connector without Dip-In	4	93 mm	1,000 cm²	● red	60 ml - 200 ml	+	1/3
678104-CF2	hose connector with Dip-In	4	93 mm	1,000 cm²	●red	60 ml - 200 ml	+	1/3
678108-CF1	hose connector without Dip-In	8	135 mm	2,000 cm²	● red	120 ml - 400 ml	+	1/2
678108-CF2	hose connector with Dip-In	8	135 mm	2,000 cm ²	●red	120 ml - 400 ml	+	1/2
678112-CF1	hose connector without Dip-In	12	177 mm	3,000 cm²	● red	180 ml - 600 ml	+	1/2
678112-CF2	hose connector with Dip-In	12	177 mm	3,000 cm²	● red	180 ml - 600 ml	+	1/2
678116-CF1	hose connector without Dip-In	16	220 mm	4,000 cm²	● red	240 ml - 800 ml	+	1/2
678116-CF2	hose connector with Dip-In	16	220 mm	4,000 cm²	● red	240 ml - 800 ml	+	1/2
678124-CF1	hose connector without Dip-In	24	304 mm	6,000 cm²	● red	360 ml - 1,200 ml	+	1/2
678124-CF2	hose connector with Dip-In	24	304 mm	6,000 cm²	●red	360 ml - 1,200 ml	+	1/2
678140-CF1	hose connector without Dip-In	40	474 mm	10,000 cm²	● red	600 ml - 2,000 ml	+	1/1
678140-CF2	hose connector with Dip-In	40	474 mm	10,000 cm²	● red	600 ml - 2,000 ml	+	1/1



CELLhandle

- / Gripping device for easy lifting and emptying of large-sized CELLdisc
- / Enables single-hand usage

ltem no.	Qty. inner / outer
878074	1/1



CELLstage Filling Accessory

- / Available for CELLdisc 4-24 layers and CELLdisc 40 layers
- / Creates the optimum angle and position for CELLdisc filling
- / Stainless steel allows multiple sterilization methods
- / Suitable for left- and right handed users

ltem no.	Description	Qty. inner / outer
878072	for CD4 - CD24	1/1
878073	for CD40	1/1



CELLevator

Easy and secured CELLdisc stacking

- / Maximum loading capacity 8 kg
- / Space saving storage
- / Autoclavable (120 °C, 2 bar)

ltem no.	Qty. inner / outer
878071	1/9



CELLring

Levelling ring

/ Ensures exact planar positioning of CELLdisc

ltem no.	Qty. inner / outer
878075	1/3



In 3D cell culture, cells form in a spatial orientation – similar to the body. This enables, for example, the replacement of animal experiments and – usually as high-throughput screening – research on drugs, stem cells and tumor development.

3D CELL CULTURE

/	CELLSTAR [®] Cell Culture Vessels Cell-
	Repellent Surface90
	Cell Culture Dishes Cell-Repellent Surface 91
	Cell Culture Flasks Cell-Repellent Surface 91
	Multiwell Plates / Microplates Cell-Repellent
	Surface92
	SCREENSTAR Microplates Cell-Repellent
	Surface93
1	Magnetic 3D Cell Culture94
	Spheroid Bioprinting 96 Well95
	Spheroid Bioprinting 384 Well95
	Magnetic Levitation 6 / 24 Well96
	Screening 96 / 384 Well97
	MagPen Single / 24 Well / 96 Well97
	Consumables / Accessories Magnetic 3D Cell
	Culture98
/	ThinCert [®] Cell Culture Inserts for 6, 12 and
	24 Well Multiwell Plates 99
	ThinCert® Cell Culture Inserts 6 Well 100
	ThinCert® Cell Culture Inserts 12 Well101
	ThinCert® Cell Culture Inserts 24 Well 102
	ThinCert® Plate 6 / 12 Well102



(i)


- / Forum No. 17: CELLSTAR® Cell Culture Vessels with Cell-Repellent Surface (F073777)
- / Application Report "Advantage of CELLSTAR® Cell Culture Vessels with Cell-Repellent Surface for 3-D Cell Culture in Hydrogels" (F073792)

CELLSTAR[®] CELL CULTURE VESSELS CELL-REPELLENT SURFACE

Cell culture is an essential tool in drug discovery, tissue engineering, toxicology testing, stem cell research, as well as in basic research.

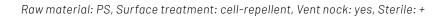
Beside conventional two-dimensional (2D) monolayer cell culture, 3D cell culture models are becoming a routine tool which enables the expression of extracellular matrix (ECM) components as well as the formation of cell-cell and cell-matrix interactions. These characteristics are important for replicating *in-vivo* cell differentiation, proliferation, and function *in vitro*. Greiner Bio-One developed CELLSTAR[®] cell culture vessels with cell-repellent surface specifically for culturing in 3D. The cell-repellent surface effectively prevents cell adherence and therefore can promote the spontaneous formation of three-dimensional spheroids. Cell culture vessels with cell-repellent surface are also ideal platforms for long-term cultivation in hydrogels.

- / Spheroid and o rganoid culture
- / Aggregation of stem cells
- / Suspension culture of semi-adherent/ adherent cell lines
- / 3D culture in hydrogels



Cell Culture Dishes Cell-Repellent Surface

Cell culture vessels with cell-repellent surface reliably prevent cell attachment in suspension cultures of semi adherent / adherent cell lines where standard hydrophobic surfaces generally used for suspension culture are insufficient.



ltem no.	Height	Ø nominal size	Working volume	Working volume Total volume		Qty. inner / outer
627979	10 mm	35 mm	≤3 ml	10 ml	+	10/40
628979	15 mm	60 mm	6 ml - 7 ml	28 ml	+	10 / 20
664970	20 mm	100 mm	16 ml - 17 ml	100 ml	+	1/5



Cell Culture Flasks Cell-Repellent Surface

A cell-repellent surface reliably prevent cell attachment in suspension cultures of semiadherent and adherent cell lines where standard hydrophobic surfaces generally used for suspension culture are insufficient.

DNase human DNA RNase cytotoxic pyrogenic

Raw material: PS, Surface treatment: cell-repellent, Sterile: +

ltem no.	Flask design	Cap colour	Total volume Cap design		Sterile	Qty. inner / outer
690980	flat	Owhite	50 ml	screw cap	+	10 / 20
690985	flat	○ white	50 ml	filter screw cap	+	10 / 20
658980	flat	⊖white	250 ml	screw cap	+	5/15
658985	flat	○white	250 ml	filter screw cap	+	5/15
660980	flat	⊖white	550 ml	screw cap	+	5/5
660985	flat	⊖white	550 ml	filter screw cap	+	5/5

3D Cell Culture

CELLSTAR® Cell Culture Vessels Cell-Repellent Surface

ltem no.	Flask design	Cap colour	Total volume	Cap design	Sterile	Qty. inner / outer	
661980	high	⊖white	650 ml	screw cap	+	4 / 4	
661985	high	⊖white	650 ml	filter screw cap	+	4 / 4	



Multiwell Plates / Microplates **Cell-Repellent Surface**

- / 6 / 12 / 24 / 48 well multiwell plates available
- / 96 / 384 well plates with various well geometries and optional µClear® film bottom

STERILE FREE OF detectable DNase	FREE OF detectable human DNA	FREE OF detectable RNase	cytotoxic	yrogenic
--	------------------------------------	---------------------------------------	-----------	----------

Raw material: PS, Surface treatment: cell-repellent, Sterile: +

ltem no.	Well format	Well profile	Bottom	Product colour	Total volume (well)	Working volume (well)	Lid	Sterile	Qty. inner / outer
657970	6	F-bottom	solid	⊖clear	16.1 ml	2 ml - 5 ml	yes, conden- sation rings	+	1/5
665970	12	F-bottom	solid	⊖clear	6.5 ml	2 ml - 4 ml	yes, conden- sation rings	+	1/5
662970	24	F-bottom	solid	⊖clear	3.3 ml	0,5 ml - 1,5 ml	yes, conden- sation rings	+	1/5
677970	48	F-bottom	solid	⊖clear	1.7 ml	0.5 ml - 1 ml	yes, conden- sation rings	+	1/5
650970	96	U-bottom	solid	⊖clear	323 µl	40 µl - 280 µl	yes, conden- sation rings	+	1/6
650979	96	U-bottom	solid	⊖clear	323 µl	40 µl - 280 µl	yes, conden- sation rings	+	8/32
651970	96	V-bottom	solid	⊖clear	234 µl	40 µl - 200 µl	yes, conden- sation rings	+	1/6
655970	96	F-bottom / Chimney Well	solid	⊖clear	392 µl	25 µl - 340 µl	yes, conden- sation rings	+	1/6
655976	96	F-bottom / Chimney Well	µClear®	● black	392 µl	25 µl - 340 µl	yes, conden- sation rings	+	8 / 32
655976-SIN	96	F-bottom / Chimney Well	µClear®	● black	392 µl	25 µl - 340 µl	yes, conden- sation rings	+	1/32
781970	384	F-bottom	solid	\bigcirc clear	131 µl	15 µl - 110 µl	yes	+	1/60
781974	384	F-bottom	µClear®	○white	131 µl	15 µl - 110 µl	yes	+	8/32
781976	384	F-bottom	µClear®	● black	131 µl	15 µl - 110 µl	yes	+	8/32

3D Cell Culture CELLSTAR® Cell Culture Vessels Cell-Repellent Surface

ltem no.	Well format	Wellprofile	Bottom	Product colour	Total volume (well)	Working volume (well)	Lid	Sterile	Qty. inner / outer
781976-SIN	384	F-bottom	µClear®	black	131 µl	15 µl - 110 µl	yes	+	1/32
787979	384	U-bottom	solid	\bigcirc clear	122 µl	10 µl - 90 µl	yes	+	8/32



SCREENSTAR Microplates Cell-Repellent Surface

- / For sophisticated microscopic applications and high content screening
- / Highly transparent cycloolefin film bottom
- / Adherent TC surface treatment

STERILE	FREE OF detectable DNase	FREE OF detectable human DNA	FREE OF detectable RNase	cytotoxic	yrogenic
---------	--------------------------------	------------------------------------	--------------------------------	-----------	----------

Well format: 1536, Well profile: F-bottom, Bottom: Cycloolefin film, Raw material: COP, Surface treatment: cellrepellent, Lid: yes, Sterile: +

ltem no.	Product colour	Plate geometry	Sterile	Qty. inner / outer
789979	● black	LoBase	+	17 / 68
782974	○white	HiBase	+	10 / 40





- / Brochure "3D Cell Culture" (F071076)
- For further information please refer to our new 3D cell culture blog series 3D Made Easy:




MAGNETIC 3D CELL CULTURE

The core technology of Greiner Bio-One's magnetic 3D cell culture is the magnetisation of cells with NanoShuttle-PL. The cells can be aggregated with magnetic forces, either by levitation or Bioprinting, to form structurally and biologically representative 3D models in vitro. NanoShuttle-PL consists of gold, iron oxide, and Poly-L-Lysine. These nanoparticles (Ø < 50 nm) magnetise cells by electrostatically attaching to cell membranes during an overnight static incubation. Magnetised cells will ap-

pear peppered with dark nanoparticles after incubation. NanoShuttle-PL is biocompatible, having no effect on metabolism, proliferation and inflammatory stress. Additionally, it does not interfere with experimental techniques, such as fluorescence or Western blotting. With magnetised spheroids, solution addition and removal are made easy by using magnetic force to hold them in a stationary position during aspiration, thereby limiting spheroid loss.

- / 3D in a 2D workflow
- / Easy handling
- / Fast 3D tissue assembly
- / No sample loss
- / Scalable
- / Ready for automation



Spheroid Bioprinting 96 Well

Magnetized cells are brought together to form spheroids at the well bottom using weak magnetic forces.

ltem no.	Description	Content kit	Qty. inner / outer
655840	96 Well Bioprinting Kit, clear	NanoShuttle-PL (3 vials), Spheroid Drive, Holding Drive, 96 well cell culture microplates (clear) with cell-repellent surface (2 x 655970)	1/1
655841	96 Well Bioprinting Kit, black, µClear®	NanoShuttle-PL (3 vials), Spheroid Drive, Holding Drive, 96 well cell culture microplates (black, µclear®) with cell-repellent surface (2 x 655976-SIN)	1/1
655850	96 Well Ring Drive	96 Well Ring Drive for the formation of 3D ring structures	1/1
655830	96 Well Spheroid and Holding Drive	Spheroid Drive, Holding Drive	-/1



Spheroid Bioprinting 384 Well

Magnetized cells are brought together to form spheroids at the well bottom using weak magnetic forces.

ltem no.	Description	Content kit	Qty. inner / outer
781840	384 Well Bioprinting Kit, clear	NanoShuttle-PL (2 vials), Spheroid Drive, Holding Drive, 384 well cell culture microplates (clear) with cell-repellent surface (2 x 781970)	1/1


ltem no.	Description	Content kit	Qty. inner / outer
781841	384 Well Bioprinting Kit, black, µClear®	NanoShuttle-PL (2 vials), Spheroid Drive, Holding Drive, 384 well cell culture microplates (black, µClear®) with cell-repellent surface (2x 781976-SIN)	1/1
781850	384 Well Ring Drive	384 Well Ring Drive for the formation of 3D ring structures	1/1
781830	384 well spheroid and holding drive Spheroid Drive, Holding Drive		- /1



Magnetic Levitation 6 / 24 Well

Magnetised cells are levitated off the plate bottom by a magnet and rapidly form aggregates.


ltem no.	Description	Content kit	Sterile	Qty. inner / outer
657840	6 Well Bio-Assembler Kit	Levitation Drive, Holding Drive, NanoShuttle-PL (2 Vials), 6 well cell culture multiwell plates (2 x 657970) and 6 Well Intermediate lid (2 x 657825) with cell-repellent surface		1/1
657825	6 Well Intermediate lid	Intermediate lid with cell-repellent surface	+	2 / 10
657830	6 Well Levitation and Holding Drive	Levitation Drive (1), Holding Drive (1)		-/1
662840	24 Well Bio-Assembler Kit	Levitation Drive, Holding Drive, NanoShuttle-PL (2 Vials), 24 well cell culture multiwell plates (2 x 662970) and 24 Well Intermediate lid (2 x 662825) with cell-repellent surface		1/1
662825	24 Well Intermediate lid	Intermediate lid with cell-repellent surface	+	2 / 10
662830	24 well Levitation and Holding Drive	Levitation Drive (1), Holding Drive (1)		- /1



Screening 96 / 384 Well

Ideal kits for combining applications and examination methods.

ltem no.	Description	Content kit	Qty. inner / outer
655846	96 Well BiO Assay Kit	NanoShuttle-PL (3 vials), 6 Well Levitation Drive, 96 Well Spheroid, Holding and Ring Drive, 96 Well Deep Well Plate, 6 Well cell culture multiwell plates with cell-repellent surface (2 x 657970), 96 Well cell culture microplates (clear) with cell-repellent surface (2 x 655970), 6 Well Intermediate Lid with cell-repellent surface (2 x 657825)	1/1
781846	384 Well BiO Assay Kit	NanoShuttle-PL (2 vials), 6 Well Levitation Drive, 384 Well Spheroid and Holding Drive, 96 Well Deep Well plate, 6 Well cell culture multiwell plates with cell-repellent surface (2 x 657970), 384 Well cell culture microplates (clear) with cell-repellent surface (2 x 781970), 6 Well Intermediate Lid with cell-repellent surface (2 x 657825)	1/1



MagPen Single / 24 Well / 96 Well

MagPen is a smart assistant for easy and fast transfer and collection of magnetized cell cultures by a simple "pick up-and-drop"-step.

ltem no.	Description	Content kit		Qty. inner / outer
657850	MagPen 3-pack	Teflon caps(3), magnets(3)		-/3
657824	24 Well Multi-MagPen Kit	24 Well Multi-MagPen Drive and 24 Well Multi-Mag- Pen Sleeve (2 x 651524) with cell-repellent surface		- /1
651524	24 Well Multi-MagPen Sleeve	Multi-MagPen Sleeve with cell-repellent surface	+	1/10
657896	96 Well Multi-MagPen Kit	96 Well Multi-MagPen Drive und 96 Well Multi-Mag- Pen Sleeve (2 x 61596) with cell-repellent surface		-/1

ltem no.	Description	Content kit	Sterile	Qty. inner / outer
651596	96 Well Multi-MagPen Sleeve	Multi-MagPen Sleeve with cell-repellent surface	+	1/10



Consumables / Accessories Magnetic 3D Cell Culture

/ NanoShuttle-PL consists of gold, iron oxide and Poly-L-Lysine

ltem no.	Description	Content kit	Qty. inner / outer
657841	NanoShuttle-PL	600 µl vials of NanoShuttle-PL (1)	-/1
657843	NanoShuttle-PL 3-pack	600 µl vials of NanoShuttle-PL (3)	-/3
657846	NanoShuttle-PL 6-pack	600 µl vials of NanoShuttle-PL (6)	-/6
657852	NanoShuttle-PL 12-pack	600 µl vials of NanoShuttle-PL (12)	- / 12

i

- / Forum No. 8: ThinCert[®] cell culture products – Overview (F073017)
- Application Note "Immuno cytochemis-try"(F073100)
- / For further information and application notes please refer to our website: www.gbo.com



THINCERT® CELL CULTURE INSERTS FOR 6, 12 AND 24 WELL MULTIWELL PLATES

For advanced cell and tissue culture applications, Greiner Bio-One offers a broad range of membrane supports - ThinCert[®].

Combining 6 different membrane specifications (pore size and density) in geometries to fit 6, 12 and 24 well plates, the ThinCert[®] cell culture inserts are suitable for a wide range of applications including transport, secretion and diffusion studies, migrational experiments, cytotoxicity testing, co-cultures, trans epithelial electric resistance (TEER) measurements, as well as primary cell culture.

ThinCert[®] cell culture inserts are compatible with standard CELLSTAR[®] multiwell plates from Greiner Bio-One, and are pre-packed together with the requisite number of plates. The automated production process includes double optical control of each insert produced, ensuring that any biological contamination is avoided. The sterility of the single blisterpacked inserts and multiwell plates is ensured by irradiation.

- / Stable clear polystyrene housing
- / Sealed PET capillary pore membrane
- / Pre-configured multiwell plates with ThinCert[®] cell culture inserts available on request



ThinCert[®] Cell Culture Inserts 6 Well

- / Hanging geometry
- Improved cell adhesion through physical surface 1 treatment
- Simplified pipetting due to self-lift geometry Γ
- Enhanced pipetting access and gas exchange 1



Feature: 4 multiwell plates / box, Height: 16.25 mm, Ø internal: 24.85 mm, Ø external: 27.85 mm, Cultural surface: 452.4 mm², Surface treatment: TC, Working volume (ThinCert®): 1 ml - 3.6 ml, Working volume (well): 2 ml - 4.15 ml, Sterile: +

ltem no.	Pore density	Øpore	Optical membrane properties	Sterile	Qty. inner / outer
657640	1 x 10 ⁸ / cm ²	0.4 µm	translucent	+	1/24
657641	2 x 10 ⁸ / cm ²	0.4 µm	clear	+	1/24
657610	2 x 10 ⁸ / cm ²	1µm	clear	+	1/24
657630	0,6 x 10 ⁶ / cm ²	3 µm	clear	+	1/24
657631	2 x 10 ⁸ / cm ²	3 µm	translucent	+	1/24
657638	0,15 x 10 ⁶ / cm ²	8 µm	translucent	+	1/24

ThinCert[®] Cell Culture Inserts for 6, 12 and 24 Well Multiwell Plates



ThinCert[®] Cell Culture Inserts 12 Well

- / Hanging geometry
- / Improved cell adhesion through physical surface treatment
- / Simplified pipetting due to self-lift geometry
- / Enhanced pipetting access and gas exchange

Feature: 4 multiwell plates / box, Height: 16.25 mm, Ø internal: 13.85 mm, Ø external: 15.85 mm, Cultural surface: 113.1 mm², Surface treatment: TC, Working volume (ThinCert[®]): 0.3 ml - 1 ml, Working volume (well): 1 ml - 2 ml, Sterile: +

ltem no.	Pore density	Øpore	Optical membrane properties	Sterile	Qty. inner / outer
665640	1 x 10 ⁸ / cm ²	0.4 µm	translucent	+	1/48
665641	2 x 10 ⁸ / cm ²	0.4 µm	clear	+	1/48
665610	2 x 10 ⁸ / cm ²	1µm	clear	+	1/48
665630	0,6 x 10 ⁶ / cm ²	3 µm	clear	+	1/48
665631	2 x 10 ⁸ / cm ²	3 µm	translucent	+	1/48
665638	0,15 x 10 ⁶ / cm ²	8 µm	translucent	+	1/48




ThinCert[®] Cell Culture Inserts 24 Well

- / Hanging geometry
- Improved cell adhesion through physical surface 1 treatment
- Simplified pipetting due to self-lift geometry 1
- 1 Enhanced pipetting access and gas exchange



Feature: 2 multiwell plates / box, Height: 16.25 mm, Ø internal: 8.4 mm, Ø external: 10.4 mm, Cultural surface: 33.6 mm², Surface treatment: TC, Working volume (ThinCert®): 0.1 ml - 0.35 ml, Working volume (well): 0.4 ml - 1.2 ml, Sterile: +

ltem no.	Pore density	Øpore	Optical membrane properties	Sterile	Qty. inner / outer
662640	1 x 10 ⁸ / cm ²	0.4 µm	translucent	+	1/48
662641	2 x 10 ⁸ / cm ²	0.4 µm	clear	+	1/48
662610	2 x 10 ⁸ / cm ²	1µm	clear	+	1/48
662630	0,6 x 10 ⁶ / cm ²	3 µm	clear	+	1/48
662631	2 x 10 ⁸ / cm ²	3μm	translucent	+	1/48
662638	0,15 x 10 ⁶ / cm ²	8 µm	translucent	+	1/48



ThinCert® Plate 6 / 12 Well

- Optimised for use with ThinCert[®] cell culture 1 inserts
- Deep wells for an increased volume of medium in 1 air-lift culture
- Notches for fixed insert position 1
- Available in 6 and 12 well format 1

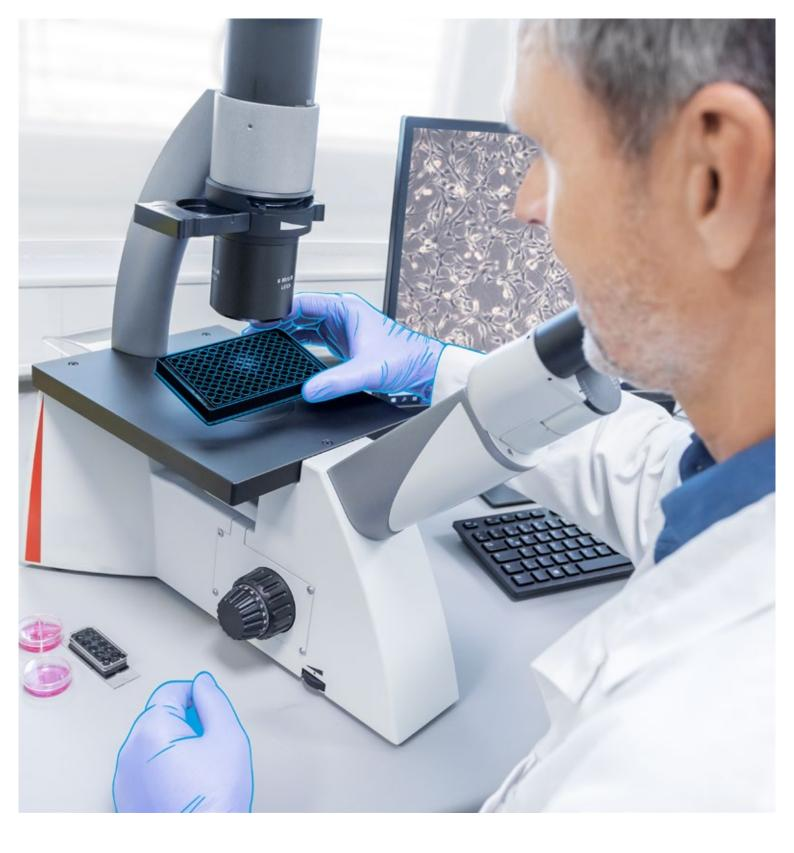
Height: 39.5 mm, Length: 129.5 mm, Width: 86.6 mm, Lid: yes, condensation rings, Sterile: +

ltem no.	Well format	Working volume (well)	Sterile	Qty. inner / outer
657110	6	≤20 ml	+	1/50

3D Cell Culture

ThinCert[®] Cell Culture Inserts for 6, 12 and 24 Well Multiwell Plates

ltem no.	Well format	Working volume (well)	Sterile	Qty. inner / outer
665110	12	≤4 ml	+	1/60

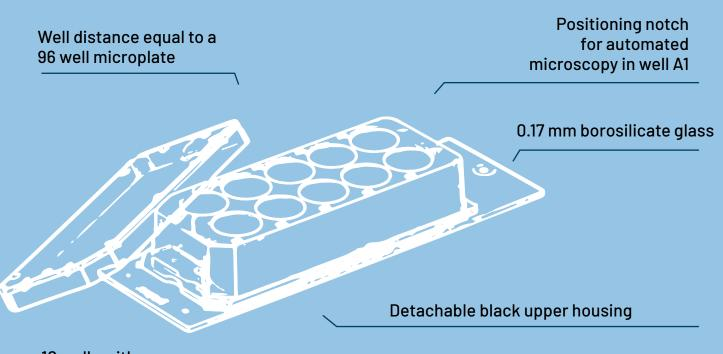


Microscopy is a basic and important method, which is often used in research as well as in medical diagnostics. For this purpose, Greiner Bio-One offers a variety of tailor-made solutions, which guarantee optimal basic conditions for microscopic experiments.

PRODUCTS FOR MICROSCOPY

/	CELLview Dish Cell Culture Dish with Glass Bottom110 CELLview Dish111
/	CELLview Slide Cell Culture Slide with Glass Bottom112 CELLview Slide113
/	CELLview Plate Cell Culture Plate with Glass Bottom114 CELLview Plate115
/	SCREENSTAR Microplates
/	SensoPlate Glass Bottom Microplates 118 SensoPlate Glass Bottom Plates 24 /96 / 384 / 1536 Well 119

PRODUCTS FOR MICROSCOPY



10 wells with alphanumeric coding



PRODUCTS FOR MICROSCOPY

Technological progression in confocal microscopy, optical systems and emerging technologies continues to elevate microscopy as one of the most powerful tools in cell biology. With its advantages for molecular selectivity and capability of live observation, fluorescence microscopy currently is among the most widely used approaches for high-resolution, noninvasive imaging of living cells. Depending on the complexity of live cell imaging experiments and the requirements of the corresponding microscope, the requirements for the utilised disposables can be as comprehensive. Greiner Bio One's imaging consumables are tailored solutions to provide optimal basic settings for your microscopic experiment.

FEATURES:

- / Maximal light transmission
- / Innovative design for maximal planarity
- / Reduced meniscus effect
- / Optimal cell attachment and viability



CELLview Products Tailored solutions to provide optimal basic settings for your microscopic experiment

CELLview products combine the convenience of a plastic disposable with the high optical quality of a 0.17 mm thin cover glass bottom, providing superior high-resolution microscopic images of in-vitro cultures. The specific design with the embedded cover glass bottom guarantees a single-plane, flat bottom with a consistent working distance, maximal planarity and optimal thermal conductivity in heated platforms. SCREENSTAR microplates with a 0.19 mm cycloolefin film bottom are suitable for sophisticated microscopic applications, in high content screening (HCS) or high-resolution microscopy with water and oil immersion objectives. Cycloolefins possess excellent optical features and display a low background in the lower UV, with a refractive index and focus background comparable to glass.





SCREENSTAR

The optimised microplate geometry and the recessed bottom facilitate imaging of all peripheral wells even with immersion objectives

μClear[®] film bottom plates with a 0.19 mm polystyrene film bottom can also be applied for microscopic applications, as the thickness fits into the tolerance window of most microscopic objectives and does not require any special adaptations or corrective lenses. Depending on the wavelength of the analysed probes excellent images can be achieved due to Greiner Bio One's optical quality of the polystyrene film bottom.



CELLview Products

Dishes, slides and plates with 0.17 mm thin cover glass bottom for superior highresolution microscopic images of in-vitro cultures.



SCREENSTAR Microplates

96 / 384 / 1536 well plates with a 0.19 mm thin cycloolefin film bottom for sophisticated microscopic applications, in high content screening or high-resolution microcopy.



SensoPlate Glass Bottom Plates

Glass bottom plates without surface treatment for fluorescence correlation spectroscopy and microscopic applications.



(i)


- Application Note "Protein localisation using confocal laser scanning microscopy" (F073101)
- Application Note "Live cell imaging on Golgi morpholgy using the CELLview dish" (F074048)

CELLVIEW DISH CELL CULTURE DISH WITH GLASS BOTTOM

CELLview Dish combines the convenience of a standard size 35 mm disposable plastic cell culture dish with the optical quality of glass, providing superior high-resolution microscopic images of in-vitro cultivated cultures.

It is made from high-grade polystyrene combined with an integrated glass bottom. The innovative design of the dish provides a single-plane, flat bottom with a consistent working distance and maximal planarity. Moreover, the dish bottom configuration facilitates optimal thermal conductivity and avoids thermal variations in heated platforms used for live cell imaging. The subdivided version of CELLview Dish enables simultaneous multiplex analyses of different cell lines, various stimulations or diverse transfections. Quartering the cell culture dish provides four individual compartments with a growth area of approximately 1.9 cm^2 , allowing minimisation of cells and reagents required per individual assay. In addition to the untreated glass surface, Greiner Bio-One provides a tissue culture surface as well as the Advanced TC surface modification to enhance the attachment of adherent cells, thus eliminating the need for protein coating.

- / TC and Advanced TC surface modification available
- / Maximal spectral transmission
- / No autofluorescence, no depolarisation of light



CELLview Dish

The CELLview cell culture dish combines the convenience of a standard size 35 mm disposable plastic cell culture dish with the optical quality of glass, providing superior high-resolution microscopic images of in-vitro cultivated cultures.

/ Embedded glass bottom for maximal planarity

STERILE	FREE OF detectable DNase	FREE OF detectable human DNA	FREE OF detectable RNase	cytotoxic	yrogenic

ltem no.	Compart- ments	Growth area	Growth area / unit	Surface treatment	Working volume	Total volume	Total volume (well)	Working volume (well)	Sterile	Qty. inner / outer
627861	1	8.7 cm ²		untreated	2.5 ml - 5 ml	10 ml			+	10/40
627860	1	8.7 cm ²		TC	2.5 ml - 5 ml	10 ml			+	10/40
627965	1	8.7 cm ²		Advanced TC	2.5 ml - 5 ml	10 ml			+	10/40
627871	4		1.9 cm ²	untreated			1.5 ml	0.1 ml - 0.5 ml	+	10/40
627870	4		1.9 cm ²	ТС			1.5 ml	0.1 ml - 0.5 ml	+	10 / 40
627975	4		1.9 cm ²	Advanced TC			1.5 ml	0.1 ml - 0.5 ml	+	10/40

Ø: 35 mm, Bottom: glass, Vent nock: yes, Sterile: +

/ Application Note "Protein localisation using confocal laser scanning microscopy"(F073101)

/ Application Note "Live cell imaging on Golgi morpholgy using the CELLview dish" (F074048)





 For further information, please refer to our website: www.gbo.com



CELLVIEW SLIDE CELL CULTURE SLIDE WITH GLASS BOTTOM

CELLview Slide consists of a transparent slide with a black upper housing that effectively subdivides the slide into 10 compartments, which have been designed to mimic the size and layout of a standard 96 well microplate. Because of this standard layout, the slide is compatible with multichannel pipettes making it simple and efficient to use. Furthermore, the round well design helps to reduce meniscus effects for optimum results in cell culture and microscopic analysis. The slide has a 0.17 mm thin cover glass embed-

ded in its bottom for improved optical clarity and imaging. Embedding the cover glass guarantees an even focal plane which is a prerequisite for all high-speed and high-resolution microscopy applications. Furthermore, the black upper housing reduces cross talk between adjacent wells during fluorescence microscopy and the optical glass, which exhibits virtually no autofluorescence, allows for maximum spectral transmission without depolarisation of transmitted light.

- / 10 wells with alphanumeric coding
- / Black detachable compartmentalization
- / Well distance is equal to a 96 well microplate
- Positioning notch for automated microscopy
- Highly transparent achromatic borosilicate glass bottom

Products for Microscopy CELLview Slide Cell Culture Slide with Glass Bottom



CELLview Slide

- / 10 wells with alphanumeric coding
- / Positioning notch for automated microscopy
- / Black detachable compartmentalization
- / Reduced meniscus effect due to round well design
- / Glass thickness: 0.17 mm

Well format: 10, Height: 12.6 mm, Length: 75 mm, Width: 25 mm, Growth area / unit: 34 mm², Bottom: glass, Total volume (well): 440 μl, Sterile: +

ltem no.	Surface treatment	Sterile	Qty. inner / outer
543078	TC	+	1/20
543079	ТС	+	5/45
543978	Advanced TC	+	1/20
543979	Advanced TC	+	5/45

/ Sample packs are available on request.



/ For plates with an optical cycloolefin film bottom, please refer to our SCREENSTAR plates in this chapter.

CELLVIEW PLATE CELL CULTURE PLATE WITH GLASS BOTTOM

CELLview glass bottom microplates are designed for demanding and high-resolution microscopic applications.

They consist of a cycloolefinbased black frame with a 0.17 mm thin borosilicate glass bottom providing superior images of in-vitro cultures. The optimised microplate geometry and the recessed bottom facilitate imaging of all peripheral wells even with immersion objectives. The round conical well design reduces the meniscus effect in order to assure equal cellular distribution and constant imaging results. An appropriate surface treatment improves cellular attachment and growth.

- / Outstanding image quality and resolution
- / Cycloolefin-based frame with 0.17 mm glass bottom
- / Excellent optical transparency
- Recessed well bottom facilitating the use of lenses with low working distance and high aperture
- / Compatible with advanced confocal microscopic systems



CELLview Plate

- / For outstanding image quality and resolution
- / Recessed well bottom facilitating the use of objectives with low working distance
- / Ditch at the perimeter can be filled with liquid to minimise edge effects and evaporation
- / Compatible with advanced automated microscopic systems
- Well format: 96, Growth area / unit: 33 mm², Well profile: F-bottom / Chimney Well, Bottom: glass, Raw material: COP, Working volume (well): 25 µl - 440 µl, Lid: yes, Sterile: +

ltem no.	Surface treatment	Product colour	Sterile	Qty. inner / outer
655891	TC	● black	+	1 / 16
655981	Advanced TC	● black	+	1 / 16



 Forum No. 15: SCREENSTAR: A 1536 Well Microplate for High-Content and High-Throughput Screening (F073120)

SCREENSTAR MICROPLATES

SCREENSTAR are specialised microplates for sophisticated microscopic applications, in high content screening (HCS) or high-resolution microscopy with water and oil immersion objectives.

They combine outstanding glass-like optical properties with an excellent surface for adherent cell culture. Moreover, the plates display excellent optical properties with reduced autofluorescence in the lower UV range, low birefringence and a refractive index of 1.53 comparable to glass. SCREENSTAR microplates enable complete periphery access for high magnification objectives. They are entirely manufactured out of cycloolefin with a black pigmented cycloolefin frame and a 190 µm ultraclear cycloolefin film bottom.

- / 96 / 384 / 1536 well format
- For sophisticated microscopic applications and high content screening
- / Highly transparent cycloolefin film bottom
- / Adherent TC surface treatment



SCREENSTAR Microplates 96 / 384 / 1536 Well

- / For sophisticated microscopic applications and high content screening
- / Highly transparent cycloolefin film bottom
- / Adherent TC surface treatment

STERILE	FREE OF detectable DNase	FREE OF detectable human DNA	FREE OF detectable RNase	cytotoxic	yyrogenic
---------	--------------------------------	------------------------------------	--------------------------------	-----------	-----------

Bottom: Cycloolefin film, Raw material: COP, Surface treatment: TC, Sterile: +

ltem no.	Well format	Growth area / unit	Wellprofile	Product colour	Working volume (well)	Lid	Sterile	Qty. inner / outer
655866	96	33 mm²	F-bottom / Chimney Well	● black	25 µl - 440 µl	yes	+	1/16
781866	384	8.1 mm ²	F-bottom	● black	10 µl - 110 µl	yes	+	8/32
789866	1536	2.1 mm²	F-bottom	● black	3 µl - 15 µl	no	+	17 / 68

/ Forum No. 15: SCREENSTAR: A 1536 Well Microplate for High-Content and High-Throughput Screening (F073120)





 For further information, please refer to our website: www.gbo.com



SENSOPLATE GLASS BOTTOM MICROPLATES

The research of biomolecular processes on the level of single molecules and in volume ranges equivalent to the size of a single bacterium is of immense importance, both in basic research and in industrial highthroughput screening. The combination of modern confocal optics, new fluorescent dyes, sensitive photomultipliers and improved data processing has revolutionised the technique of fluorescence correlation spectroscopy (FCS).

Over the past few years this has led to its widespread application,

and alongside the technological advances in hardware development, Greiner Bio-One worked hand-in-hand with customers and instrument suppliers to develop the glass bottom microplates. These better satisfy the requirements of fluorescence correlation spectroscopy with regards to optical clarity and deformation when compared to standard polystyrene plates. The SensoPlate family was developed in a complete product line consisting of 24, 96, 384 and 1536 well glass bottom formats.

- For fluorescence correlation spectroscopy and microscopic applications
- / 24 / 96 / 384 / 1536 well format
- / Black frame with highly transparent glass bottom
- / Glass bottom thickness of 175 μm is equivalent to the light path of standard coverslips
- / Sterile, with lid and single-packed




SensoPlate Glass Bottom Plates 24 /96 / 384 / 1536 Well

- / For fluorescence correlation spectroscopy and microscopic applications
- / 24 / 96 / 384 / 1536 well format
- / Black frame with highly transparent glass bottom
- / Glass bottom thickness of 175 µm is equivalent to the light path of standard coverslips
- / Sterile, with lid and single-packed

Well profile: F-bottom, Bottom: glass, Raw material: PS, Surface treatment: untreated, Lid: yes, Sterile: +

ltem no.	Well format	Product colour	Plate geometry	Working volume (well)	Sterile	Qty. inner / outer
662892	24	● black		0,5 ml - 1,5 ml	+	1 / 12
655892	96	● black		25 µl - 340 µl	+	1/16
781892	384	● black		10 µl - 130 µl	+	1 / 16
783892	1536	● black	LoBase	3 µl - 10 µl	+	1/16



Continued progress in research and related technologies, such as microscopy, imaging, detection and liquid handling, has given rise to a wide variety of platforms used in basic science, biotechnology and pharmaceutical drug development. Today, researchers can select application-specific microplates among a broad range of products that differ in format, design, base material, colour and surface properties.


HTS-MICROPLATES

/	96 Well Microplates126
	96 Well Microplates Polystyrene127
	96 Well Microplates Polystyrene - Half Area 128
	96 Well Microplates Polypropylene 129
1	384 Well Microplates130
	384 Well Microplates Polystyrene131
	384 Well Microplates Polystyrene -
	Small Volume 132
	384 Well Microplates Polypropylene132
1	1536 Well Microplates134
	1536 Well Microplates 135
1	Polypropylene Storage Plates136
	96 Well MASTERBLOCK® Polypropylene137
	96 Well Storage Box137
	384 Deep Well MASTERBLOCK®
	Polypropylene138
	1536 Deep Well Microplates Polypropylene 138
1	Microplates for Compound Storage 139
	Microplates for Compound Storage 384
	and 1536 Well 140
1	Non-binding Microplates141
	Non-binding Microplates 96 Well142
	Non-binding Microplates 384 and 1536 Well 142
1	Streptavidin-coated Microplates144
	Streptavidin-coated Microplates 96
	and 384 Well 145

1	UV-Star® Microplates146
	UV-Star® Microplates147
7	Lids / Sealers / CapMats148
	Lids
	Sealers149
	CapMats 150
1	Protein Crystallisation Plates151
	96 Well CrystalQuick /
	CrystalQuick Plus Plates 152
	24 Well ComboPlate CrystalBridge /
	Coverslips152

MICROPLATES

- / Comprehensive microplate portfolio
- / 96 / 384 / 1536 Well
- / High-quality materials for each application
- / Different well geometries
- / Various surface modifications



HIGH-THROUGHPUT SCREENING MICROPLATES FROM GREINER BIO-ONE

Polypropylene (PP) and polystyrene (PS) are the standard materials used to manufacture the majority of microplates. Polystyrene is a highly clear polymer with excellent optical properties which makes it ideal for precise optical measurements. Polystyrene is also characterised by its ability to bind biomolecules, such as proteins, and it is therefore often used for manufacturing immunological products. Polystyrene is suitable for work with cell cultures. Polypropylene is characterised by its excellent chemical and thermal stability. It is the ideal polymer for storage vessels or microplates. In addition, Greiner Bio-One manufactures microplates with special requirement profiles, such as the UV-Star® or SCREENSTAR microplates made from different cycloolefins. They are characterised by their low level of autofluorescence, exceptionally high clarity, especially in the UV range, and greater chemical stability when compared with polystyrene.

GREINER BIO-ONE MICROPLATES:

- / Manufactured under DIN ISO 9001 guidelines
- / Full traceability
- Footprint compatible with automated systems
- / Free of detectable endotoxins
- / Free of detectable DNase, RNase and human DNA
- / Available with barcode on request



OUR PORTFOLIO OFFERS THE RIGHT PLATFORM AND COATING FOR EVERY APPLICATION

µClear® and UV-Star® Film Bottom Microplates

The development of a new and patented processing technique has made it possible for us to produce microplates with ultra-thin films, without the use of adhesives or solvents – the μ Clear[®] and UV-Star[®] products. This special method eradicates the risk of leaking wells.

SensoPlate Glass Bottom Microplates

SensoPlate glass bottom microplates consist of a black pigmented polystyrene frame on to which a 175 µm thick borosilicate glass bottom is bonded. Thanks to the high optical quality of the glass bottom as well as the minimal bending, SensoPlate are especially recommended for fluorescence correlation spectroscopy and sophisticated microscopic applications.

Black or White?

White microplates are usually used for luminescence measurements (e. g. Luciferase Reporter Assays) and black microplates for fluorescence. measurements (e.g. Green Fluorescence Protein). The critical properties in these methods, such as background, autofluorescence or crosstalk are considerably improved by the use of black or white pigmented microplates.




Further information on microplates:

Microplate Selection Guide (F073048)

Microplate Dimensions Guide (F073027).





BARCODE:

You can download the microplate order form directly from our website www.gbo.com (Item no. F073010)

MICROLON, FLUOTRAC, LUMITRAC

These brands stand for the quality of our immunology products. MICROLON are clear microplates for transmission measurements. FLUOTRAC are black microplates for fluorescence measurements. LUMITRAC are white microplates for luminescence measurements.

Non-binding Surfaces

Non-binding surfaces are characterised by their low binding capacity for biomolecules such as DNA, RNA, peptides and proteins. The repellent property of the non-binding surfaces for biomoleculescan be advantageous in biochemical assays by increasing the sensitivity, reducing the background and improving the signal-to-noise ratio.

MICROLON, FLUOTRAC, LUMITRAC

Quality brands for immunological Plates:

MICROLON clear microplates for transmission measurements

FLUOTRAC black microplates for fluorescence measurements

LUMITRAC white microplates for luminescence measurements

Non-binding surfaces

Low binding capacity for biomolecules such as DNA, RNA, peptides and proteins for sensitive biochemical assays

Cell Culture Surface

Significantly improves the adhesion of cells and the binding of proteins to the plastic surface

(see chapter cell culture)





 For details regarding the different well profiles, please refer to the technical appendix.

96 WELL MICROPLATES

Since its introduction in the 1960's applications for the 96 well microplate have continually increased to the extent that it is impossible to envisage modern research and industry without it today. Greiner Bio-One has been manufacturing microplates and strip microplates for diagnostics and immunological research for over 40 years. A large number of different 96 well microplates is available in a wide variety of surface treatments. The spectrum ranges from clear bottom microplates and completely black or white microplates to UV-Star® products.

- Available in polystyrene, polypropylene and cycloolefin
- / Clear / black / white
- / With U-bottom, V-bottom or F-bottom
- / Sterile / non-sterile
- / Non-treated or in high-binding quality
- / In non-binding quality



96 Well Microplates Polystyrene

- / With U-bottom, V-bottom or F-bottom
- / Sterile / non-sterile
- / Non-treated or in high-binding quality
- / With solid bottom or µClear® film bottom

Well format: 96, Raw material: PS, Lid: no

ltem no.	Well profile	Bottom	Binding characte- risitc	Binding brand name	Surface treatment	Product colour	Working volume (well)	Sterile	Qty. inner / outer
650101	U-bottom	solid			untreated	⊖clear	40 µl - 280 µl		10 / 100
650161	U-bottom	solid			untreated	⊖clear	40 µl - 280 µl	+	2 / 100
651101	V-bottom	solid			untreated	⊖clear	40 µl - 200 µl		10/100
651161	V-bottom	solid			untreated	⊖clear	40 µl - 200 µl	+	2 / 100
655101	F-bottom	solid			untreated	⊖clear	25 µl - 340 µl		10/100
655161	F-bottom	solid			untreated	⊖clear	25 µl - 340 µl	+	2 / 100
655161	F-bottom	solid			untreated	⊖clear	25 µl - 340 µl	+	2 / 100
655075	F-bottom / Chimney Well	solid			untreated	⊖white	25 µl - 340 µl		10/40
655074	F-bottom / Chimney Well	solid	high- binding	LUMITRAC 600		⊖white	25 µl - 340 µl	+	10/40
655077	F-bottom / Chimney Well	solid	high- binding	FLUOTRAC 600		● black	25 µl - 340 µl	+	10/40
655076	F-bottom / Chimney Well	solid			untreated	● black	25 µl - 340 µl		10/40
655095	F-bottom / Chimney Well	µClear®			untreated	⊖white	25 µl - 340 µl		10/40
655094	F-bottom / Chimney Well	µClear®	high- binding			⊖white	25 µl - 340 µl	+	10/40
655097	F-bottom / Chimney Well	µClear®	high- binding			● black	25 µl - 340 µl	+	10 / 40
655096	F-bottom / Chimney Well	µClear®			untreated	● black	25 μl - 340 μl		10 / 40



96 Well Microplates Polystyrene - Half Area

- / Sterile / non-sterile
- / Reduction of sample volume by up to 50 %
- / Standardised pathlength (1 cm=170 µl, 0.5 cm=80 µl)
- / Non-treated or in high-binding quality
- / With solid bottom or µClear® film bottom

Well format: 96, Well profile: F-bottom, Raw material: PS, Plate design: half area, Working volume (well): 15 μl - 175 μl, Lid: no

ltem no.	Bottom	Binding characterisitc	Surface treatment	Product colour	Sterile	Qty. inner / outer
675161	solid		untreated	⊖clear	+	10 / 40
675101	solid		untreated	⊖clear		10 / 40
675074	solid	high-binding		⊖white	+	10/40
675075	solid		untreated	○white		10/40
675077	solid	high-binding		● black	+	10/40
675076	solid		untreated	● black		10 / 40
675096	µClear®		untreated	● black		10/40

/ Further information on Half Area Microplates: Forum No. 16: 96 Well Half Area Microplates and their Application in Fluorescence, Luminescence and Transmission Measurements (F073121)



96 Well Microplates Polypropylene

- / Ideally suited for the storage of active agents, DNA/RNA or stock cultures
- / High chemical resistance and temperature tolerance
- / Black plates for fluorescence polarisation

Well format: 96, Bottom: solid, Raw material: PP, Surface treatment: untreated, Lid: no

ltem no.	Well profile	Product colour	Working volume (well)	Sterile	Qty. inner / outer
650201	U-bottom / Chimney Well	⊖natural	50 µl - 300 µl		10 / 100
650261	U-bottom / Chimney Well	natural	50 µl - 300 µl	+	10 / 100
650209	U-bottom / Chimney Well	● black	50 µl - 300 µl		10/100
655201	F-bottom / Chimney Well	natural	25 µl - 370 µl		10 / 100
655209	F-bottom / Chimney Well	● black	25 µl - 370 µl		10 / 100
651201	V-bottom/Chimney Well	natural	50 µl - 335 µl		10 / 100
651209	V-bottom/Chimney Well	● black	50 µl - 335 µl		10 / 100



384 WELL MICROPLATES

Drug screening has undergone rapid development over the past years.

The number of tests with new targets and the number of active agents to be tested is constantly increasing. Volume reduction, simple testing and cost savings are some of the highest priorities and high-format microplates with a low well volume are one of the most important tools in achieving this. One of the first higher-format microplates was the 384 well plate, launched by Greiner Bio-One in 1994/1995. Compared with the 96 well microplate, the number of wells is quadrupled in this microplate, combined with a volume reduction from 382 µl to 131 µl. The well-to-well spacing is 4.5 mm (96 well plate: 9 mm). The external dimensions of the 384 well microplates are compatible with automated systems.

- / Available in polystyrene, polypropylene and cycloolefin
- / Clear / black / white
- / With F-bottom, V-bottom or as Small Volume option
- / Solid bottom or µClear® film bottom
- / Non-treated or in highbinding quality
- / In non-binding quality



384 Well Microplates Polystyrene

- / Solid bottom or $\mu Clear^{\circ}$ film bottom
- / Sterile / non-sterile
- / Non-treated or in high-binding quality

Well format: 384, Well profile: F-bottom, Raw material: PS, Working volume (well): 15 μ l - 110 μ l

ltem no.	Bottom	Binding characterisitc	Binding brand name	Surface treatment	Product colour	Lid	Sterile	Qty. inner / outer
781101	solid			untreated	⊖clear	no		10 / 100
781061	solid	high-binding			⊖clear	no	+	10/40
781162	solid			untreated	\bigcirc clear	no	+	10/100
781185	solid			untreated	\bigcirc clear	yes	+	1/32
781186	solid			untreated	\bigcirc clear	yes	+	8/32
781074	solid	high-binding	LUMITRAC 600		○white	no	+	10/40
781075	solid			untreated	⊖white	no		10/40
781077	solid	high-binding	FLUOTRAC 600		black	no	+	10/40
781076	solid			untreated	black	no		10/40
781095	µClear®			untreated	○white	no		10/40
781097	µClear®	high-binding			• black	no	+	10/40
781096	µClear®			untreated	black	no		10/40




384 Well Microplates Polystyrene - Small Volume

- / Perfect for top reading even at low working volumes
- / Savings in reagent similar to 1536 well microplates
- / Made of clear / black / white polystyrene for transmission, fluorescence or luminescence measurements

Well format: 384, Well profile: F-bottom, Bottom: solid, Raw material: PS, Surface treatment: untreated, Plate geometry: HiBase, Plate design: Small Volume, Working volume (well): 4 µl - 25 µl, Lid: no

ltem no.	Product colour	Qty. inner / outer
784101	⊖clear	10 / 40
784075	○ white	10 / 40
784075-25	⊖ white	25 / 150
784076	● black	10 / 40
784076-25	● black	25 / 150



384 Well Microplates Polypropylene

- / Ideally suited for the storage of active agents, DNA/RNA or stock cultures
- / High chemical resistance and temperature tolerance
- / Available natural or black
- / Item No. 781201-906 for Acoustic Liquid Handling

Well format: 384, Bottom: solid, Raw material: PP, Surface treatment: untreated, Lid: no

ltem no.	Well profile	Product colour	Plate geometry	Plate design	Working volume (well)	Qty. inner / outer
781201	F-bottom	⊖natural			15 µl - 145 µl	10 / 100
784201	V-bottom	natural	Deep Well	Small Volume	1 µl - 90 µl	10 / 100
781201-906	F-bottom	natural			15 µl - 145 µl	10 / 100

384 Well Microplates

ltem no.	Well profile	Product colour	Plate geometry	Plate design	Working volume (well)	Qty. inner / outer
781209	F-bottom	● black			15 µl - 145 µl	10 / 100
781280	V-bottom	⊖natural			13 µl - 120 µl	10 / 100





/ For cell culture treated microplates, please refer to chapter cell culture

1536 WELL MICROPLATES

The highest possible degree of automation, optimal performance and cost savings continue to be the requirements placed on microplates for high-throughput screening.

In 1997, shortly after the launch of the 384 well microplates, Greiner Bio-One was the first manufacturer to introduce another innovative microplate format – the 1536 well microplate. The external dimensions were the same as those used in the 96 well and 384 well microplates. However, to utilise the available space most efficiently, the number of wells was increased fourfold from 384 to 1536. Close cooperation with numerous users has now led to the development of a broad product range, and the constant drive towards improvements in quality has, for example, led to a reduction in curvature of the plates to < 100 µm.

- Available in polystyrene, polypropylene and cycloolefin
- / Clear / black / white
- / HiBase for top-reading applications
- / Solid bottom or µClear[®] film bottom
- / Sterile / non-sterile
- / Non-treated or in high-binding quality




1536 Well Microplates

- / Solid bottom or $\mu Clear^{\circ}$ film bottom
- / Sterile / non-sterile
- / Non-treated or in high-binding quality

Well format: 1536, Well profile: F-bottom, Raw material: PS, Plate geometry: HiBase,
Working volume (well): 3 μl – 10 μl, Lid: no

ltem no.	Bottom	Binding characterisitc	Binding brand name	Surface treatment	Product colour	Sterile	Qty. inner / outer
782101	solid			untreated	⊖clear		15 / 60
782061	solid	high-binding	MICROLON 600		⊖clear	+	15 / 60
782075	solid			untreated	⊖white		15 / 60
782074	solid	high-binding	LUMITRAC 600		⊖white	+	15 / 60
782076	solid			untreated	● black		15 / 60
782077	solid	high-binding	FLUOTRAC 600		black	+	15 / 60
782095	µClear®			untreated	⊖white		15 / 60
782097	µClear®	high-binding			black	+	15 / 60
782096	µClear®			untreated	● black		15 / 60



i

 Compound storage plates for acoustic liquid handling can also be found in this chapter.

POLYPROPYLENE STORAGE PLATES

Greiner Bio-One polypropylene microplates are perfect storage plates for active agents, patient samples or biomolecules.

Their most important properties are biological inertness, resistance to numerous solvents commonly used in the laboratory, such as DMSO and high temperature resistance. The footprint is compatible with automated systems.

The microplates are also characterised by elevated well walls which make it possible to easily seal them. The portfolio ranges from the 96 well MASTERBLOCK[®] with volumes of 0.5 ml, 1 ml or 2 ml over a MASTERBLOCK[®] with 384 wells or 1536 wells up to the 96 well storage box.

- Ideally suited for the storage of active agents, DNA/RNA or stock cultures
- / High chemical resistance and temperature tolerance



96 Well MASTERBLOCK®

Polypropylene

- / Ideal for storing non-human sample material and cultivating bacteria / yeast
- Uniform external dimensions and tolerances 1
- Alphanumeric well coding I
- Sealable with adhesive films and heat sealers I
- Sealable with CapMats 1

Well format: 96, Bottom: solid, Raw material: PP

ltem no.	Well profile	Product colour	Total volume (well)	Lid	Sterile	Qty. inner / outer
780201	U-bottom	natural	1 ml	CapMat 381070, 381061		1/50
780261	U-bottom	🔵 natural	1 ml	CapMat 381070, 381061	+	1/50
780215	U-bottom	⊖natural	1 ml	CapMat 381070, 381061		5/50
786201	V-bottom	🔵 natural	0.5 ml	CapMat 381070, 381061		8 / 80
786261	V-bottom	⊖natural	0.5 ml	CapMat 381070, 381061	+	1/80
780270	V-bottom	🔵 natural	2 ml	CapMat 381080, 381081		1/50
780271	V-bottom	⊖natural	2 ml	CapMat 381080, 381081	+	1/50
780285	V-bottom	natural	2 ml	CapMat 381080, 381081		5/50



96 Well Storage Box

- Storage box made of polycarbonate /
- With / without 96 polypropylene vessels 1
- Coding card included I
- All components autoclavable 1

ltem no.	Qty. inner / outer
975502	1 / 120
975570	1/50



384 Deep Well MASTERBLOCK[®] Polypropylene

- / Ideal for compound libraries and applications with larger volumes
- / Conical well shape for precise pipetting
- / Alphanumeric well coding
- / Sealable with adhesive films and heat sealers

Well format: 384, Well profile: V-bottom, Bottom: solid, Raw material: PP, Plate geometry: Deep Well, Lid: no

ltem no.	Product colour	Sterile	Qty. inner / outer
781270	⊖natural		6 / 60
781271	○ natural	+	6 / 60




1536 Deep Well Microplates Polypropylene

- / Uniform external dimensions and tolerances
- / Total volume of 18 µl
- / Alphanumeric well coding
- / Sealable with adhesive films and heat sealers

Well format: 1536, Well profile: V-bottom, Bottom: solid, Raw material: PP, Plate geometry: Deep Well, Working volume: 3 µl - 15 µl, Lid: no

ltem no.	Product colour	Sterile	Qty. inner / outer
782261	⊖natural	+	15 / 60
782270	○ natural		15 / 60




MICROPLATES FOR COMPOUND STORAGE

- / Suited for compound storage
- / Resistant against polar solvents
- / Excellent water and vapour barrier function
- / Almost no leachables
- / Low biomolecule binding
- / Glass-like optical properties

Polypropylene is still the material of choice for storage plates, but the material class of cycloolefins is becoming more routinely used because of its unsurpassed performance for a wide range of applications.

In compound storage, plates made from cycloolefins offer the

best combination of chemical resistance to polar solvents, like DMSO, and optical clarity. In addition, the dimensional stability and glass-like optical properties make this material ideally suited for plates in fully automated systems.



Microplates for Compound Storage 384 and 1536 Well

Microplates for Acoustic Liquid Handling

- / Stringent production specifications for a constant bottom quality
- / Microplates are deionised and packed in antistatic bags

ltem no.	Well format	Raw material	Surface treatment	Product colour	Plate geometry	Plate design	Working volume (well)	Qty. inner / outer
781201-906	384	PP	untreated	natural			15 µl - 145 µl	10 / 100
793855	384	cycloolefin		⊖clear	HiBase	Small Volume	1 µl - 25 µl	15 / 60
782855	1536	cycloolefin		⊖clear	HiBase		1 µl - 10 µl	15/60
792870-906	1536	cycloolefin		⊖clear			1 µl - 14 µl	15/60

Well profile: F-bottom, Bottom: solid, Lid: no



NON-BINDING MICROPLATES

Polystyrene microplates with non-treated surfaces are commonly used for homogeneous biochemical HTS assays and demonstrate low and reproducible biomolecule binding.

However, even low amounts of biomolecular binding (e.g. DNA, RNA, proteins, peptides) can cause an undesirable increase in background, resulting in decreased signal-to-noise ratio. Greiner Bio-One's non-binding microplate surfaces prevent unwanted non-specific binding, especially advantageous for sensitive biochemical assays. Characterised by low protein, DNA, RNA and peptide binding properties the non-binding surfaces significantly increase assay sensitivity by reducing background and improving signal-to-noise ratio.

/ 96 / 384 / 1536 well format

1

- / Clear / black / white
- / Solid bottom or µClear[®] film bottom
- / Ultra low non-specific biomolecular binding properties
- / Long-term surface stability without degradation or leaching


	222222 2222222 2222222 2222222 22222222			
FREE OF detectable DNase	FREE OF detectable human DNA	FREE OF detectable RNase	S non-	

Non-binding Microplates 96 Well

- / Clear / black / white
- / U-bottom, V-bottom or F-bottom/chimney well
- / Solid bottom or $\mu Clear^\circ$ film bottom

Well format: 96, Raw material: PS, Binding characterisitc: Non-binding, Lid: no

ltem no.	Well profile	Bottom	Product colour	Working volume (well)	Qty. inner / outer
650901	U-bottom	solid	⊖clear	40 µl - 280 µl	10 / 40
651901	V-bottom	solid	⊖clear	40 µl - 200 µl	10/40
655901	F-bottom / Chimney Well	solid	⊖clear	25 µl - 340 µl	10/40
655904	F-bottom / Chimney Well	solid	○white	25 µl - 340 µl	10/40
655900	F-bottom / Chimney Well	solid	● black	25 µl - 340 µl	10/40
655903	F-bottom / Chimney Well	µClear®	○white	25 µl - 340 µl	10/40
655906	F-bottom / Chimney Well	µClear®	● black	25 µl - 340 µl	10/40




Non-binding Microplates 384 and 1536 Well

- / Clear / black / white
- / With F-bottom or as Small Volume option
- / Solid bottom or $\mu Clear^{\circ}$ film bottom

Well profile: F-bottom, Raw material: PS, Binding characterisitc: Non-binding, Lid: no

ltem no.	Well format	Bottom	Product colour	Plate geometry	Plate design	Working volume (well)	Qty. inner / outer
781901	384	solid	⊖clear			15 µl - 110 µl	10 / 40
781904	384	solid	⊖white			15 µl - 110 µl	10 / 40
781900	384	solid	black			15 µl - 110 µl	10 / 40
781903	384	µClear®	⊖white			15 µl - 110 µl	10 / 40
781906	384	µClear®	black			15 µl - 110 µl	10 / 40

ltem no.	Well format	Bottom	Product colour	Plate geometry	Plate design	Working volume (well)	Qty. inner / outer
784904	384	solid	⊖white	HiBase	Small Volume	4 µl - 25 µl	10 / 40
784900	384	solid	black	HiBase	Small Volume	4 µl - 25 µl	10 / 40
782904	1536	solid	⊖white	HiBase		3 µl - 10 µl	15 / 60
782900	1536	solid	● black	HiBase		3 µl - 10 µl	15 / 60



i

/ For more detailed information on well profiles and technical details please refer to our data sheets on our website: www.gbo.com

STREPTAVIDIN-COATED

MICROPLATES

Streptavidin-coated solid phases serve as reliable binding surfaces for all types of biotinylated molecules.

Numerous ligands can be biotinylated simply and due to the low molecular weight of biotin (244 Da) the functionality of the molecules is normally not impaired. Thus streptavidin-coated solid phases make it possible to rapidly isolate, determine and quantify components from a reaction mixture. By immobilising the biotinylated substance, it is also possible to reproduce complete reaction chains on a streptavidin solid phase, e.g. enzyme immunoassays, enzyme activity assays, DNA hybridisation techniques and quantification of PCR products.

The high-purity streptavidin is bound to the plate surface in a uniform and stable layer. The coefficient of variation from well to well is under 5 % for 96 well microplates and under 8 % for 384 well microplates.

- / Available in 96 well and 384 well format
- / Clear / black / white
- / 3-year shelf life at room temperature
- / All plates pre-blocked and ready-to-use



Streptavidin-coated Microplates 96 and 384 Well


/ Long shelf life at room temperature

- / Lot number on each pack
- / Pre-blocked with BSA

Bottom: solid, Raw material: PS, Surface treatment: Streptavidin, Lid: no

ltem no.	Well format	Well profile	Product colour	Qty. inner / outer
655990	96	C-bottom	⊖clear	5/40
655994	96	F-bottom	○white	5/40
655997	96	C-bottom	● black	5/40
781990	384	F-bottom	⊖clear	5/40
781995	384	F-bottom	⊖white	5/40
781997	384	F-bottom	● black	5/40

/ Further streptavidin-coated microplates are available on request.



(i)

 Application Note: UV/ VIS Spectroscopy in Microplates UV-Star[®], µClear[®], MICROLON and CELLSTAR[®]

UV-STAR® MICROPLATES

UV / VIS spectroscopy is a classical analytical method for determining the chemical constitution of a substance and its concentration in aqueous solution.

UV / VIS spectroscopy is usually conducted in quartz glass cuvettes. However, cuvettes do not provide sufficient throughput when dealing with large amounts of samples, and microplates can be used to speed up work. Standard polystyrene microplates are only partially suitable for transmission measurements in the UV. Polystyrene absorbs UV especially in the short-wavelength range (< 320 nm). µClear[®] microplates with a thin polystyrene film base already have much lower background values and can be used up to 340 nm without any problem. The adaptation of the patented µClear[®] process technology to a new, innovative UV-transparent material has made it possible to produce microplates that extend the transmission range up to 230 nm.

For the determination of nucleic acid and protein concentrations at 260 nm or 280 nm without background interference UV-Star[®] microplates are the ideal alternative to expensive and fragile quartz glass plates or cuvettes. UV-Star[®] plates are also DMSO-resistant and can be stored at -20 °C without any problem.

- / Available in 96 well and 384 well format
- / With cycloolefin film bottom
- Optical window down to 230 nm ideal for nucleic acid determinations at 260 nm/280 nm
- For measurements of protein concentration at 280 nm




UV-Star® Microplates

- / Available in 96 well and 384 well format
- / With cycloolefin film bottom
- / Optical window down to 230 nm ideal for nucleic acid determinations at 260 nm/280 nm
- / For measurements of protein concentration at 280 nm

Bottom: Cycloolefin film, Raw material: COC, Surface treatment: untreated, Lid: no

ltem no.	Well format	Well profile	Product colour	Plate geometry	Plate design	Working volume (well)	Qty. inner / outer
655801	96	F-bottom / Chimney Well	\bigcirc clear			25 µl - 340 µl	10/40
675801	96	F-bottom	\bigcirc clear		half area	15 µl - 175 µl	10/40
781801	384	F-bottom	\bigcirc clear			15 µl - 110 µl	10/40
788876	384	F-bottom	● black	LoBase	Small Volume	4 µl - 25 µl	10 / 80



i

 Forum No 6: Sealers for microplates and their areas of application in molecular biology and cell culture (F073013)

LIDS / SEALERS / CAPMATS

Lids offer protection against contamination and evaporation during sample storage and cell cultivation.

In addition, Greiner Bio-One offers a full set of adhesive sealers for a wide range of routine and specialised applications, e.g. high-throughput screening, immunology, microbiology, molecular biology and PCR. An alternative method for sea-

ling 96 well plates are CapMats. They are made of ethyl vinyl acetate (EVA), are resistant to DMSO and can be used in a temperature range between -20 °C and +60 °C. CapMats are not pierceable.

- Polystyrene lids in three different profile heights with and without condensation rings
- / Classical adhesive films coated with acrylate adhesive as well as advanced adhesive films with pressure-sensitive silicone adhesive
- / EVA CapMats for sealing of 96 well plates




Lids

All sterile lids are non-cytotoxic.

Description: Lid	Raw material: PS
------------------	------------------

ltem no.	Height	Product colour	Product colour Condensation rings Lid type Ste		Sterile	Qty. inner / outer
656101	9 mm	⊖clear	no	high		1/100
656161	9 mm	⊖clear	no	high	+	1/100
656170	9 mm	⊖clear	yes	high		1/100
656171	9 mm	⊖clear	yes	high	+	1/100
656190	6 mm	⊖clear	no	flat		20/200
656191	6 mm	⊖clear	no	flat	+	20/200
691101	4.8 mm	⊖clear	no	ultra low		25 / 100
691161	4.8 mm	⊖clear	no	ultra low	+	25 / 100



Sealers


The classical sealers such as EASYseal, AMPLIseal, SILVERseal and BREATHseal are coated with an acrylate adhesive. The advanced sealer VIEWseal is coated with a pressure-sensitive silicone adhesive.

ltem no.	Description	Feature	Pierceable	Sterile	Qty. inner / outer
676001	EASYseal	clear			100/2.000
676090	SILVERseal	aluminium foil	yes		100 / 1.200
676070	VIEWseal	clear			100 / 1.200
676040	AMPLIseal	clear			100/2.000
676050	BREATHseal	Gas-permeable			50/2.500

Lids / Sealers / CapMats

ltem no.	Description	Feature	Pierceable	Sterile	Qty. inner / outer
676051	BREATHseal	Gas-permeable		+	50/500

/ Forum No. 6: Sealers for microplates and their areas of application in molecular biology and cell culture (F073013)



CapMats

- / Made of ethyl vinyl acetate (EVA)
- / Available for 96 well microplates and MASTERBLOCK®
- / Sterile / non-sterile

Description: 96 Well CapMat, Pierceable: no, Raw material: EVA

ltem no.	Nap shape	Sterile	Qty. inner / outer
381070	round		10 / 50
381061	round	+	1/50
381080	square		10 / 50
381081	square	+	1/50



 Forum No. 7: Advanced high-throughput platforms for protein crystallisation (F073016)




PROTEIN CRYSTALLISATION PLATES

Detailed knowledge of interactions between the structure and function of biomolecules is fundamental for biological, medical and pharmaceutical research. A reliable method is the X-ray structure analysis of protein crystals.

In order to show three-dimensional molecular structures, the proteins must first be crystallised. Since every protein is different and a variety of factors influence protein crystallisation, the optimal conditions are usually tested with high-throughput technologies (pipetting robots). Greiner Bio-One has specially developed microplates and accessories of the CrystalStar series to meet the requirements of high-throughput crystallisation in a short time and with relatively small amounts of protein. Techniques such as vapour diffusion (sitting drop, hanging drop) and microbatch under oil can be carried out effectively.

Plates with **hydrophobic** surface are particularly well suited for nanolitre crystallisation of membrane proteins. **LBR (low birefringence)** plates are specifically designed for the use of polarised light.

- / For vapour diffusion or microbatch under oil
- / Made of polystyrene or polyolefin (LBR plates)
- Footprint conforming to ANSI 1-2004 (except Terasaki plates)
- / Barcode labelling on request
- / CrystalQuick plates with alphanumeric well coding



96 Well CrystalQuick / CrystalQuick Plus Plates

- / Crystallisation plates for sitting drop applications with different well profiles and material properties
- / Optimised for sealing with VIEWseal or AMPLIseal
- / Alphanumeric well coding

Well format: 96

ltem no.	Height	Material properties	Well profile	Plate design	Well / reservoir	Well volume, max	Volume per reservoir	Qty. inner / outer
609171	8 mm	standard	flat	square(LP)	1	3.9 µl	140 µl	20/80
609180	8 mm	hydrophobic	flat	square(LP)	1	3.9 µl	140 µl	20/80
609871	8 mm	LBR	flat	square(LP)	1	3.9 µl	140 µI	20/80
609101	14.4 mm	standard	flat	square(SW)	3	4.1 µI	320 µl	10/40
609120	14.4 mm	standard	concave	round(RW)	3	1.9 µl	320 µl	10/40
609130	14.4 mm	hydrophobic	flat	square(SW)	3	4.1 µI	320 µl	10/40
609801	14.4 mm	LBR	flat	square(SW)	3	4.1 µI	320 µl	10/40
609820	14.4 mm	LBR	concave	round(RW)	3	1.9 µl	320 µl	10/40
609830	14.4 mm	LBR, hydrophobic	flat	square(SW)	3	4.1 µl	320 µl	10/40




24 Well ComboPlate CrystalBridge / Coverslips

- / Universal 24 well crystallisation plate with coverslips and CrystalBridge for sitting drop applications
- / Siliconised coverslips available

ltem no.	Description	Feature	Well format	Øwell	Bottom shape	Well volume, max	Lid	Qty. inner / outer
662150	ComboPlate		24	16.3 mm	flat	3,300 µl	yes	6/24
662145	CrystalBridge		1	4.6 mm	concave	45 µl	no	-/250
501870	round coverslips 18 mm	siliconised glass 0.19 - 0,22 mm						100 / 1.000
503870	round coverslips 22 mm	siliconised glass 0.19 - 0,22 mm						100 / 1.000

ltem no.	Description	Feature	Well format	Øwell	Bottom shape	Well volume, max	Lid	Qty. inner / outer
503850	round coverslips 22 mm	siliconised glass 0.5 - 0,6 mm						100 / 1.000

/ Siliconised coverslips for Linbro plates (round, ø 22 mm) are available on request.




The ELISA technique (Enzyme-Linked Immunosorbent Assay) is one of the most widely used biochemical methods in analytical laboratories and in diagnostics. With this method, analytes such as peptides, proteins, antibodies and hormones are detected and quantified selectively and in low concentrations. In addition, ELISAs can be automated and carried out with a high sample throughput, are relatively inexpensive and the test results are available promptly.

IMMUNOLOGY / HLA

/	ELISA Microplates160
	96 Well ELISA Microplates U-Bottom /
	V-Bottom / F-Bottom / Half Area161
1	ELISA Strip Plates162
	96 Well ELISA Strip Plates 163
	Single-break Strip Plates164
1	Immuno Tubes 165
	Immuno Tubes 166
1	Terasaki Plates 167
	Terasaki Plates168

IMMUNOLOGY

- / High-binding and medium-binding surface properties
- / Strips mounted in frame
- / Strips with 8 or 16 wells (U-bottom / F-bottom)
- / Clear / black / white microplates
- / Alphanumeric coding



FOR DIAGNOSTICS AND IMMUNOLOGICAL RESEARCH

ELISA (Enzyme-Linked Immunosorbent Assay) is probably the most widely used biochemical method in laboratory analysis and diagnostics.

Analytes such as peptides, proteins, antibodies and hormones can be detected selectively in low concentrations among a multitude of other substances and be quantified. Additionally, ELISAs are rapid, sensitive, cost-effective and can be performed in a high-throughput manner.

ELISA is used in a variety of different assay types (e.g. direct ELISA, indirect ELISA, sandwich ELISA, competitive ELISA). Nevertheless, all ELISA variants are based on the same principle: the binding of one assay component - antigen or specific antibody to a solid surface and the selective interaction between both assay components.

Molecules not specifically interacting with the assay component bound to the solid surface are washed away during the assay. For detection of the interaction the antibody or antigen is labelled or linked to an enzyme (direct ELISA). Alternatively, a secondary antibody conjugate can be used (indirect ELISA). The assay is processed by adding an enzymatic substrate to produce a measurable signal (colorimetric, fluorescent or luminescent). The strength of the signal indicates the quantity of analytes in the sample.

LITERATURE:

- Forum No. 9: Microplates for enzyme-linked immunosorbent assays (ELISA) (F073004)
- Application Note "Insulin ELISA on high-binding MICROLON 600 and CELLSTAR[®] microplates" (F073106)
- Application Note "Influence of coating buffer and incubation conditions on ELISA performance " (F073118)



Greiner Bio-One has been manufacturing microplates for diagnostics and immunological research for over 30 years.


SURFACE PROPERTIES AND MICROPLATE COLOUR

A key step in ELISA is the binding of one assay component - antigen or antibody to the solid surface by passive adsorption. Therefore, the features of this surface are crucial for the performance of the assay. All ELISA microplates from Greiner Bio-One are made out of high-quality virgin polystyrene. The resin is highly transparent and therefore ideally suited for optical measurements. Due to its chemical nature polystyrene is a hydrophobic compound. Hydrophilic groups can be introduced to polystyrene surfaces by physical treatment. Greiner Bio-One offers two surface qualities for ELISA microplates: the hydrophilic high-binding products and the less hydrophilic medium-binding

products.

Since attachment to a solid surface based upon passive adsorption depends as well on the properties of the molecule to be bound, it is therefore advisable to compare the performance of high-binding and medium-binding products when developing a new assay.

Beside products made of clear polystyrene for colorimetric measurements, Greiner Bio-One offers a wide variety of black and white ELISA microplates for luminescence and fluorescence measurements.





The main criterion for our ELISA microplates is a stable coefficient of variation (CV) from batch to batch which is monitored over a long period.

QUALITY ASPECTS

We set high standards on the quality of our immunological products, especially on consistency and reproducibility of binding properties. As the raw material has a major influence on the binding properties of the final product, the incoming raw material used for ELISA microplates is routinely monitored for identity and immunological quality.



MICROLON

Transparent microplates with medium-binding (MICROLON 200) or high-binding (MICROLON 600) surface




FLUOTRAC

Black microplates with medium-binding (FLUOTRAC 200) or high-binding (FLUOTRAC 600) surface



LUMITRAC

White microplates with medium-binding (LUMITRAC 200) or high-binding (LUMITRAC 600) surface



ELISA MICROPLATES

Greiner Bio-One has been manufacturing microplates for diagnostics and immunological research for over 30 years.

The microplate footprint is compatible with automated systems. A key step in ELISA is the binding of one assay component – antigen or antibody – to the solid surface by passive adsorption. Therefore, the features of this surface are crucial for the performance of the assay. All ELISA microplates from Greiner Bio-One are made out of highquality virgin polystyrene. The resin is highly transparent and therefore ideally suited for optical measurements.

Beside products made of clear polystyrene for colorimetric measurements, Greiner Bio-One offers a wide variety of black and white ELISA microplates for luminescence and fluorescence measurements.

The quality of our immunological products is constantly controlled in our quality assurance laboratory by means of ELISA.

- / With U-Bottom / V-Bottom / F-Bottom standard (ST) / F-bottom chimney well /half area well geometry
- / With medium and highbinding surfaces
- Made of clear / black / white polystyrene for transmission, fluorescence or luminescence measurements




96 Well ELISA Microplates U-Bottom / V-Bottom / F-Bottom / Half

/ Manufactured from crystal clear polystyrene

Well format: 96, Bottom: solid, Raw material: PS, Lid: no

ltem no.	Well profile	Binding characterisitc	Binding brand name	Product colour	Plate design	Working volume (well)	Qty. inner / outer
650001	U-bottom	medbinding	MICROLON 200	⊖clear		40 µl - 280 µl	10/40
650061	U-bottom	high-binding	MICROLON 600	\bigcirc clear		40 µl - 280 µl	10/40
650061	U-bottom	high-binding	MICROLON 600	⊖clear		40 µl - 280 µl	10/40
651001	V-bottom	medbinding	MICROLON 200	⊖clear		40 µl - 200 µl	10/40
651061	V-bottom	high-binding	MICROLON 600	⊖clear		40 µl - 200 µl	10/40
655001	F-bottom/ST	medbinding	MICROLON 200	⊖clear		25 µl - 340 µl	10/40
655061	F-bottom/ST	high-binding	MICROLON 600	⊖clear		25 µl - 340 µl	10/40
655080	F-bottom / Chimney Well	medbinding	MICROLON 200	⊖clear		25 µl - 340 µl	10/40
655081	F-bottom / Chimney Well	high-binding	MICROLON 600	⊖clear		25 µl - 340 µl	10/40
675001	F-bottom	medbinding	MICROLON 200	⊖clear	half area	15 µl - 175 µl	10/40
675061	F-bottom	high-binding	MICROLON 600	⊖clear	half area	15 µl - 175 µl	10/40



i

You can find more information about this product in our webshop.



ELISA STRIP PLATES

Greiner Bio-One is offering a large variety of 96 well strip microplates for diagnostic and immunological research applications.

Microplates in strip format offer the advantage of greater flexibility in diagnostics. Individual strips can be removed from the support frame so that the number of tests to be performed can be adjusted to the number of samples and is not predetermined by the microplate format used. In addition, the individual strips can be subjected to a wide variety of different test conditions. The quality of our immunological products is constantly controlled in our quality assurancelaboratory by means of ELISA. Clear MICROLON products are tested in a colorimetric immunoassay, black FLUOTRAC plates in a fluorescence immunoassay, white LUMITRAC plates in a luminescence immunoassay. The portfolio is completed by C8 single-break strip plates for immunological applications. These are supplied as twelve 8-well strips in a support frame with 96 spaces (12 x 8 matrix). The individual wells can be broken off separately ("singlebreak" option) and the number of tests performed can thus be precisely adjusted to the number of samples.

96 Well ELISA Strip Plates

- Strips mounted in frame I
- 1 Black and white F16 and U16 strip plates on request



	FREE OF detectable DNase	FREE OF detectable human DNA	FREE OF detectable RNase	yrogenic	
--	--------------------------------	------------------------------------	--------------------------------	----------	--

754061

U-bottom

high-binding

ltem no.	Well profile	Binding characterisitc	Binding brand name	Product colour	Plate design	Working volume (well)	Qty. inner / outer
767070	U-bottom	medbinding	MICROLON 200	⊖clear	strip plate 12x8	50 µl - 280 µl	10 / 100
767071	U-bottom	high-binding	MICROLON 600	⊖clear	strip plate 12x8	50 µl - 280 µl	10/100
762070	F-bottom	medbinding	MICROLON 200	⊖clear	strip plate 12x8	20 µl - 350 µl	10/100
762071	F-bottom	high-binding	MICROLON 600	⊖clear	strip plate 12x8	20 µl - 350 µl	10/100
762075	F-bottom	medbinding	LUMITRAC 200	⊖white	strip plate 12x8	20 µl - 350 µl	10 / 100
762074	F-bottom	high-binding	LUMITRAC 600	⊖white	strip plate 12x8	20 µl - 350 µl	10 / 100
762076	F-bottom	medbinding	FLUOTRAC 200	● black	strip plate 12x8	20 µl - 350 µl	10 / 100
762077	F-bottom	high-binding	FLUOTRAC 600	● black	strip plate 12x8	20 µl - 350 µl	10 / 100
756070	F-bottom	medbinding	MICROLON 200	⊖clear	strip plate 6x18	20 µl - 350 µl	10 / 100
756071	F-bottom	high-binding	MICROLON 600	⊖clear	strip plate 6x18	20 µl - 350 µl	10 / 100
754070	U-bottom	medbinding	MICROLON 200	⊖clear	strip plate 6x18	50 µl - 280 µl	10/100
754061	U-bottom	hiah-bindina	MICROLON 600	⊖clear	strip plate	50 ul - 280 ul	10/100

MICROLON 600


 \bigcirc clear

Well format: 96, Bottom: solid, Raw material: PS, Lid: no

50 µl - 280 µl

6x18

10/100




Single-break Strip Plates

- / Clear with / without colour coding
- / Strips mounted in frame
- / C8 Single-break strip plates without colour coding cell culture treated on request

Well format: 96, Well profile: C-bottom,	Bottom: solid, Raw material: PS, Plate design: strip plate 12x8,
	Working volume (well): 20 µl - 300 µl, Lid: no

ltem no.	Binding characterisitc	Binding brand name	Colour stripe	Colour coding well rim	Qty. inner / outer
705070	medbinding	MICROLON 200	⊖clear		10 / 100
705071	high-binding	MICROLON 600	⊖clear		10 / 100
705063	medbinding	MICROLON 200	⊖clear	● red	10 / 100
705073	high-binding	MICROLON 600	⊖clear	● red	10 / 100
705074	high-binding	MICROLON 600	⊖clear	● blue	10 / 100
705065	medbinding	MICROLON 200	⊖clear	●green	10 / 100
705075	high-binding	MICROLON 600	⊖clear	●green	10 / 100
705066	medbinding	MICROLON 200	⊖clear	⊖ yellow	10 / 100
705076	high-binding	MICROLON 600	⊖clear	⊖ yellow	10 / 100



IMMUNO TUBES

Immuno tubes are often used for determining hormone levels, for example TSH (thyroid stimulating hormone). With a length of 75 mm and a diameter of 12 mm with and without a "star", they are available in both MICROLON 200 and MICROLON 600 quality. The so-called "star" at the bottom of the tubes serves to increase the surface and thus makes it possible to bind larger amounts of antigens or antibodies. The quality of our immunological products is constantly controllad in our quality oppurance la

led in our quality assurance laboratory by means of ELISA.



Immuno Tubes


/ More tubes can be found in the chapter Tubes / Multipurpose containers

Height: 75 mm, Ø: 12 mm, Raw material: PS, Nominal volume: 5 ml

ltem no.	Binding characterisitc	Binding brand name	Bottom shape	Qty. inner / outer
115001	medbinding	MICROLON 200	round	250/2.000
115061	high-binding	MICROLON 600	round	250/2.000
115070	medbinding	MICROLON 200	round with star	250/2.000
115071	high-binding	MICROLON 600	round with star	250/2.000




 We provide Terasaki plates with one years' stability on the surface treatment.



TERASAKI PLATES

Greiner Bio-One Terasaki plates are suitable for all applications for serological determination of HLA antigens. The plates are supplied either with 60 or 72 wells, the plate dimensions stay the same.

The human leucocyte antigen (HLA) system is the major histocompatibility complex (MHC) of humans and is composed of the two polymorphic classes HLA-I (A, B, and C) and HLA-II (DR, DQ, and DP). Basically, four different areas of indication can be distinguished for HLA typing: transplantation, transfusion, disease association and forensic. The serological determination of HLA proteins of the HLA-A, -B, -C and -DR genetic positions is primarily performed with the complement-dependent microlymphocytotoxicity test(LCT) or Terasaki test, which has been standardised since 1964. The basis for this test method is the cytolysis of the lymphocytes to be tested, which is caused by the antibody-antigen mediated activation of the complement system. Permeabilised lymphocytes are generally stained with chromophores or fluorophores and evaluated microscopically.




Terasaki Plates

- / 60 well and 72 well Terasaki plates
- / Manufactured from crystal clear polystyrene
- / Item 659180 contains one lid per bag

а <i>с</i>					
Surface treatment: TC,	Well volume,	max: 11.5 µl,	Working	a volume (well): ≤10	µl, Lid: yes

ltem no.	Well format	Stackable	Qty. inner / outer
653180	60	no	10 / 270
653190	60	no	120 / 480
659180	60	yes	10 / 200
659190	60	yes	150 / 1.200
654180	72	no	10 / 270
769190	72	yes	150 / 1.200

Immunology / HLA Terasaki Plates



The study of microorganisms, their metabolism and their effects on other (macro-) organisms generally refers to the field of microbiology. The various detection methods are used in many research areas and in industry. For example, tests for the detection of microorganisms and for quality assurance are also applied in the production of pharmaceuticals, cosmetics, food and beverages.

MICROBIOLOGY

/	Dishes / Plates / Others172
	Petri Dishes 173
	Contact Dishes Divided Petri Dish 173
	Macroplate / Square Petri Dish /
	OneWell Plate174
	Swab Tube Cotton Swab 175
	Disposable Inoculation Loops / Needles 175
	Disposal Bags176



DISHES / PLATES / OTHERS

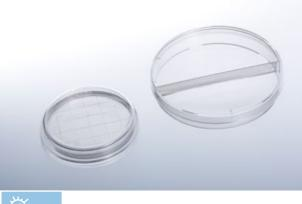
Greiner Bio-One offers petri dishes with diameters of 35, 60, 94, 100 and 145 mm. Manufactured from highly transparent polystyrene (PS), they are heat-resistant up to 60 °C for use with hot agar. Depending on the application vented and non-vented design can be selected. Besides the standard round design, a square-profile dish (120 mm x 120 mm x 17 mm) and the One-Well Plate in SBS format are available. Furthermore, Greiner Bio-One offers contact dishes which are used with hygiene monitoring including detection of contaminations as well as testing the effectiveness of cleaning and disinfection on plane surfaces by means of contact cultures. The product range is completed by a special model with two compartments which enables parallel experiments with different samples or parameters in one dish.



Petri Dishes

- Available in different sizes I
- 1 Easy stacking
- With or without vents I
- 1 Manufactured from crystal clear polystyrene

ltem no.	Height	Ø nominal size	Vent nock	Sterile	Qty. inner / outer
627102	10 mm	35 mm	yes		10 / 740
639161	20 mm	145 mm	yes	+	15 / 120
628102	15 mm	60 mm	yes		20/600
628161	15 mm	60 mm	yes	+	20/600
632180	16 mm	94 mm	no		20/480
633180	16 mm	94 mm	yes		20/480
633181	16 mm	94 mm	yes	+	20/480
664102	20 mm	100 mm	yes		15/360
664161	20 mm	100 mm	yes	+	15/360
639102	20 mm	145 mm	yes		15 / 120



Contact Dishes Divided Petri Dish

- / With or without vents
- Manufactured from crystal clear polystyrene Γ
- 1 Contact dish (sterile) with graduation to enable quick and easy analyses

Height: 15 mm

ltem no.	Feature	Compartments	Ø nominal size	Total volume (well)	Vent nock	Sterile	Qty. inner / outer
629161	graduated		65 mm		no	+	20/600

ltem no.	Feature	Compartments	Ønominal size	Total volume (well)	Vent nock	Sterile	Qty. inner / outer
629180	graduated		65 mm		yes	+	20/600
635102	2 compartments	2	94 mm	20 ml	yes		20/480



Macroplate / Square Petri Dish / OneWell Plate

- / With vents
- / Manufactured from crystal clear polystyrene
- / Optimised space requirement compared to round dishes

	ltem no.	Feature	Well format	Length	Width	Raw material	Product colour	Total volume (well)	Lid	Vent nock	Qty. inner / outer
6	57102	microplate format	6	127.8 mm	85.5 mm	PS	⊖clear	16 ml	yes, con- densation rings		2 / 100
6	88102	square		120 mm	120 mm		⊖clear		yes	yes	10 / 240
6	70102	microplate format	1	127.8 mm	85.5 mm		⊖clear	113.7 ml	yes	yes	8/32



Swab Tube Cotton Swab

- Suitable for taking non-human bacteriological, serological or cytological samples in veterinary research
- / For hygienic controls in food industry as well as in environmental sampling

Sterile: +

ltem no.	Description	Feature	Height Ø		Sterile	Qty. inner / outer	
420161	Swab Tube	swab tube, polystyrol	110 mm	16 mm	+	1.300 / 1.300	
420180	Swab Tube	swab tube, polystyrol	110 mm	16 mm	+	1/1.000	
421161	Swab Tube	swab tube, polystyrol	152 mm	16 mm	+	-/1.000	
421180	Swab Tube	swab tube, polystyrol	152 mm	16 mm	+	1/700	
421084	Cotton Swab		145 mm		+	1/1.400	



Disposable Inoculation Loops / Needles

- / Needles ideal for picking single colonies
- / Flexible loops for easier collection and inoculation
- / Colour coding for volume differentiation

Length: 200 mm, Sterile: +

ltem no.	Description	Product colour	Volume	Sterile	Qty. inner / outer	
731101	inoculation loop	⊖white	1 µl	+	50/2.000	
731161	inoculation loop	○white	1 µI	+	1/600	
731165	inoculation loop	⊖white	1 µI	+	10/3.000	
731170	inoculation loop	blue	10 µI	+	50/2.000	
731171	inoculation loop	● blue	10 µI	+	1/600	
731175	inoculation loop	blue	10 µl	+	10/3.000	

ltem no.	Description	Product colour	oduct colour Volume		Qty. inner / outer	
731180	inoculation needle	⊖ yellow		+	50/2.000	
731181	inoculation needle	<mark>○</mark> yellow		+	1/600	
731185	inoculation needle	⊖ yellow		+	1/3.000	



Disposal Bags

Disposal bags made of polypropylene for sterilisation in the steam autoclave. For users of hot-air sterilisers, disposal bags made of polyamide are suitable for use up to +160 °C.

Foil thickness: 0.05 mm

ltem no.	Feature	Length	Width	Nominal capacity	Suitable for steam autoclaves	Suitable for hot air sterilizers	Material	Qty. inner / outer
643201		500 mm	300 mm	101	yes		PP	500/500
643203	Imprint "Biohazard"	500 mm	300 mm	101	yes		PP	500/500
643401		500 mm	300 mm	101		yes	PA	500/500
644201		780 mm	400 mm	301	yes		PP	500/500
644203	Imprint "Biohazard"	780 mm	400 mm	301	yes		PP	500/500
644401		780 mm	400 mm	301		yes	PA	500/500
646201	Imprint "Biohazard"	780 mm	600 mm	65 I	yes		PP	500/500
646203		780 mm	600 mm	65 I	yes		PP	1/500
646401		780 mm	600 mm	65 I		yes	PA	300/300
649201		1,100 mm	700 mm	130 I	yes		PP	350 / 350
649203	Imprint "Biohazard"	1,100 mm	700 mm	130 I	yes		PP	350 / 350
649401		1,100 mm	700 mm	1301		yes	PA	200/200




Greiner Bio-One offers a comprehensive range of tubes and multipurpose beakers for various applications. The vessels are available in different materials, with and without caps and with labelling options.

TUBES / MULTIPURPOSE BEAKERS

/	Tubes without closures180Tube Polystyrene181Tube Polypropylene181Grip Stopper182Tube Polypropylene for Storage Box182
1	Tubes with closures183Centrifuge Tubes Polypropylene - 15 ml184Centrifuge Tubes Polypropylene - 50 ml185CELLreactor186Tubes with closures Polystyrene186Tube Two-position Cap187
/	Separation Tubes
/	Multipurpose Containers / Beakers 190 Multipurpose Containers Polystyrene 191 Multipurpose Beaker Polypropylene 191 Containers for Plant Cultures Polystyrene 192 Drosophila Containers

Tubes without closures



(i)

/ For the max. relative centrifugal force (RCF) and the chemical/thermal resistance of our tubes please refer to the technical appendix.

TUBES WITHOUT CLOSURES


The range of Greiner Bio-One tubes is very versatile and meets a wide variety of different demands.

Our tubes are made of different materials: **Polystyrene (PS)** is ideally suited for optical measurements as a result of its high clarity. **Polypropylene (PP)** is recommended for the storage of chemical and biological samples due to its thermal, mechanical and chemical resistance. Greiner Bio-One tubes without closure are available with round bottom. In addition, it is possible to order appropriate closures in the form of grip stoppers and screw caps.

- / With round or conical bottom
- / With or without skirt
- / Available in polystyrene or polypropylene

Tubes / Multipurpose Beakers

Tubes without closures



Tube Polystyrene

/ High transparency

/ Available in different sizes and packaging units

ltem no.	Height	ø	Working volume	Nominal volume	Qty. inner / outer
112101	55 mm	12 mm	≤3 ml	4 ml	240/3.600
115101	75 mm	12 mm	≤4 ml	5 ml	250/2.000
136101	100 mm	14 mm	≤8 ml	10 ml	1.400 / 1.400
160101	100 mm	16 mm	≤10.5 ml	12 ml	1.600 / 1.600
187101	100 mm	17 mm	≤12 ml	14 ml	1.500 / 1.500
169101	152 mm	16 mm	≤18 ml	20 ml	1.500 / 1.500



Tube Polypropylene

/ Suited for sample storage

- / Thermal, chemical and mechanical stability
- / Available in different sizes and packaging units

Raw material: PP, Bottom shape: round

ltem no.	Height	Ø	Working volume	Nominal volume	Qty. inner / outer
112201	55 mm	12 mm	≤3 ml	4 ml	240/3.600
115201	75 mm	12 mm	≤4 ml	5 ml	250/2.000
160201	100 mm	16 mm	≤10 ml	12 ml	-/1.600
187201	100 mm	17 mm	≤12 ml	14 ml	1.500 / 1.500

Tubes without closures



Grip Stopper

/ Made of high-grade polyethylene

Description: Grip stopper, Raw material: PE

ltem no.	Product colour	Suitable for tubes Ø	Qty. inner / outer
303321	○ natural	12 mm	500 / 20.000
310321	○ natural	16 mm	100 / 8.000



Tube Polypropylene for Storage Box

/ Tubes for storage box item no. 975502

Height: 44 mm, Ø: 8.5 mm, Raw material: PP, Bottom shape: round, Working volume: ≤1 ml, Nominal volume: 1.3 ml

ltem no.	Feature	Sterile	Qty. inner / outer
102201	Tube		1.000 / 1.000
102261	tube chain with attached strip cap	+	-/1.000
102270	tube chain with attached strip cap		-/1.000

Tubes with closures



/ For the max. relative centrifugal force (RCF) and the chemical/thermal resistance of our tubes please refer to the technical appendix.



TUBES WITH CLOSURES

Greiner Bio-One tubes with closures are made of different materials: **Polystyrene (PS)** is ideally suited for optical measurements as a result of its high clarity. **Polypropylene (PP)** is recommended for the storage of chemical and biological samples due to its thermal, mechanical and chemical resistance. Greiner Bio-One tubes without closure are available with round or with conical bottom as well as with or without skirt. They are available in sterile or non-sterile versions. The product range is completed by tubes with a twoposition cap. This special capenables ventilation or an airtight closure of the tube, depending on the position of the stopper. Tubes with closures



Centrifuge Tubes Polypropylene - 15 ml

- / Optimal mechanical, thermal and chemical stability
- Available with blue or white cap 1
- Triple-packed options available /
- / Light protection tubes for light-sensitive materials and reactions

STERILE	FREE OF detectable DNase	FREE OF detectable human DNA	FREE OF detectable RNase	cytotoxic	yrogenic
---------	--------------------------------	------------------------------------	---------------------------------------	-----------	----------

Height: 120 mm, Ø: 17 mm, Support skirt: no, Graduation: yes, Writing field: yes, Raw material: PP, Bottom shape: conical, Working volume: ≤14 ml, Nominal volume: 15 ml, Cap design: screw cap, Sterile: +

ltem no.	Feature	Product colour	Cap colour	Colour writing field	Graduation colour	Type of packaging	Sterile	Qty. inner / outer
188261-N		natural	● blue	\bigcirc white	● blue	rack	+	50/500
188271-N		🔵 natural	● blue	○white	🔵 blue	bag	+	50 / 1.000
188271-TRI		natural	● blue	⊖white	● blue	triple packed	+	5/500
188281		natural	○white	○white	● blue	rack	+	50/500
188285		natural	⊖white	⊖white	● blue	bag	+	100 / 700
188283	light protec- tion tube	● brown	● blue	⊖white	● blue	rack	+	50/500
188280	light protec- tion tube	brown	● blue	⊖white	● blue	bag	+	100 / 1.000



Centrifuge Tubes Polypropylene – 50 ml

- / Optimal mechanical, thermal and chemical stability
- / Available with blue or white cap
- / Triple-packed options available
- / Light protection tubes for light-sensitive materials and reactions

Height: 115 mm, Ø: 30 mm, Graduation: yes, Writing field: yes, Raw material: PP, Bottom shape: conical, Working volume: ≤50 ml, Nominal volume: 50 ml, Cap design: screw cap, Sterile: +

ltem no.	Feature	Support skirt	Product colour	Cap colour	Colour writing field	Graduation colour	Type of packaging	Sterile	Qty. inner / outer
210261		yes	natural	🔵 blue	⊖white	● blue	bag	+	25/450
210270		yes	🔵 natural	🔵 blue	⊖white	🔵 blue	rack	+	25/300
227261		no	natural	🔵 blue	⊖white	🔵 blue	bag	+	20/500
227261-N		no	natural	🔵 blue	⊖white	● blue	bag	+	25 / 500
227270		no	natural	🔵 blue	⊖white	● blue	rack	+	25/300
227270-N		no	natural	🔵 blue	⊖white	● blue	rack	+	25 / 250
227261-TRI		no	○natural	● blue	⊖white	● blue	triple packed	+	5/250
227285		no	 natural 	⊖white	⊖white	● blue	bag	+	20/500
227281		no	○ natural	⊖white	⊖white	● blue	rack	+	25/300
227283	light protection tube	no	● brown	● blue	○white	● blue	rack	+	25/300
227280	light protection tube	no	● brown	● blue	⊖white	● blue	bag	+	20/500

/ Please contact your local distribution partner for the availability of 227261-N / 227270-N or 227261 / 227270.

CELLreactor

15 ml and 50 ml polypropylene tube with filter screw cap

- / For cultivation of suspension cells and expansion of aerobic microorganisms
- / Facilitates a high number of parallel experiments
- 1 Maximal sterility and excellent gas exchange
- Conical tube design and in-tube harvest 1

STERILE	FREE OF detectable DNase	FREE OF detectable human DNA	FREE OF detectable RNase	cytotoxic	yyrogenic

Graduation: yes, Writing field: yes, Raw material: PP, Bottom shape: conical, Cap design: filter screw cap, Sterile: +

ltem no.	Height	ø	Cap colour	Working volume	Nominal volume	Sterile	Qty. inner / outer
188241	120 mm	17 mm	● blue	1 ml - 5 ml	15 ml	+	20/500
227245	115 mm	30 mm	● blue	1 ml - 35 ml	50 ml	+	20/500

/ Application Note: Cultivation of Suspension and Hybridoma Cells in CELLSTAR® CELLreactor Tubes (F073918)

/ Application Note: Superior protein yields in suspension CHO cells using FectoPROTM-mediated transient transfection in CELLSTAR® CELLreactor(F073926)



Tubes with closures Polystyrene

- / High transparency
- / Available with screw cap or bayonet cap in blue / black / white
- 1 With or without skirt
- / In bulk or rack packaging

Raw	material:	PS

ltem no.	Height	Ø	Support skirt	Gra- dua- tion	Writing field	Bottom shape	Cap colour	Working volume	Nominal volume	Cap design	Sterile	Qty. inner / outer
164180	100 mm	16.8 mm	yes	-	no	conical	⊖white	≤12 ml	12 ml	bayonet cap		1.300 / 1.300
164161	100 mm	16.8 mm	yes	-	no	conical	● blue	≤12 ml	12 ml	bayonet cap	+	25 / 1.000
163177	100 mm	17 mm	no	-	no	round	● black	≤12 ml	12 ml	screw cap		900 / 900
188161	120 mm	17 mm	no	yes	yes	conical	● blue	≤14 ml	15 ml	screw cap	+	50/500

Tubes / Multipurpose Beakers

Tubes with closures

ltem no.	Height	Ø	Support skirt	Gra- dua- tion	Writing field	Bottom shape	Cap colour	Working volume	Nominal volume	Cap design	Sterile	Qty. inner / outer
188171	120 mm	17 mm	no	yes	yes	conical	● blue	≤14 ml	15 ml	screw cap	+	100 / 1.000
186171	120 mm	17 mm	no	-	no	round	● blue	≤15 ml	15 ml	screw cap	+	100 / 1.000

/ Item no. 163177 is also available as polypropylene version with white screw cap (item no. 163270).



Tube Two-position Cap

The two-position cap enables ventilation or an airtight closure of the tube, depending on the position of the stopper.

Bottom shape: round, Cap design: Two-position Cap, Sterile: +

ltem no.	Height	Ø	Graduation	Writing field	Raw material	Graduation colour	Working volume	Nominal volume	Sterile	Qty. inner / outer
115261	75 mm	12 mm	yes	no	PP		≤4 ml	5 ml	+	1/1.000
115262	75 mm	12 mm	yes	no	PP		≤4 ml	5 ml	+	25/2.000
120161	75 mm	12.4 mm	-	no	PS	● blue	≤4 ml	4.5 ml	+	1/1.000
120180	75 mm	12.4 mm	-	no	PS	● blue	≤4 ml	4.5 ml	+	25/2.000
187261	95 mm	18 mm	yes	yes	PP		≤12 ml	14 ml	+	1/800
187262	95 mm	18 mm	yes	yes	PP		≤12 ml	14 ml	+	25 / 1.000
191161	95 mm	18 mm	-	no	PS		≤12.5 ml	14 ml	+	1/750
191180	95 mm	18 mm	-	no	PS		≤12.5 ml	14 ml	+	25 / 1.000

Separation Tubes





 For further information, please refer to our website: www.gbo.com



SEPARATION TUBES

Different separation techniques can be used to enrich certain particles (DNA, RNA, proteins, cells etc.)specifically from complex biological mixtures such as cell and tissue homogenates, blood or urine, so that they can then be selectively investigated. The separation of cells by density gradient centrifugation has proven to be the most often used method.

Leucosep has been developed for optimal separation of lymphocytes and peripheral mononuclear cells (so-called PBMCs) from human whole blood and bone marrow by means of density gradient centrifugation. The key feature of Leucosep is the porous barrier incorporated into the centrifuge tube made of highly translucent polypropylene.

OncoQuick[®] is a simple-to-use, rapid and efficient system for the enrichment of circulating tumour cells that are released into the blood by a solid epithelial tumour or malignant melanoma. OncoQuick[®] combines the advantages of cell separation by density gradient centrifugation with recovery rates that are comparable with immunobead methods.

- / Leucosep for the separation of lymphocytes/ mononuclear cells from blood/bone marrow
- OncoQuick[®] for the enrichment of disseminated, circulating tumour cells from peripheral blood



Leucosep 12 ml and 50 ml

Efficient separation of lymphocytes and mononuclear cells from peripheral blood and bone marrow.

- / Easy to fill
- / No re-contamination with unwanted red blood cells
- / PBMC isolation from whole blood in 15 min

Type of sample: blood

ltem no.	Separation medium	Bottom shape	Sample volume	Sterile	Qty. inner / outer
163288	pre-filled with Leucosep separation medium	round	3 - 8 ml		50/500
163289		round	3 - 8 ml		50/500
163290		round	3 - 8 ml	+	50/500
227288	pre-filled with Leucosep separation medium	conical	15 - 30 ml		25/250
227289		conical	15 - 30 ml		25/300
227290		conical	15 - 30 ml	+	25/300

/ For IFU please refer to our website: www.gbo.com



OncoQuick[®]

Enrichment of disseminated, circulating tumour cells from peripheral blood.

- / Time request approx.45 minutes
- / Reproducible recovery: > 70 %
- / No additional laboratory equipment required
- / Tubes are pre-filled with separation medium

Sample volume:	15 - 30 ml,	Type of sample: blood
----------------	-------------	-----------------------

ltem no.	Cap colour	Qty. inner / outer
227255	● blue	1/1
227250	● blue	10 / 10

/ For IFU please refer to our website: www.gbo.com

Multipurpose Containers / Beakers



MULTIPURPOSE CONTAINERS / BEAKERS

Multipurpose containers or beakers can be used for a variety of different applications. They can be applied universally for academic and non-human medical purposes. Multipurpose containers are made of polystyrene or polypropylene and are available in different sizes. They feature either plastic or metal caps and can be supplied with or without plain or printed label.

Containers for plant culture are made of a very clear material which ensures maximum light transmission and thus rapid and successful growth of plant cultures. These culture containers are not only suitable for the proliferation of plant cultures but can also be used as transport containers and are available with or without lids. Our drosophila containers are ideally suited for the cultivation of Drosophila melanogaster. The bottom part of the container is made of polystyrene. Drosophila containers can be supplied with a separately orderable ceaprene stopper. This stopper is gas-permeable and made of water-repellent material.

- Multipurpose containers in polystyrene or polypropylene
- / Polystyrene containers for plant culture
- / Polystyrene drosophila containers



Multipurpose Containers Polystyrene

- / Manufactured from crystal clear polystyrene
- / Available in different sizes
- / Can be used universally for academic and non-human medical purposes
- / With or without plain or printed label
- / Plastic or metal cap

ltem no.	Feature	Height	Ø	Sup- port skirt	Bottom shape	Cap colour	Working volume	No- minal volume	Cap material	Ste- rile	Qty. inner / outer
201150		91 mm	25 mm	yes	conical	\bigcirc white	≤23 ml	30 ml	plastics		400/400
201170		91 mm	25 mm	yes	conical	⊖white	≤23 ml	30 ml	plastics	+	400/400
201152	with plain label	91 mm	25 mm	yes	conical	⊖white	≤23 ml	30 ml	plastics		400/400
201172	with plain label	91 mm	25 mm	yes	conical	○white	≤23 ml	30 ml	plastics	+	400/400
224170		77 mm	49 mm			⊙silver	≤80 ml	100 ml	metal		20/160
225170		115 mm	49 mm			 silver 	≤150 ml	150 ml	metal		20/120
225180	with plain label	115 mm	49 mm			silver	≤150 ml	150 ml	metal		20 / 120





Multipurpose Beaker Polypropylene

- / Can be used universally for non human medical purposes
- / Sterile and non-sterile

Height: 70 mm, Ø: 55 mm, Graduation: yes, Working volume: ≤120 ml, Nominal volume: 120 ml, Cap design: screw cap

ltem no.	Feature	Product colour	Cap colour	Sterile	Qty. inner / outer
724410		⊖natural	⊖ yellow	+	300 / 300
724411		natural	○white		300/300
724412		○natural	⊖white	+	300/300
724413	Tamper proof label	natural	○white	+	300/300

Tubes / Multipurpose Beakers

Multipurpose Containers / Beakers

ltem no.	Feature	Product colour	Cap colour	Sterile	Qty. inner / outer
724414		⊖natural	● red	+	300 / 300

/ Item No., lot number and expiry date are printed on the screw cap of the beaker to provide additional information and improve traceability



Containers for Plant Cultures Polystyrene

The use of a very clear material ensures maximum light transmission and thus rapid growth. These culture containers are not only suitable for the proliferation of plant cultures but can also be used as transport containers.

Height: 100 mm, Raw material: PS

ltem no.	Description	Ø	Working volume	Nominal volume	Cap design	Sterile	Qty. inner / outer
960161	container	53 mm	≤150 ml	175 ml	pull cap	+	4/300
968177	container, bottom part	68 mm	≤300 ml	330 ml			192 / 192

/ Also available with lid as sterile version.




Drosophila Containers

- / Ideally suited for the cultivation of Drosophila melanogaster
- / Choice of different sizes
- / Bottom part of container made of polystyrene

|--|

ltem no.	Height	Ø	Working volume	Nominal volume	Qty. inner / outer
205101	64 mm	27 mm		28 ml	1.500 / 1.500
217101	82 mm	36 mm		68 ml	605/605
960177	100 mm	53 mm	≤150 ml	175 ml	315 / 315

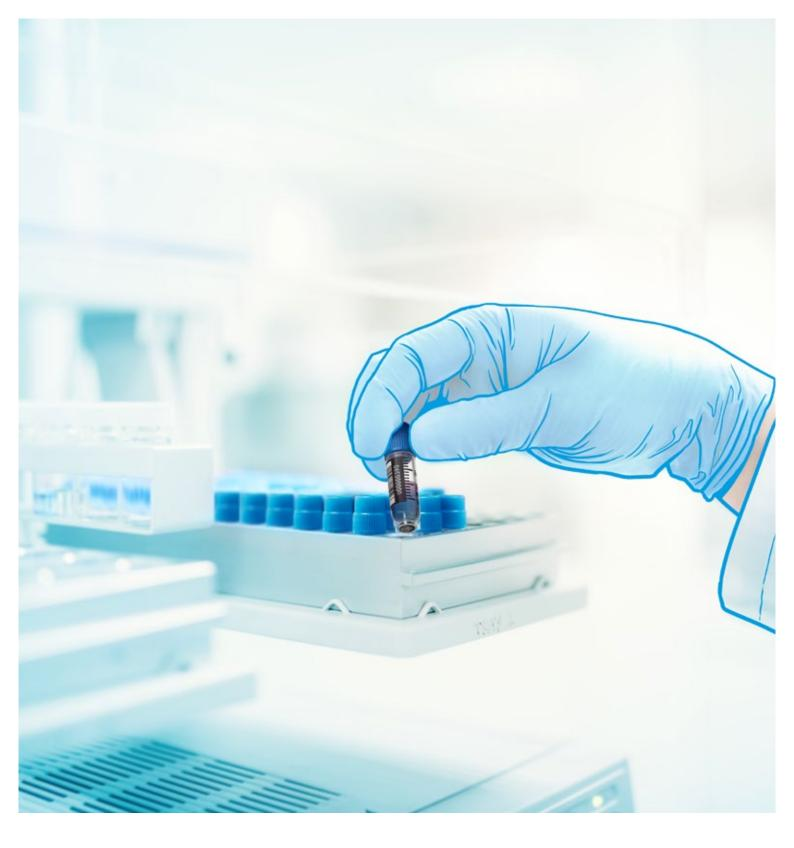
/ Can be supplied with a separately orderable ceaprene stopper. This stopper is gas-permeable and made of water-repellent material.



Ceaprene stopper

- / Gas-permeable
- / Made of water-repellent material

ltem no.	Suitable for tubes Ø	Qty. inner / outer
354070	27 mm	- /1.500
330070	36 mm	-/605
332070	53 mm	- /315



For sample freezing and storage, Greiner Bio-One offers a comprehensive product portfolio including Cryo.s tubes, racks as well as electronic equipment for tube closure and sample tracking. With the brand Cryo.s Greiner Bio-One combines more than 30 years of experience in the manufacturing of cryogenic tubes with latest technology and innovation.

CRYOTECHNICS

/	Cryo.s Cryo Tubes	
	Cryo.s - 1 ml	197
	Cryo.s - 2 ml	198
	Cryo.s - 4 ml	199
	Cryo.s-5ml	200
	Support Rack	200
	Cryo storage box	201
1	Cryo.s with Barcode	
	Cryo.s with Barcode —	
	Preproduced unique codes	203
	Cryo.s with Barcode —	
	Customised Codes	203
	48-way Datamatrix Cryo Rack	204
	81-way Datamatrix Cryo Rack	204
1	Cryo.s Biobanking Tubes	205
	Cryo.s Biobanking Tubes 300 µl	206
	Cryo.s Biobanking Tubes 300 µl	207
	Cryo.s Biobanking Tubes 600 µl	208
	Cryo.s Biobanking Tubes 600 µl	209
	Cryo.s Biobanking Tubes 1000 µl	
	Cryo.s Biobanking Tubes 1000 µl	
	Screw Caps Biobanking Tubes	212
	96-way Datamatrix Cryo Rack	212
	Cryo.s Decapper	213
	Cryo.s Rack Scanner	214



CRYO.S CRYO TUBES

Cryo.s, Cryo.s with datamatrix and linear barcode and Cryo.s biobanking tubes are for storage of tissue, cells, fungi, bacteria, spores, cellular extracts or body fluids at ultralow temperature for research and development purposes as well as in-vitro diagnostics. They must not be stored in the liquid phase of liquid nitrogen, but only in the gas phase above. Cryo.s tubes are not intended for any application in the context of reproductive medicine.

An outstanding feature of all Cryo.s is the utilisation of a USP class VI certified, medical grade polypropylene for tube manufacturing. This material does not release significant amounts of leachables, hence stored samples stay clean and free of contamination. Sterile product versions are sterilised applying an ISO 11137 validated irradiation procedure yielding an SAL level of 10⁻⁶.

The portfolio of Cryo.s tubes includes cryogenic tubes with different volumes, different base forms as well as several cap colours. Cryo.s offer several features for the identification and labelling of individual samples, to include coloured screw caps, a white, scratch-resistant writing area and barcoding options.

- / CE-marked
- / USP class VI certified medical grade polypropylene
- / Sterilised applying an ISO 11137 validated irradiation procedure yielding an SAL level of 10⁻⁶
- / Suited for storage in liquid nitrogen vapour phase (-196 °C)



Cryo.s - 1 ml

- High thermal resistance
- Cryo.s with internal thread have a screw cap with silicone gasket
- Cap inserts item no. 304134 (50 pieces per bag)
- USP class VI certified medical grade polypropylene

Height: 42 mm, Ø: 12.5 mm, Starfoot: yes, Raw material: PP, Bottom shape: conical, Working volume: ≤1.2 ml, Cap design: screw cap, Sterile: +

ltem no.	Barcode	Graduation	Writing field	Cap colour	Thread type	Triple-packed	Sterile	Qty. inner / outer
123261	no	no	no	⊖natural	internal		+	100 / 500
123263	no	yes	yes	○ natural	internal		+	100 / 500
123263-TRI	no	yes	yes	⊖natural	internal	yes	+	10/200
123277	no	yes	yes	● green	internal		+	100 / 500
123278	no	yes	yes	⊖ yellow	internal		+	100 / 500
123279	no	yes	yes	● blue	internal		+	100 / 500
123280	no	yes	yes	• red	internal		+	100 / 500

/ with 150 inserts per case



Cryo.s - 2 ml

- / High thermal resistance
- / Cryo.s with internal thread have a screw cap with silicone gasket
- / Cap inserts item no. 304134 (50 pieces per bag)
- / USP class VI certified medical grade polypropylene

C € 0197	IVD	STERILE	FREE OF detectable	FREE OF detectable	FREE OF detectable	₩ non-	5 non-
			DNase	human DNA	RNase	cytotoxic	pyrogenic

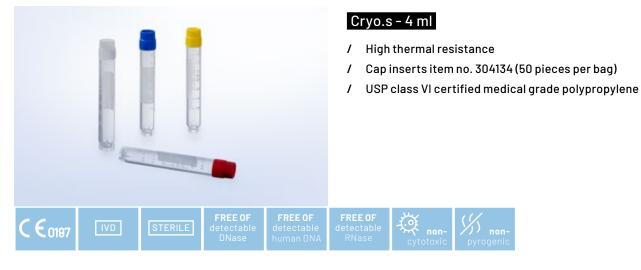
Raw material: PP, Bottom shape: round, Cap design: screw cap, Sterile: +

ltem no.	Height	ø	Star- foot	Bar- code	Gra- dua- tion	Wri- ting field	Cap colour	Working volume	Thread type	Triple- packed	Sterile	Qty. inner / outer
121261	48 mm	12.5 mm	no	no	-	no	⊖natural	≤2 ml	internal		+	100/500
121263	48 mm	12.5 mm	no	no	yes	yes	⊖ natural	≤2 ml	internal		+	100/500
121277	48 mm	12.5 mm	no	no	yes	yes	● green	≤2 ml	internal		+	100/500
121278	48 mm	12.5 mm	no	no	yes	yes	⊖ yellow	≤2 ml	internal		+	100/500
121279	48 mm	12.5 mm	no	no	yes	yes	lue	≤2 ml	internal		+	100/500
121280	48 mm	12.5 mm	no	no	yes	yes	● red	≤2 ml	internal		+	100/500
122261	48 mm	12.5 mm	yes	no	-	no	⊖natural	≤2 ml	internal		+	100/500
122263	48 mm	12.5 mm	yes	no	yes	yes	⊖ natural	≤2 ml	internal		+	100/500
122263-TRI	48 mm	12.5 mm	yes	no	yes	yes	⊖natural	≤2 ml	internal	yes	+	10 / 200
122277	48 mm	12.5 mm	yes	no	yes	yes	● green	≤2 ml	internal		+	100/500
122278	48 mm	12.5 mm	yes	no	yes	yes	⊖ yellow	≤2 ml	internal		+	100 / 500
122279	48 mm	12.5 mm	yes	no	yes	yes	● blue	≤2 ml	internal		+	100/500
122280	48 mm	12.5 mm	yes	no	yes	yes	● red	≤2 ml	internal		+	100/500
126261	47 mm	12.4 mm	yes	no	-	no	⊖ natural	≤2.2 ml	external		+	100 / 500
126263	47 mm	12.4 mm	yes	no	yes	yes	⊖natural	≤2.2 ml	external		+	100 / 500
126263-TRI	47 mm	12.4 mm	yes	no	yes	yes	⊖ natural	≤2.2 ml	external	yes	+	10/200

Cryo.s Cryo Tubes

ltem no.	Height	Ø	Star- foot	Bar- code	Gra- dua- tion	Wri- ting field	Cap colour	Working volume	Thread type	Triple- packed	Sterile	Qty. inner / outer
126277	47 mm	12.4 mm	yes	no	yes	yes	● green	≤2.2 ml	external		+	100 / 500
126278	47 mm	12.4 mm	yes	no	yes	yes	⊖ yellow	≤2.2 ml	external		+	100/500
126279	47 mm	12.4 mm	yes	no	yes	yes	o blue	≤2.2 ml	external		+	100/500
126280	47 mm	12.4 mm	yes	no	yes	yes	• red	≤2.2 ml	external		+	100/500

/ with 150 inserts per case



Description: Cryo.s 4 ml, Height: 83 mm, Ø: 12.4 mm, Starfoot: yes, Raw material: PP, Bottom shape: round, Working volume: ≤4 ml, Cap design: screw cap, Sterile: +

ltem no.	Barcode	Graduation	Writing field	Cap colour	Thread type	Sterile	Qty. inner / outer
127261	no	no	no	⊖natural	external	+	50/300
127263	no	yes	yes	natural	external	+	50/300
127277	no	yes	yes	● green	external	+	50/300
127278	no	yes	yes	⊖yellow	external	+	50/300
127279	no	yes	yes	● blue	external	+	50/300
127280	no	yes	yes	● red	external	+	50/300

/ with 100 inserts per case



Cryo.s - 5 ml

- High thermal resistance
- Cryo.s with internal thread have a screw cap with silicone gasket
- Cap inserts item no. 304134 (50 pieces per bag)
- / USP class VI certified medical grade polypropylene

Description: Cryo.s 5 ml, Height: 86 mm, Ø: 12.5 mm, Starfoot: no, Raw material: PP, Bottom shape: round, Working volume: ≤4.5 ml, Cap design: screw cap, Sterile: +

ltem no.	Barcode	Graduation	Writing field	Cap colour	Thread type	Sterile	Qty. inner / outer
124261	no	-	no	⊖natural	internal	+	50/300
124263	no	yes	yes	natural	internal	+	50/300
124273	no	yes	yes	• red	internal	+	50/300
124275	no	yes	yes	● green	internal	+	50/300
124276	no	yes	yes	⊖ yellow	internal	+	50/300
124274	no	yes	yes	blue	internal	+	50/300

/ with 100 inserts per case



Support Rack

- 1 Suitable for Cryo.s with starfoot base (Item No. 122XXX, 123XXX, 126XXX, 127XXX)
- Improved handling since the tubes can be opened 1 with one hand
- Rubber base to prevent slipping 1
- Offers space for up to 40 Cryo.s 1

Description: support rack for one-hand operation, Height: 22 mm, Length: 200 mm, Width: 100 mm, Raw material: PC

ltem no.	Rack colour	Qty. inner / outer
802501	● blue	1/50



Cryo storage box

The box material polypropylene is very temperature and shock resistant, thus allowing storage temperatures as low as -90 °C.

- / Holds 81 Cryo.s sample tubes
- / Transparent lid for optimum visibility of box content

Description: Cryo storage box, Height: 51 mm, Length: 126.5 mm, Width: 126.5 mm, Raw material: PP

ltem no.	Rack colour	Qty. inner / outer
802202	○ natural	5/20
802203	• red	5/20
802204	● blue	5/20
802206	⊖ yellow	5/20
802225	●green	5/20

/ The indicated height refers to the Cryo Storage Box filled with 2 ml Cryo.s and covered with a lid.





 For further information, please refer to our website: www.gbo.com



CRYO.S WITH BARCODE

Cryo.s, Cryo.s with datamatrix and linear barcode and Cryo.s biobanking tubes are for storage of tissue, cells, fungi, bacteria, spores, cellular extracts or body fluids at ultra-low temperature for research and development purposes as well as in-vitro diagnostics. They must not be stored in the liquid phase of liquid nitrogen, but only in the gas phase above. Cryo.s tubes are not intended for any application in the context of reproductive medicine.

With Cryo.s with Datamatrix and the accessory racks in 48-way and 81-way formats, Greiner Bio-One expands its portfolioby optimum solutions for semiautomated and automated sample handling and storage.

- / Datamatrix code ECC200 on the tube bottom with reliable Reed-Solomon error correction
- / Linear barcode type 128 with plain text on the tube side
- Application of barcodes and datamatrix codes by means of innovative laser technology
- / 100 % controlled code readability
- / Suited for storage in liquid nitrogen vapour phase (-196 °C)
- Coded tubes are suitable for airfreight (IATA conformity)



Cryo.s with Barcode

Preproduced unique codes

- / Pre-produced unique datamatrix code ECC 200 with 14 x 14 dots on tube bottom, additional linear barcode type 128 with human readable text on tube
- / Highest code resistance against chemicals, mechanical stress and extremely low storage temperatures (down to -196 °C)

	detectable d	FREE OF detectable numan DNA	FREE OF detectable RNase	cytotoxic	yrogenic
--	--------------	------------------------------------	--------------------------------	-----------	----------

Starfoot: yes, Barcode type: linear barcode and datamatrix code, Raw material: PP, Cap design: screw cap, Sterile: +

ltem no.	Height	Ø	Barcode	Bottom shape	Cap colour	Working volume	Thread type	Sterile	Qty. inner / outer
123263-2DG	42 mm	12.5 mm	yes	conical	⊖natural	≤1.2 ml	internal	+	100 / 500
122263-2DG	48 mm	12.5 mm	yes	round	○ natural	≤2 ml	internal	+	100/500
126263-2DG	47 mm	12.4 mm	yes	round	\bigcirc natural	≤2.2 ml	external	+	100 / 500
127263-2DG	83 mm	12.4 mm	yes	round	natural	≤4 ml	external	+	50/300

/ Other screw cap colours on request.



Cryo.s with Barcode – Customised Codes

- / Customised datamatrix code ECC 200 with 14 x 14 dots on tube bottom, additional customised linear barcode type 128 with human readable text on tube
- / Highest code resistance against chemicals, mechanical stress and extremely low storage temperatures (down to -196 °C)

Starfoot: yes, Barcode type: linear barcode and datamatrix code, Raw material: PP, Cap design: screw cap, Sterile: +

ltem no.	Height	Ø	Barcode	Bottom shape	Cap colour	Working volume	Nominal volume	Thread type	Sterile	Qty. inner / outer
123263-2D3	42 mm	12.5 mm	yes	conical	⊖natural	≤1.2 ml	1 ml	internal	+	100 / 500
122263-2D3	48 mm	12.5 mm	yes	round	🔵 natural	≤2 ml	2 ml	internal	+	100 / 500
126263-2D1	47 mm	12.4 mm	yes	round	⊖natural	≤2.2 ml	2 ml	external	+	100 / 500

Cryo.s with Barcode

ltem no.	Height	Ø	Barcode	Bottom shape	Cap colour	Working volume	Nominal volume	Thread type	Sterile	Qty. inner / outer
127263-2D1	83 mm	12.4 mm	yes	round	🔵 natural	≤4 ml	4 ml	external	+	50/300

/ Custom barcode orders have a minimum order quantity of 10,000 tubes per order and request.

- / Other screw cap colours on request.
- / Barcodes to be specified in order form F071004.



48-way Datamatrix Cryo Rack

- / SLAS-standard format
- / Automation compatible
- / Suitable for storage in vapour phase above liquid nitrogen
- / Barcoded versions on request

Length: 85.5 mm, Width: 127.8 mm, Raw material: PP, Lid type: with lid

ltem no.	Description	Height	Barcode	Rack colour	Suitable for Cryo.s	Qty. inner / outer
803202	low rack	52.5 mm	no	● black	1 / 2 ml	-/20
803270	high rack	88.5 mm	no	● black	4 ml	- /15



81-way Datamatrix Cryo Rack

- / Shock-proof and temperature-resistant polycarbonate
- / Stacking feature and rotation stoppers
- / 133 x 133 mm footprint for storage in classic freezer setups
- / Suitable for storage in vapour phase above liquid nitrogen
- / Barcoded versions on request

Length: 132.4 mm, Width: 132.4 mm, Raw material: PC, Lid type: with lid

ltem no.	Description	Height	Rack colour	Suitable for Cryo.s	Qty. inner / outer
802576	low rack	52 mm	● black	1 / 2 ml	1/10
802506	high rack	88.1 mm	● black	4 ml	1/10

- Forum No. 21: Sample Storage Tubes as Quality-Critical Components in Biobanking (F073072)
- You can find more information about this product in our webshop.





CRYO.S BIOBANKING TUBES

With Cryo.s biobanking tubes, Greiner Bio-One offers an ideal solution for the efficient storage of biological samples in large-scale biorepositories.

Cryo.s biobanking tubes are available with working volumes of 235 µl, 580 µl and 975 µl and offered in highly automationfriendly 96-way racks. The innovative design of tubes and racks allows for a very space-efficient storage with up to 30 % better utilisation of storage space in freezers or liquid nitrogen tanks. Cryo.s, Cryo.s with datamatrix and linear barcode and Cryo.s biobanking tubes are for storage of tissue, cells, fungi, bacteria, spores, cellular extracts or body fluids at ultra-low temperature for research and development purposes as well as in-vitro diagnostics. They must not be stored in the liquid phase of liquid nitrogen, but only in the gas phase above. Cryo.s tubes are not intended for any application in the context of reproductive medicine.

- Application of barcodes and datamatrix codes by means of innovative laser technology
- / 100 % controlled code readability
- Coded tubes are suitable for airfreight (IATA conformity)
- / Suited for storage at -20 °C, -80 °C and in vapour phase above liquid nitrogen



Cryo.s Biobanking Tubes sterile 300 µl

- / Pre-produced unique datamatrix code on tube, datamatrix code and linear barcode on rack
- / Height-reduced screw cap conserving up to 30 % freezer space
- / Customised code sequences on request (order form F071003)
- / Sterile

C € 0197	IVD	STERILE	FREE OF detectable DNase		FREE OF detectable RNase	cytotoxic	yrogenic
----------	-----	---------	--------------------------------	--	---------------------------------------	-----------	----------

Height: 18.7 mm, Total rack height: 21.6 mm, Ø: 8.8 mm, Barcode type: datamatrix code, Raw material: PP, Working volume: ≤235 µl, Cap design: screw cap, Sterile: +

ltem no.	Barcode	Cap colour	Thread type	Type of packaging	Sterile	Qty. inner / outer
976561	yes	⊖natural	internal	rack	+	480/960
976566	yes	●green	internal	rack	+	480/960
976565	yes	yellow	internal	rack	+	480/960
976564	yes	blue	internal	rack	+	480/960
976563	yes	• red	internal	rack	+	480/960
976568	yes	pink	internal	rack	+	480/960
976569	yes	brown	internal	rack	+	480/960
976567	yes	black	internal	rack	+	480/960
131263	yes	O natural	internal	bulk	+	480/960

/ Follow the instructions of use provided within each box.



Cryo.s Biobanking Tubes 300 µl

- / Pre-produced unique datamatrix code on tube, datamatrix code and linear barcode on rack
- / Height-reduced screw cap conserving up to 30 % freezer space
- / Customised code sequences on request (order form F071003)



Height: 18.7 mm, Total rack height: 21.6 mm, Ø: 8.8 mm, Barcode type: datamatrix code, Raw material: PP, Working volume: ≤235 µl

ltem no.	Barcode	Cap colour	Cap design	Thread type	Type of packaging	Qty. inner / outer
976570	yes		without screw cap	internal	rack	480/960
976580	yes	natural	screw cap	internal	rack	480/960
976586	yes	● green	screw cap	internal	rack	480/960
976585	yes	<mark>○</mark> yellow	screw cap	internal	rack	480/960
976584	yes	● blue	screw cap	internal	rack	480/960
976583	yes	● red	screw cap	internal	rack	480/960
976588	yes	🔵 pink	screw cap	internal	rack	480/960
976589	yes	brown	screw cap	internal	rack	480/960
976587	yes	● black	screw cap	internal	rack	480/960
131202	yes	Onatural	screw cap	internal	bulk	480/960

/ Follow the instructions of use provided within each box.



Height: 33.3 mm, Total rack height: 36.2 mm, Ø: 8.8 mm, Barcode type: datamatrix code, Raw material: PP, Working volume: ≤580 μl, Cap design: screw cap, Sterile: +

ltem no.	Barcode	Cap colour	Thread type	Type of packaging	Sterile	Qty. inner / outer
977561	yes	⊖natural	internal	rack	+	192 / 960
977566	yes	● green	internal	rack	+	192 / 960
977565	yes	yellow	internal	rack	+	192 / 960
977564	yes	● blue	internal	rack	+	192 / 960
977563	yes	• red	internal	rack	+	192 / 960
977568	yes	pink	internal	rack	+	192 / 960
977569	yes	brown	internal	rack	+	192 / 960
977567	yes	● black	internal	rack	+	192 / 960
132263	yes	⊖natural	internal	bulk	+	192 / 960

/ Follow the instructions of use provided within each box.



Height: 33.3 mm, Total rack height: 36.2 mm, Ø: 8.8 mm, Barcode type: datamatrix code, Raw material: PP, Working volume: ≤580 µl

ltem no.	Barcode	Cap colour	Cap design	Thread type	Type of packaging	Qty. inner / outer
977570	yes		without screw cap	internal	rack	192 / 960
977580	yes	natural	screw cap	internal	rack	192 / 960
977586	yes	● green	screw cap	internal	rack	192 / 960
977585	yes	⊖ yellow	screw cap	internal	rack	192 / 960
977584	yes	● blue	screw cap	internal	rack	192 / 960
977583	yes	● red	screw cap	internal	rack	192 / 960
977588	yes	🔵 pink	screw cap	internal	rack	192 / 960
977589	yes	brown	screw cap	internal	rack	192 / 960
977587	yes	● black	screw cap	internal	rack	192 / 960
132202	yes	Onatural	screw cap	internal	bulk	192 / 960

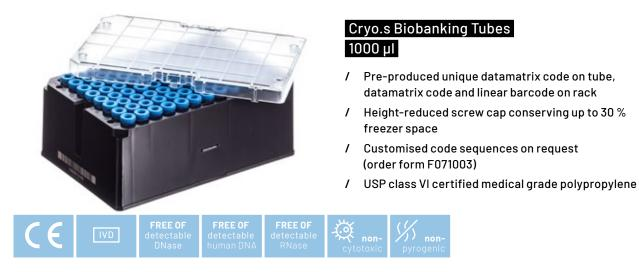
/ Follow the instructions of use provided within each box.



Height: 50.8 mm, Total rack height: 53.9 mm, Ø: 8.8 mm, Barcode type: datamatrix code, Raw material: PP, Working volume: ≤975 μl, Cap design: screw cap, Sterile: +

ltem no.	Barcode	Cap colour	Thread type	Type of packaging	Sterile	Qty. inner / outer
978561	yes	⊖natural	internal	rack	+	192 / 960
978566	yes	●green	internal	rack	+	192 / 960
978565	yes	● yellow	internal	rack	+	192 / 960
978564	yes	● blue	internal	rack	+	192 / 960
978563	yes	●red	internal	rack	+	192 / 960
978568	yes	pink	internal	rack	+	192 / 960
978569	yes	brown	internal	rack	+	192 / 960
978567	yes	● black	internal	rack	+	192 / 960
133263	yes	⊖natural	internal	bulk	+	192 / 960

/ Follow the instructions of use provided within each box.



Height: 50.8 mm, Total rack height: 53.9 mm, Ø: 8.8 mm, Barcode type: datamatrix code, Raw material: PP, Working volume: ≤975 µl

ltem no.	Barcode	Cap colour	Cap design	Thread type	Type of packaging	Qty. inner / outer
978570	yes		without screw cap	internal	rack	192 / 960
978580	yes	natural	screw cap	internal	rack	192 / 960
978586	yes	● green	screw cap	internal	rack	192 / 960
978585	yes	<mark>○</mark> yellow	screw cap	internal	rack	192 / 960
978584	yes	● blue	screw cap	internal	rack	192 / 960
978583	yes	● red	screw cap	internal	rack	192 / 960
978588	yes	🔵 pink	screw cap	internal	rack	192 / 960
978589	yes	brown	screw cap	internal	rack	192 / 960
978587	yes	● black	screw cap	internal	rack	192 / 960
133202	yes	natural	screw cap	internal	bulk	192 / 960

/ Follow the instructions of use provided within each box.



Screw Caps **Biobanking Tubes**

96 screw caps in cap carrier

Non-sterile

Description: 96 screw caps in cap carrier, Raw material: PP, Cap design: screw cap

ltem no.	Barcode	Cap colour	Qty. inner / outer
385270	no	⊖natural	960 / 960
385276	no	● green	960 / 960
385275	no	⊖ yellow	960 / 960
385274	no	blue	960 / 960
385273	no	● red	960 / 960
385278	no	pink	960 / 960
385279	no	brown	960 / 960
385277	no	● black	960 / 960



96-way Datamatrix Cryo Rack

- / Pre-produced unique datamatrix code ECC 200 and linear barcode type 128
- / Made from polycarbonate



Barcode type: linear barcode and datamatrix code, Raw material: PC

ltem no.	Height	Barcode	Rack colour	Suitable for Cryo.s	Qty. inner / outer
976501	19.1 mm	yes	● black	300 µI	5 / 10
977501	33.7 mm	yes	● black	600 µI	2 / 10

2/10

ltem no.	Height	Barcode	Rack colour	Suitable for Cryo.s	Qty. inner / outer

black

yes



51.4 mm

Cryo.s Decapper

The new Cryo.s Decapper enables the precise simultaneous de- and recapping of cryotubes.

1000 µl

- / Individual motors for precise application of defined torque values
- / 6 channel version for 1, 2 and 4 ml Cryo.s in 48 way cryo racks
- 8 channel version for Cryo.s Biobanking Tubes 1
- Docking station 1



978501

Content kit: 1 Decapper, Power supply unit, Docking station with charging function, Quick start guide

ltem no.	Description	Plug	Qty. inner / outer
852076-EU	6-channel decapper	Europe	- /1
852076-UK	6-channel decapper	UK	- /1
852076-NA	6-channel decapper	US	- /1
852076-CN	6-channel decapper	China	- /1
852076-AU	6-channel decapper	Australia / NZ	- /1
852076-JP	6-channel decapper	Japan	- /1
852078-EU	8-channel decapper	Europe	- /1
852078-UK	8-channel decapper	UK	- /1
852078-NA	8-channel decapper	US	- /1
852078-CN	8-channel decapper	China	- /1
852078-AU	8-channel decapper	Australia / NZ	- /1
852078-JP	8-channel decapper	Japan	- /1



Cryo.s Rack Scanner

With the Cryo.s rack scanner, Greiner Bio-One provides an optimum solution for scanning Cryo.s with datamatrix and Cryo.s biobanking tubes in SLAS-standard formatted racks.

- / Single tube scan feature
- / Small footprint
- / 5 year warranty

Height: 7 cm, Length: 31 cm, Width: 19.5 cm, Content kit: 1 scanner, power cable, USB cable, driver, user manual

ltem no.	Description	Plug	Qty. inner / outer
849070	rack scanner EU/UK/Asia edition	Europe	1/1
849050	rack scanner US edition	US	1/1



For the handling and analysis of chemical and biological samples with small or medium volumes, Greiner Bio-One offers a wide range of different analyser cups and reaction vessels with corresponding closures and cuvettes.

REACTION TUBES / ANALYSER CUPS

/	Reaction Tubes Analyser Cups21	8
	Reaction Tubes21	9
	Reaction Tubes 5 ml21	9
	Closures for Reaction Tubes22	0
	Analyser Cups22	0
/	Semi-micro / Macro Cuvette22	1
	Semi-micro / Macro Cuvette22	2



(i)

 For the max. relative centrifugal force (RCF), please refer to the technical appendix.

REACTION TUBES ANALYSER CUPS

Reaction tubes from Greiner Bio-One are available in many different versions. They have a high chemical and temperature resistance and are available from 0.5 ml to 5 ml for small and medium volumes. The reaction tubes are made of high-quality polypropylene and are available with or without lid. The lids of the corresponding vessels are flat and frosted to ensure easy labelling.

Brown reaction tubes have been specially developed for working with light-sensitive sample material. For working with liquid volumes from 1 to 5 ml, Greiner Bio-One offers 5 ml reaction tubes with screw cap or snap cap. The tubes are also made of highly transparent polypropylene and allow contamination-free access when pipetting medium sample volumes. They also have a frosted, writable surface. This ensures reliable sample identification in everyday laboratory work.

Analyser cups are available with conical or flat bottom design and with or without cap. All analyser cups are manufactured of highly transparent polystyrene. The volumes range from 1.7 ml up to 25 ml. We offer analyser cups that are suitable for the analytical systems of Hitachi or Coulter/Hycel.

- / For volumes from 0.5 ml up to 5 ml
- / With or without cap
- / With or without graduation



Reaction Tubes

- / High chemical resistance and temperature tolerance
- / Flat, frosted lids and caps for easy labelling
- / Brown tube for light-sensitive materials

Descrin	tion	reaction	tube
Descrip	000	reaction	lubc

ltem no.	Feature	Support skirt	Graduation	Product colour	Volume range	Caps attached	Cap design	Qty. inner / outer
667201	Vitatron		-	○natural	≤0.5 ml	yes	snap cap	1.000 / 10.000
616201	universal		yes	natural	≤1.5 ml	yes	snap cap	500/4.000
616283	universal		yes	brown	≤1.5 ml	yes	snap cap	500/4.000
623201	universal		yes	natural	≤2 ml	yes	snap cap	500/4.000
716201		no	yes	⊙natural	≤1.5 ml		screw cap	500/5.000
717201		yes	yes	natural	≤1.5 ml		screw cap	500/5.000
722201		yes	yes	⊖natural	≤2 ml		screw cap	500/5.000

/ Coloured versions of item no. 616201 and 623201 as well as sterile versions of all tubes are available on request.



Reaction Tubes 5 ml

5 ml reaction tubes with either a snap cap for fast opening and closing or a screw cap for secure sample storage.

- / Outer diameter and shape similar to 15 ml tube
- / Resealable packaging

Description: reaction tube, Support skirt: no, Graduation: yes, Raw material: PP

ltem no.	Product colour	Cap colour	Caps attached	Cap design	Sterile	Qty. inner / outer
725201	⊖natural	● blue		screw cap		100 / 500
725261	natural	● blue		screw cap	+	50/500

Reaction Tubes / Analyser Cups

Reaction Tubes Analyser Cups

ltem no.	Product colour	Cap colour	Caps attached	Cap design	Sterile	Qty. inner / outer
622201	⊖natural		yes	snap cap		100 / 1.000
622261	natural		yes	snap cap	+	100 / 1.000



Closures for Reaction Tubes

- / Suitable for item no. 716XXX, 717XXX and 722XXX
- / Available in natural, red, blue, green and yellow
- / With gasket

Description: screw cap, Feature: with sealing ring, Suitable for tubes Ø: 12 mm, Cap design: screw cap

ltem no.	Product colour	Qty. inner / outer
366380	○natural	500 / 5.000
366383	● red	500 / 5.000
366384	● blue	500 / 5.000
366385	● green	500 / 5.000
366386	● yellow	500 / 5.000



Analyser Cups

- / For handling and analysis of chemical and biological samples
- / Available for different analytical systems

Description: analyser cup, Raw material: PS, Caps attached: no

ltem no.	Feature	Support skirt	Bottom shape	Volume range	Lid type	Qty. inner / outer
668102	Coulter / Hycel	no	flat	≤25 ml	with lid	250 / 1.250
729101	Hitachi	yes	conical	≤1.7 ml	without lid	250/5.000

Reaction Tubes / Analyser Cups

Semi-micro / Macro Cuvette



SEMI-MICRO / MACRO CUVETTE

- / Available as semi-micro or macro cuvettes
- / Very thin walls for fast and even temperature control
- / Low light scattering and high transmission rate
- / Suitable for a wavelength range from 340-900 nm

Cuvettes are used for UV/VIS spectroscopy. Greiner Bio-One offers semi-micro cuvettes with a total volume of 1.6 ml and macro cuvettes with a total volume of 4 ml. Both versions are made of crystal-clear polystyrene and are particularly suitable for enzymatic determinations, as the very thin wall thickness enables fast and even temperature control. Our cuvettes are characterised by their low light scattering combined with a high transmission rate. Semi-micro and macro cuvettes can be used in a wavelength range from 340 nm to 900 nm.



Semi-micro / Macro Cuvette

- / Ideal for enzymatic determinations
- / Manufactured from crystal clear polystyrene
- / Minimal light scatter but high transmission rate
- / Applicable wavelength from 340 to 900 nm

Height: 45 mm, Length: 12.5 mm, Width: 12.5 mm, Pathlength: 10 mm, Raw material: PS

ltem no.	Description	Working volume	Total volume	Qty. inner / outer
613101	semi-micro cuvette	≥0.95 ml	1.6 ml	100 / 1.000
614101	macro cuvette	≥2.5 ml	4 ml	100 / 1.000


/ Cuvettes



PCR (Polymerase Chain Reaction) is an important molecular biological method to determine processes in living organisms at the molecular level or genetic changes in the genetic material. It is used for the detection of diseases and parentage relationships as well as in forensics.

MOLECULAR BIOLOGY

/	Sapphire PCR Tubes	226
	PCR Tubes	227
	PCR 8-Tube Strips	228
	Sapphire PCR 8-Cap Strips	229
/	Sapphire PCR Microplates	230
	96 Well PCR Microplates	231
	384 Well PCR Microplates	231



i

 For standard reaction tubes please refer to chapter reaction tubes / analyser cups.

SAPPHIRE PCR TUBES

The Sapphire PCR tube portfolio comprises a full range of PCR reaction tubes (0.2 ml and 0.5 ml) as well as PCR 8-tube strips and the matching 8-cap strips.

The thin wall construction optimises the heat transfer from the block to the reaction solution. PCR tubes with flat caps are suitable for real-time / quantitative PCR and have frosted caps for easy labelling.

The classical Sapphire PCR 8-tube strips are also available

with individually attached caps. The angular attached domed or flat caps can be closed and opened individually minimising the risk of cross contamination. Moreover, individual closing and opening helps to avoid pipetting errors and facilitates sample processing.

PCR 8-tube strips are also available as **low profile tubes** with a well volume of 0.1 ml ideal for FAST, standard and real-time PCR supporting the reduction of cycle time without compromises in accuracy and efficiency.

- Manufactured out of medical-grade polypropylene without interfering additives
- / Thin-walled for efficient heat transfer during amplification
- / Comprehensive thermal cycler compatibility



PCR Tubes

Tubes with flat caps are suitable for realtime/ quantitative PCR and have frosted caps for easy labelling.

/ Packaging labelled with product symbols


Descriptic	n: PCR tube	e, Raw mate	rial: PP
		,	

ltem no.	Product colour	Volume	Volume range	Caps attached	Cap design	Lidtype	Qty. inner / outer
671201	natural	0.2 ml	≤0.2 ml	yes	individually attached	domed	1.000 / 10.000
671273	• red	0.2 ml	≤0.2 ml	yes	individually attached	domed	1.000 / 10.000
671274	● blue	0.2 ml	≤0.2 ml	yes	individually attached	domed	1.000 / 10.000
671275	●green	0.2 ml	≤0.2 ml	yes	individually attached	domed	1.000 / 10.000
671276	<mark>●</mark> yellow	0.2 ml	≤0.2 ml	yes	individually attached	domed	1.000 / 10.000
671277	● violet	0.2 ml	≤0.2 ml	yes	individually attached	domed	1.000 / 10.000
671281	assorted	0.2 ml	≤0.2 ml	yes	individually attached	domed	1.000 / 10.000
683201	⊖ natural	0.2 ml	≤0.2 ml	yes	individually attached	flat	1.000 / 10.000
683273	● red	0.2 ml	≤0.2 ml	yes	individually attached	flat	1.000 / 10.000
683274	● blue	0.2 ml	≤0.2 ml	yes	individually attached	flat	1.000 / 10.000
683275	●green	0.2 ml	≤0.2 ml	yes	individually attached	flat	1.000 / 10.000
683276	<mark>○</mark> yellow	0.2 ml	≤0.2 ml	yes	individually attached	flat	1.000 / 10.000
683277	● violet	0.2 ml	≤0.2 ml	yes	individually attached	flat	1.000 / 10.000
683271	assorted	0.2 ml	≤0.2 ml	yes	individually attached	flat	1.000 / 10.000
682201	⊖natural	0.5 ml	≤0.5 ml	yes	individually attached	flat	1.000 / 10.000
682273	● red	0.5 ml	≤0.5 ml	yes	individually attached	flat	1.000 / 10.000
682274	● blue	0.5 ml	≤0.5 ml	yes	individually attached	flat	1.000 / 10.000

Sapphire PCR Tubes

ltem no.	Product colour	Volume	Volume range	Caps attached	Cap design	Lid type	Qty. inner / outer
682275	●green	0.5 ml	≤0.5 ml	yes	individually attached	flat	1.000 / 10.000
682276	<mark>●</mark> yellow	0.5 ml	≤0.5 ml	yes	individually attached	flat	1.000 / 10.000
682277	● violet	0.5 ml	≤0.5 ml	yes	individually attached	flat	1.000 / 10.000
682281	assorted	0.5 ml	≤0.5 ml	yes	individually attached	flat	1.000 / 10.000
684201	natural	0.2 ml	≤0.2 ml	no		without lid	1.000 / 10.000

 ${\it I}$ $\,$ Assorted colour contains the following colours: red, blue, green, yellow, violet




PCR 8-Tube Strips

- / Thin wall for optimal heat transfer
- / Low evaporation rate in PCR
- / Also available with individually attached caps or as low-profile version
- / Packaging labelled with product symbols

ltem no.	Feature	Product colour	Volume range	Caps attached	Cap design	Lid type	Qty. inner / outer
673210		○natural	≤0.2 ml	no	separate cap strip		125 / 1.250
673273		● red	≤0.2 ml	no	separate cap strip		125 / 1.250
673274		🔵 blue	≤0.2 ml	no	separate cap strip		125 / 1.250
673275		● green	≤0.2 ml	no	separate cap strip		125 / 1.250
673276		⊖ yellow	≤0.2 ml	no	separate cap strip		125 / 1.250
673277		• violet	≤0.2 ml	no	separate cap strip		125 / 1.250
673271		assorted	≤0.2 ml	no	separate cap strip		125 / 1.250
671221	low profile	natural	≤0.1 ml	yes	individually attached	flat	120 / 1.200
608281		⊙natural	≤0.2 ml	yes	individually attached	flat	120 / 1.200
673281	low profile	natural	≤0.1 ml	no	separate cap strip	flat	125 / 1.250
673283	breakable	⊖natural	≤0.2 ml	yes	individually attached	domed	120 / 1.200

Description: PCR 8-Tube Strips, Raw material: PP

/ Assorted colour contains the following colours: red, blue, green, yellow, violet




Sapphire PCR 8-Cap Strips

- Real-time PCR cap strips (Item No. 373250) have a flat lid and are made of highly transparent polypropylene
- / These are ideal for real-time PCR applications and are compatible with most real-time PCR devices

Description: 8-cap strips, Raw m	aterial: PP	'

ltem no.	Feature	Product colour	Qty. inner / outer
373270		○ natural	125 / 1.250
373273		● red	125 / 1.250
373274		● blue	125 / 1.250
373275		●green	125 / 1.250
373276		⊖ yellow	125 / 1.250
373277		● violet	125 / 1.250
373281		assorted	125 / 1.250
373250	for RT PCR	natural	125 / 1.250

/ Assorted colour contains the following colours: red, blue, green, yellow, violet




SAPPHIRE PCR MICROPLATES

The use of the 96 well format allows the scale up of basic PCR work, while the 384 well format is ideal for high-throughput screening projects.

All microplates are made of thinwalled polypropylene. This optimises the heat transfer from the thermoblock to the reaction solution. Our heat-resistant sealers AMPLIseal, VIEWseal and SILVERseal are ideal for sealing the microplates during PCR, and the 96 well microplate may also be sealed with 8-cap strips.

- / Available in 96 well and 384 well format
- / Ultra-thin polypropylene for optimal heat transfer
- / Sealable with sealers SILVERseal, VIEWseal and AMPLIseal



96 Well PCR Microplates

- / Without skirt, half-skirt and full-skirt
- / Alphanumeric printing for rapid sample identification
- / Sealable with sealers SILVERseal , VIEWseal and AMPLIseal or with compatible 8-cap strips
- / Low profile microplate for reduced sample volume and cycle time

Well format: 96, Raw material: PP

ltem no.	Feature	Skirt	Product colour	Colour alphanume- ric code	Well volume, max	Qty. inner / outer
652201		without skirt	○natural	● black	0.2 ml	10 / 100
652250	flat, universal	without skirt	natural	● black	0.2 ml	10 / 100
652210	low profile	without skirt	○natural	● black	0.1 ml	10 / 100
669285	suitable for LightCyc- ler®	half-skirt	○white	● black	0.2 ml	10 / 100
652290	suitable for ABI	half-skirt	⊖natural	● black	0.2 ml	10 / 100
652260	ABI design	half-skirt	natural	● black	0.2 ml	10 / 100
652270		yes	⊖natural	● black	0.2 ml	10 / 100



384 Well PCR Microplates

- / Thin wall for optimal heat transfer
- / Alphanumeric well coding
- / Sealable with sealers SILVERseal , VIEWseal and AMPLIseal
- / White and black microplate versions are available on request

Well format: 384, Skirt: yes, Raw material: PP, Total volume (well): 25 µl

ltem no.	Feature	Product colour	Colour alphanumeric code	Qty. inner / outer
785290	suitable for ABI	⊖natural	● blue	15 / 60
785285	suitable for LightCycler®	○white	● black	50 / 100



To achieve consistent, reproducible results when handling liquids in the laboratory, reliable dispensers and pipette tips are essential. With high quality materials and pipetting solutions, maximum precision can be achieved while reducing the consumption of reagents and time. Comfortable and fatigue-free working is also crucial for everyday laboratory life.

LIQUID HANDLING

/	Sapphire Pipettes	. 234
	Single-Channel Pipettes	235
	Multi-Channel Pipettes	235
	Pipette Carrousel	236
1	Sapphire Pipette Tips	237
	Pipette Tips 10 μl	
	Pipette Tips 10 μl extended	
	Filter Tips 20 µl	
	Filter Tips 100 µl	240
	Pipette Tips 200 µl	241
	Pipette Tips 300 µl	242
	Pipette Tips 1000 μl	243
	Pipette Tips 1250 μl	243
	Racks (unfilled)	244
	Macro Pipette Tip 1-5 ml	245
	Gel-Load Pipette Tips 1-200 µl	245
1	CELLSTAR® Serological Pipettes	. 246
	Serological Pipettes	
	Serological Pipettes Triple-packed	
	Serological Pipettes Special Models	
	MaxiPette	
	Pasteur / Serum Pipettes	249





/ Watch our video:



SAPPHIRE PIPETTES

Sapphire pipettes are a variable volume range of air-displacement pipettes designed and built to deliver optimal performance, ergonomics, and robustness in day-to-day use.

The lightweight design coupled with a state-of-the-art mechanism reduces pipetting forces and makes our pipettes both comfortable and easy-to-use. The contoured body shape allows for a relaxed grip whatever size your hand, and the 3-position tip ejector button makes pipetting comfortable for both left-handed and right-handed users. The colour-coded push button allows for easier identification of the relevant tips. Sapphire pipettes provide an excellent performance within ISO 8655 which is considered the basis for determining the accuracy and precision of air-displacement pipettes. In combination with Sapphire pipette tips they show one of the lowest error tolerances on the market. All Sapphire pipettes are fully autoclavable.

- / Outstanding accuracy and precision
- / Ergonomic design and minimal pipetting forces for a new level of comfort
- / Lightweight, robust and fully autoclavable
- / Digital volume setting
- / Colour-coded for tip identification



Single-Channel Pipettes

- / Light and comfortable design
- / Low pipetting forces for ease of use
- / Digital volume setting
- / Colour-coded for tip identification
- / 5 ml & 10 ml pipettes without ejector lever
- / Fully autoclavable

Description: single-channel pipette

ltem no.	Colour code	Volume range	Qty. inner / outer
89000002	● orange	0.2 - 2 µl	1/1
89000010	● red	1 - 10 µl	1/1
89000020	─ light yellow	2 - 20 µl	1/1
89000100	light orange color_circle	10 - 100 µl	1/1
89000200	● yellow	20 - 200 µl	1/1
89001000	● blue	100 - 1,000 µI	1/1
89000500	● violet	500 - 5,000 µI	1/1
89010000	■ light blue	1000 - 10.000 µI	1/1

/ Spare parts and other accessories available on request



Multi-Channel Pipettes

- / Light and comfortable design
- / Low pipetting forces for ease of use
- / Digital volume setting
- / Colour-coded for tip identification
- / Optimised for use with Greiner Bio-One tips
- / Fully autoclavable

ltem no.	Description Colour code		Volume range	Qty. inner / outer
89000810	8-channel pipette	● red	0.5 - 10 µl	1/1
89000820	8-channel pipette	⊖light yellow	2 - 20 µl	1/1

ltem no.	Description	Colour code	Volume range	Qty. inner / outer
89008200	8-channel pipette	⊖yellow	20 - 200 µl	1/1
89008300	8-channel pipette	●green	20 - 300 µl	1/1
89001210	12-channel pipette	●red	0.5 - 10 µl	1/1
89001220	12-channel pipette	⊖light yellow	2 - 20 µl	1/1
89012200	12-channel pipette	⊖yellow	20 - 200 µl	1/1
89012300	12-channel pipette	●green	20 - 300 µl	1/1

/ Spare parts and other accessories available on request



Pipette Carrousel

- / Holds up to 7 pipettes
- / Robust and space-saving
- / Holds single and multi-channel pipettes

ltem no.	Qty. inner / outer
89000099	1/1



https://www.youtube.com/ watch?v=VMbTjs4sSVY



- / Fully automated production and packaging
- / Universal fit for all common pipettes
- / Tips (without filter) and racks are autoclavable
- / Coloured box inserts for easy volume identification
- / Low retention surface properties for high recovery rate and maximum precision

We understand that flexibility is critical in terms of modern liquid handling solutions. This is why the Sapphire tips are manufactured in eight different sizes in a volume range from 10 µl to 1250 µl, including an extended length 10 µl tip for the recovery of small sample volumes.

All our tips are made of medi-

cal grade polypropylene and are available as standard, low-retention, filter or low-retention filter tips.

Depending on the format, Sapphire pipette tips are packed in racks, bulk or refill units. Sapphire tips and pipettes when used together provide a fully optimised and harmonised liquid handling solution.



Pipette Tips 10 μl

- / Universal fit for all common pipettes
- / Tips (without filter) and racks are autoclavable
- / Easy-to-read graduation
- / Colour-coded for tip identification

FREE OF detectable DNase FREE OF detectable human DNA	FREE OF detectable RNase	cytotoxic	yrogenic	PCR
--	--------------------------------	-----------	----------	-----

Raw material: PP, Volume range: 0.2 - 10 µl, Nominal volume: 10 µl, Matching rack: 770310

ltem no.	Feature	Product colour	Box insert colour	Type of packaging	Sterile	Qty. inner / outer
771350	standard	 natural 	● red	bag		1.000 / 10.000
771351	standard	natural	● red	rack		960 / 5.760
771352	standard	⊖natural	● red	rack	+	960/5.760
771354	standard	natural	● red	refill		960 / 4.800
771355	standard	⊙natural	● red	refill	+	960/4.800
771361	low retention	natural	● red	rack		960/5.760
771362	low retention	⊙natural	● red	rack	+	960/5.760
771364	low retention	natural	● red	refill		960/4.800
771365	low retention	⊙natural	● red	refill	+	960/4.800
771353	filter	natural	● red	rack	+	960/5.760
771363	low retention filter	⊖natural	● red	rack	+	960/5.760



Pipette Tips 10 µl extended

- / Extended 10 µl tip for better recovery of small sample volumes
- / Universal fit for all common pipettes
- / Tips (without filter) and racks are autoclavable
- / Easy-to-read graduation



Raw material: PP, Volume range: 0.5 - 10 µl, Nominal volume: 10 µl, Matching rack: 770310

ltem no.	Feature	Product colour	Box insert colour	Type of packaging	Sterile	Qty. inner / outer
772350	standard	natural	●red	bag		1.000 / 5.000
772351	standard	natural	● red	rack		960/5.760
772352	standard	⊖natural	●red	rack	+	960/5.760
772354	standard	natural	● red	refill		960/4.800
772355	standard	⊖natural	●red	refill	+	960/4.800
772361	low retention	natural	●red	rack		960/5.760
772362	low retention	⊖natural	●red	rack	+	960/5.760
772364	low retention	natural	●red	refill		960/4.800
772365	low retention	⊖natural	●red	refill	+	960/4.800
772353	filter	natural	● red	rack	+	960/5.760
772363	low retention filter	⊖natural	●red	rack	+	960/5.760



Filter Tips 20 µl

- / Prevent contamination with liquids and aerosols during pipetting
- / filters manufactured without additives
- / Easy-to-read graduation
- / Colour-coded for tip identification



Raw material: PP, Volume range: 2 - 20 µl, Nominal volume: 20 µl, Type of packaging: rack, Sterile: +

ltem no.	Feature	Product colour	Box insert colour	Sterile	Qty. inner / outer
773353	filter	⊖natural	🛑 orange	+	960/5.760
773363	low retention filter	○ natural	🛑 orange	+	960/5.760





- / Prevent contamination with liquids and aerosols during pipetting
- / filters manufactured without additives
- / Easy-to-read graduation
- / Colour-coded for tip identification

STERILE	FREE OF detectable DNase	FREE OF detectable human DNA	FREE OF detectable RNase	cytotoxic	yrogenic	PCR
---------	--------------------------------	------------------------------------	--------------------------------	-----------	----------	-----

Raw material: PP, Volume range: 5 - 100 µl, Nominal volume: 100 µl, Type of packaging: rack, Sterile: +

ltem no.	Feature	Product colour	Box insert colour	Sterile	Qty. inner / outer
774353	filter	⊖natural	🖲 dark yellow	+	960/5.760
774363	low retention filter	Onatural	🖲 dark yellow	+	960/5.760



Pipette Tips 200 µl

- / Universal fit for all common pipettes
- / Tips (without filter) and racks are autoclavable
- / Easy-to-read graduation
- / Colour-coded for tip identification



Raw material: PP, Volume range: 5 - 200 µl, Nominal volume: 200 µl, Matching rack: 770320

ltem no.	Feature	Product colour	Box insert colour	Type of packaging	Sterile	Qty. inner / outer
775350	standard	 natural 	⊖ yellow	bag		1.000 / 15.000
775351	standard	natural	● yellow	rack		960 / 5.760
775352	standard	⊖natural	yellow	rack	+	960 / 5.760
775354	standard	natural	⊖ yellow	refill		960 / 4.800
775355	standard	⊖natural	yellow	refill	+	960/4.800
775361	low retention	natural	⊖ yellow	rack		960/5.760
775362	low retention	⊖natural	yellow	rack	+	960/5.760
775364	low retention	natural	⊖ yellow	refill		960/4.800
775365	low retention	⊖natural	yellow	refill	+	960/4.800
775353	filter	natural	● yellow	rack	+	960 / 5.760
775363	low retention filter	⊖natural	⊖ yellow	rack	+	960 / 5.760



Pipette Tips 300 µl

- / Universal fit for all common pipettes
- / Tips (without filter) and racks are autoclavable
- / Easy-to-read graduation
- / Colour-coded for tip identification

FREE OF detectable DNase	FREE OF detectable human DNA	FREE OF detectable RNase	cytotoxic	yrogenic	PCR
--------------------------------	------------------------------------	--------------------------------	-----------	----------	-----

Raw material: PP, Volume range: 10 - 300 μl, Nominal volume: 300 μl, Matching rack: 770330

ltem no.	Feature	Product colour	Box insert colour	Type of packaging	Sterile	Qty. inner / outer
776350	standard	natural	●green	bag		1.000 / 10.000
776351	standard	natural	●green	rack		960 / 5.760
776352	standard	⊖natural	●green	rack	+	960/5.760
776354	standard	natural	●green	refill		960 / 4.800
776355	standard	⊖natural	●green	refill	+	960/4.800
776361	low retention	natural	● green	rack		960/5.760
776362	low retention	⊖natural	●green	rack	+	960/5.760
776364	low retention	natural	● green	refill		960/4.800
776365	low retention	⊖natural	●green	refill	+	960/4.800
776353	filter	natural	● green	rack	+	960/5.760
776363	low retention filter	⊖natural	● green	rack	+	960/5.760



Pipette Tips 1000 µl

- / Universal fit for all common pipettes
- / Tips (without filter) and racks are autoclavable
- / Easy-to-read graduation
- / Colour-coded for tip identification

FREE OF detectable DNase	FREE OF detectable human DNA	FREE OF detectable RNase	cytotoxic	yrogenic	PCR
--------------------------------	------------------------------------	--------------------------------	-----------	----------	-----

Raw material: PP, Volume range: 50 – 1.000 μl, Nominal volume: 1,000 μl, Matching rack: 770340

ltem no.	Feature	Product colour	Box insert colour	Type of packaging	Sterile	Qty. inner / outer
777350	standard	⊖natural	🔵 blue	bag		1.000 / 5.000
777351	standard	natural	● blue	rack		960/3.840
777352	standard	⊖natural	● blue	rack	+	960/3.840
777354	standard	natural	● blue	refill		960/4.800
777355	standard	⊖natural	● blue	refill	+	960/4.800
777361	low retention	natural	● blue	rack		960/3.840
777362	low retention	⊖natural	● blue	rack	+	960/3.840
777364	low retention	natural	● blue	refill		960/4.800
777365	low retention	⊖natural	lue	refill	+	960/4.800



Pipette Tips 1250 µl

- / Universal fit for all common pipettes
- / Tips (without filter) and racks are autoclavable
- / Easy-to-read graduation
- / Colour-coded for tip identification



Raw material: PP, Volume range: 50 - 1.250 µl, Nominal volume: 1,250 µl, Matching rack: 770340

ltem no.	Feature	Product colour	Box insert colour	Type of packaging	Sterile	Qty. inner / outer
778350	standard	⊖natural	● blue	bag		1.000 / 5.000

Sapphire Pipette Tips

ltem no.	Feature	Product colour	Box insert colour	Type of packaging	Sterile	Qty. inner / outer
778351	standard	natural	● blue	rack		960/3.840
778352	standard	○natural	● blue	rack	+	960/3.840
778354	standard	natural	● blue	refill		960/4.800
778355	standard	⊖natural	● blue	refill	+	960/4.800
778361	low retention	natural	● blue	rack		960/3.840
778362	low retention	⊖natural	● blue	rack	+	960/3.840
778364	low retention	natural	● blue	refill		960/4.800
778365	low retention	⊖natural	● blue	refill	+	960/4.800
778353	filter	natural	● blue	rack	+	960/3.840
778363	low retention filter	⊖natural	● blue	rack	+	960/3.840



Racks (unfilled)

- / Highly transparent and stable
- / Can be autoclaved and reused up to 50 times
- / Stackable and automation-friendly
- / Colour-coded rack inserts for quick volume identification

ltem no.	Description	Feature	Box insert colour	Rack colour	Qty. inner / outer
770310	suitable for 10 µl / 10 µl ext.		● red	natural	10/60
770320	suitable for 200 µl		⊖ yellow	natural	10/60
770330	suitable for 300 µl		● green	⊖natural	10/60
770340	suitable for 1000 µl / 1250 µl		blue	natural	10/40
770370	suitable for 10 - 300 µl	without rack insert		⊖natural	10/60
770380	suitable for 1000 - 1250 µl	without rack insert		natural	10/40



Macro Pipette Tip 1-5 ml

- / Volume range from 1 5 ml
- / Suitable for Gilson® P5000

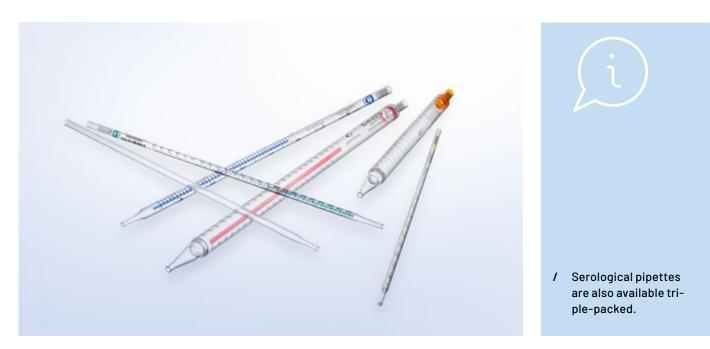
Feature: Macro, Graduation: -, Volume range: 1 - 5 ml

ltem no.	Product colour	Qty. inner / outer
745290	○natural	250/2.500



Volume: 200 μl, Volume range: 1 - 200 μl, Type of packaging: bag

ltem no.	Product colour	Qty. inner / outer
775390	○natural	1.000 / 10.000



CELLSTAR® SEROLOGICAL PIPETTES

Greiner Bio-One offers a wide range of different serological pipettes and transfer pipettes.

The volume capacity of the serological pipettes is increased by a negative graduation. The pipettes are provided with colour codes according to international standards. The use of high-grade polystyrene guarantees maximum clarity. Expiry date and LOT number are printed on each single packaging unit. All pipettes are supplied with a filter for protection against the suction of liquid into the pipetting device. CELLSTAR® serological pipettes are available in three different packaging options: in plastic bulk packs as well as individually wrapped in plastic or paper/plastic, both with peel-off function and additional breakthrough function.

- / Tip design guarantees drop-free pipetting
- / Maximum accuracy
- / High optical clarity
- / Clear, easy to read graduation
- / A coloured vertical Schellbach stripe on 1, 2, 5, 10 and 25 ml pipettes makes it considerably easier to read off the volume
- Colour code according to international standards



Serological Pipettes

- Sterile /
- 1 Increased volume range with negative graduations
- / Lot number and expiry date on each bag
- 1 Filter for protection against suction of liquids into the pipetting device
- / Various packaging options

	FREE OF	FREE OF	FREE OF	<u>ک</u> بېر	11/
STERILE	detectable	detectable human DNA	detectable	fre non-	5) non-
	DNase	numan DNA	RNase	cytotoxic	pyrogenic

Raw material: PS, Sterile: +

ltem no.	Description	Graduation	Nominal volume	Packaging	Type of packaging	Sterile	Qty. inner / outer
604107	1 ml pipette	1/100	1 ml		bulk	+	25 / 1.000
604160	1 ml pipette	1/100	1 ml	plastic / plastic	single-packed	+	100 / 1.000
604181	1 ml pipette	1/100	1 ml	paper / plastic	single-packed	+	100 / 1.000
710107	2 ml pipette	1/100	2 ml		bulk	+	25 / 1.000
710160	2 ml pipette	1/100	2 ml	plastic / plastic	single-packed	+	100 / 1.000
710180	2 ml pipette	1/100	2 ml	paper / plastic	single-packed	+	100 / 1.000
606107	5 ml pipette	1/10	5 ml		bulk	+	25/500
606160	5 ml pipette	1/10	5 ml	plastic / plastic	single-packed	+	50/200
606180	5 ml pipette	1/10	5 ml	paper / plastic	single-packed	+	50/200
607107	10 ml pipette	1/10	10 ml		bulk	+	25/500
607160	10 ml pipette	1/10	10 ml	plastic / plastic	single-packed	+	50/200
607180	10 ml pipette	1/10	10 ml	paper / plastic	single-packed	+	50/200
760107	25 ml pipette	2/10	25 ml		bulk	+	25/200
760160	25 ml pipette	2/10	25 ml	plastic / plastic	single-packed	+	50/200
760180	25 ml pipette	2/10	25 ml	paper / plastic	single-packed	+	50/200
768160	50 ml pipette	1/2	50 ml	plastic / plastic	single-packed	+	20/100
768180	50 ml pipette	1/2	50 ml	paper / plastic	single-packed	+	20/100



Serological Pipettes Triple-packed

1 Sterile

- Increased volume range with negative graduations 1
- Lot number and expiry date on each bag 1
- 1 Filter for protection against suction of liquids into the pipetting device
- Triple-packed 1



Raw material: PS, Packaging: plastic / plastic, Triple-packed: yes, Sterile: +

ltem no.	Description	Graduation	Nominal volume	Sterile	Qty. inner / outer
604160-TRI	1 ml pipette	1/100	1 ml	+	10 / 100
710160-TRI	2 ml pipette	1/100	2 ml	+	10 / 100
606160-TRI	5 ml pipette	1/10	5 ml	+	10/100
607160-TRI	10 ml pipette	1/10	10 ml	+	10 / 100
760160-TRI	25 ml pipette	2/10	25 ml	+	10 / 100
768160-TRI	50 ml pipette	1/2	50 ml	+	10 / 100



- 1 Short-format pipettes (shorties) permit back-saving work
- 2 ml aspiration pipette without plug and graduation 1
- Single-packed 1

STERILE	FREE OF detectable DNase	FREE OF detectable human DNA	FREE OF detectable RNase	cytotoxic	yyrogenic
---------	--------------------------------	------------------------------------	--------------------------------	-----------	-----------

Raw material: P	S, Sterile: +
nan macorian i	5/ 01011101

ltem no.	Description	Feature	Graduation	Nominal volume	Packaging	Sterile	Qty. inner / outer
710183	2 ml aspiration pipette	no plug	-	2 ml	paper / plastic	+	100 / 1.000
606190	5 ml pipette	shorty	1/10	5 ml	plastic / plastic	+	50/200
607190	10 ml pipette	shorty	2/10	10 ml	plastic / plastic	+	50/200





MaxiPette

- / Ergonomic design for easy pipetting
- / Variable speed control
- / Cordless and rechargeable
- / Up to eight hours of continuous operation
- / Compatible with Greiner Bio-One serological pipettes

Description: MaxiPette, Content kit: pipette controller charger benchtop stand extra filter replaceable lithium battery

ltem no.	Qty. inner / outer
847070	1/1

/ Device with US or UK plug available on request




Pasteur / Serum Pipettes

- / Ideally suited for the rapid transfer of liquids
- / Sterile / non-sterile

Length: 153 mm

ltem no.	Description	Graduation	Working volume	Sterile	Qty. inner / outer
700370	pasteur pipette	_	≤0,1 ml		500 / 1.500
700361	pasteur pipette	-	≤0,1 ml	+	25 / 1.000
612301	serum pipette	yes	≤2,5 ml		500 / 1.500
612361	serum pipette	yes	≤2,5 ml	+	1/800
612362	serum pipette	yes	≤2,5 ml	+	25 / 1.000



The Greiner Bio-One portfolio includes small laboratory equipment to match the consumables such as PCR tubes, plates and tubes, in order to provide our customers with comprehensive service, compatibility and highest quality: Mini-centrifuges, Vortex Mixers, Block Heaters, Microplate Centrifuges and ergonomic pipettes are used for modern handling in everyday laboratory work. All from one source - for highest quality requirements.

LAB EQUIPMENT

/	Lab Equipment25	52
	Mini Centrifuge2	53
	Microplate Centrifuge2	53
	Mini Vortex Mixer2	<u>5</u> 4
	Vortex Mixer2	5 4
	Mini Block Heater2	55
	Inserts for Mini Block Heater2!	55





- / For Sapphire MaxiPette pipette controller please refer to chapter Liquid Handling
- / For further information, please refer to our website: www.gbo.com

LAB EQUIPMENT

Greiner Bio-One, a leading provider of labware, completes its product portfolio by compatible lab equipment.

Mini centrifuges are ideal for quick spin-downs of microtubes and PCR tubes. Braking system is activated when the lid is opened, smoothly decelerating to a complete stop in just one second.

The microplate centrifuge allows centrifugation of two plates, even without a lid or seal. Our mini vortex mixer can vortex even the largest samples instantly with its 4 mm orbit and speed of 2800 rpm. Despite its powerful motor, it has a size smaller than 10 x 10 cm, allowing it to fit on even the most crowded bench.

The Mini Bock Heater is the perfect tool for labortory incubations, with its compact construction, broad temperature range and multiple block options.

- / Centrifuges
- / Vortex Mixer
- / Mini Block Heater



Mini Centrifuge

- / Ideal for quick spin-downs of microtubes and PCR tubes
- / Rotor instantly reaches 6,000 rpm
- / Storage compartment for PCR tube rotor
- / Decelerates in just one second
- / Compatible with all Greiner Bio-One PCR and reaction tubes

Feature: capacity 8 x 1.5 / 2.0 ml tubes, 4 x PCR strips (8 x 0.2 ml), 32 x 0.2 ml PCR tubes, Height: 11.4 cm, Length: 11.4 cm, Width: 15 cm, Speed: 6,000 RPM, Operating temperature: 4 - 45 °C, Max. radius: 4.9 cm

ltem no.	Plug	Qty. inner / outer
843070	Europe	- /1
		 Microplate Centrifuge Rapid spin-down of microplates with 2,550 rpm Unique rotor design holds two plates without spillage 50 % smaller than traditional centrifuges Compatible with most Greiner Bio-One microplates

Description: Microplate Centrifuge, Feature: capacity x 96 well microplates, 2 x 96 well PCR microplates, Height: 19.7 cm, Length: 23 cm, Width: 26 cm, Speed: 2,550 RPM, Operating temperature: 4 - 45 °C, Max. radius: 8 cm

ltem no.	Plug	Qty. inner / outer
846070	Europe	- /1

/ Device with US or UK plug available on request



Mini Vortex Mixer

- / Powerful, quiet vortexing for tubes up to 50 ml
- / Instant pressure-activated operation
- / Compact, fits in the palm of your hand
- / Compatible with all Greiner Bio-One tubes

Description: Mini Vortex Mixer, Feature: head: Standard rubber lid for mixing single tubes, Height: 6.6 cm, Length: 9.4 cm, Width: 9.9 cm, Mode: TOUCH Mix, Orbit: 4 mm, Operating temperature: 4 - 45 °C

ltem no.	Plug	Qty. inner / outer
845070	Europe	- /1
/ Device with	US or UK plug available on request	
		 Vortex Mixer Powerful motor for instant vortexing of up to 50 ml tubes Dynamic balance system to minimise noise and vibration Touch or continuous operation Variable speed control from 200 to 3,200 rpm Compatible with all Greiner Bio-One tubes

Description: Vortex Mixer, Feature: head: standard rubber cap single tube, base with four suction cups, Height: 17 cm, Length: 13 cm, Width: 16 cm, Mode: ON (continuous), OFF and TOUCH mix, Orbit: 3 mm, Operating temperature: 4 - 45 °C

ltem no.	Plug	Qty. inner / outer
844070	Europe	-/1

/ Device with US or UK plug available on request

Mini Block Heater

- / Simple touchpad operation
- / Easy-to-read digital display
- / Compact, fits in the palm of your hand
- / Exchangeable blocks for tubes from 0.2 to 50 ml



Description: Mini block heater (without insert), block options, high-grade aluminium, Feature: ambient temperature from 5 - 100 °C, Height: 10 cm, Length: 11.2 cm, Width: 15 cm, Temperature increments: +/- 0.5 °C, Temperature uniformity: 0.2 °C, Temperature incements: 0.1 °C, Operating temperature: 4 - 45 °C

ltem no.	Plug	Qty. inner / outer
848070	Europe	- /1

/ Device with US or UK plug available on request

Inserts for Mini Block Heater

/ Exchangeable blocks for tubes from 0.2 to 50 ml



ltem no.	Feature	Qty. inner / outer
848916	suitable for 15 pcs. 1.5 ml reaction tube, 0.5 ml PCR tube	-/1
848923	suitable for 15 pcs. 1.5 / 2 ml reaction tube, 0.5 ml PCR tube	- /1
848902	suitable for 40 pcs. 0.2 ml PCR tube, PCR 8-tube strip	- /1
848913	suitable for 15 pcs. 4 / 5 ml Cryo.s, 4.5 / 5 / 7 ml tube	-/1
848921	suitable for 15 pcs. 1 / 2 ml Cryo.s, 4 ml tube	1/1

ltem no.	Feature	Qty. inner / outer
848915	suitable for 4 pcs. 15 ml conical tube, 12 / 14 / 20 ml tube	1/1
848950	suitable for 2 pcs. 50 ml conical tube	1/1

Lab Equipment



QUALITY STANDARDS AT GREINER BIO ONE

Greiner Bio-One is certified according to the international standards DIN EN ISO 9001 and EN ISO 13485 for Medical Devices. Since 2013, Greiner Bio-One Frickenhausen (Germany) is also certified according to DIN EN ISO 50001 (systematic energy management).

TECHNICAL APPENDIX

/	General Information for the Lab260 Chemical Resistance of Various Materials260 Chemical Resistance of Various Materials261 Chemical Resistance of Cycloolefins (COC / COP)262
	Chemical Resistance of Polyethylene
	Terephthalate(PET)263
	Capillary Pore Membranes (ThinCert® Cell
	Culture Inserts)263
	Chemical Resistance of Sealers264
	Temperature Stability of Sealers
	Physical Properties of Various Materials265
	Manual Calculation266
	Overview Metric Prefixes267
1	Laboratory Information for
	Microplates
	Well Profiles of 96 Well Microplates268
	Well Profiles of 96 Well ELISA Strip Plates270
1	Laboratory Information for
	Liquid Handling272
	Compatibility for SAPPHIRE Pipette Tips
	and Pipettes272
/	Laboratory Information for PCR

1	Laboratory Information for	
	Centrifugation	280
	Centrifugation - Principle and Calculation	
	of the RCF	280
	(Relative Centrifugal Force)	280
	Alignment Chart	282
	Maximal Centrifuge Capacity of Tubes,	282
	Reaction Tubes and Microplates	282
	Reaction Tubes	282
	Polystyrene Tubes	283
	Polyethylene Tubes	284
	Multiwell Plates	284
	Microplates	284
	Microplates	285
	PCR Plates	285
1	Laboratory Information for Cryo.s	
	Sample Storage	286
	Freezing Protocol	286
	Thawing Protocol	287
1	Laboratory Information for	
	Immunology	288
	Volume-Dependent Wetting of	
	Immunological Products	288
1	Glossary	290

GENERAL INFORMATION FOR THE LAB CHEMICAL RESISTANCE OF VARIOUS MATERIALS

	PS 20 °C	PS 50 °C	PP 20 °C	PP 50 °C	HDPE 20°C	HDPE 50°C	LDPE 20 °C	LDPE 50 °C	PC 20°C	PC 50°C
Acetic acid 10 %	1	1	1	1	1	1	1	1	1	2
Acetic acid 50 %	2	2	1	1	1	1	1	1	1	2
Acetic acid 90 %	4	4	1	2	1	1	1	2	4	4
Acetone	4	4	1	3	1	1	3	3	4	4
Acetonitrile	4	4	3	4	1	1	1	1	4	4
Ammonia 25 %	2	2	1	1	1	1	1	1	4	4
Ammonium acetate	1	1	1	1	1	1	1	1	1	1
Amyl alcohol	1	1	1	1	1	1	1	2	1	
Ascorbic acid			1	1	1		1		2	2
Benzene	4	4	4	4	4	4	4	4	4	4
Benzyl alcohol	4	4	4	4	3	4	4	4	4	4
Boric acid 10 %	1	1	1	1	1	1	1	1	1	1
Carbon tetrachloride	4	4	4	4	3	4	4	4	4	4
Carbonic acid	1	1	1	1	1	3	1	1	1	
Chloroform 100 %	4	4	3	4	3		3		4	4
Citric acid 10 %	1	1	1	1	1	1	1	1	1	2
Cyclohexanol	3	3	1	3	1	1	1	1	3	
Detergents			1	1						
Dichloroacetic acid			1	1	1	1			4	4
Diethyl ether	4	4	4	4	3	4	4	4	4	4
Dimethyl acetamide	4	4	1	1	1	1	3	4		
Dimethylsulfox. (DMSO)	1	2	1	1	1	1	1	1	4	4
Emulsifier			1	1						
Ethanol 50 %	1	1	1		1	1	1	2	1	1
Ethanol 96 %	1	1	1	1	1		1		1	3
Ether	4	4	4	4	3	4	4	4	4	4
Formaldehyde 10 %	3	4	1	1	1	1	1	1	1	2
Formaldehyde 40 %	4	4	1	2	1	2	2	3	1	2
Formamide	1	1	1	1	1	1	1	1	3	3
Formic acid 50 %	3	3	1	2	1	1	1	2	3	3
Glucose	1	1	1	1	1	1	1	1	1	1
Glycerine	1	1	1	1	1	1	1	1	3	3
Heptane	4	4	3	3	2	3	3	4	1	2
Hexanol			1		1		1		2	2
Hydrochloric acid 20 %	1	1	1	1	1	1	1	1	2	3
Hydrochloric acid conc.	3	3	1	1	1	1	1	1	4	4
Hydrogen peroxide 3 %	1	1	1	1	1	1	1	1	3	3
Hydroquinone	4	4	1				1	3	3	3
lsoamyl alcohol	1	1							3	0
Isobutanol	2	2	1	1	1	1	1	1	1	2
Isopropanol	2	2	1	1	1	1	1	1	1	2
lsopropyl acetate	4	4	2	3	1	2	2	3	4	4
lsopropyl benzene	4	4	3	4	2	3	3	4	4	4
lsopropyl ether	4	4	4	4	4	4	4	4	4	4
Lactic acid 3 %	2	2	1	2	1	1	1	2	1	2
Lactic acid 85 %	2	2	1	2	1	1	1	1	1	2
Liquid paraffin	1	1	1	3	1	1	1	3	1	

CHEMICAL RESISTANCE OF VARIOUS MATERIALS

	PS 20 °C	PS 50 °C	PP 20 °C	PP 50°C	HDPE 20°C	HDPE 50 °C	LDPE 20°C	LDPE 50°C	PC 20°C	PC 50°C
Methanol	3	4	1	1	1	1	1	1	4	4
Methyl acetate	4	4	2	3	3	3	3	4	4	4
Methyl phenyl ether 100 %	4	4	3				3		4	4
Methyl propyl ketone	4	4	2	3	1	2	2	3	4	4
Methylamine 32 %			1		1		1		4	4
Methylene chloride	4	4	3	4	4	4	4	4	4	4
Naphthalene			1		1	3			3	3
Nitrobenzene	4	4	4	4	3	4	4	4	4	4
Oxalic acid	1	1	1	1	1	1	1	1	3	4
Ozone	3	3	1	2	1	1	1	2	1	2
Palmitic acid	1	1	3	4	3		2		2	2
Phenol 10 %	4	4	1	1	1	1	1	1	4	4
Phenol 100 %	4	4	1	1	2	3	3	3	4	4
Phosphoric acid 1 – 5 %	2	2	1	1	1	1	1	1	1	1
Phosphoric acid 85 %	1	1	1	2	1	1	1	1	1	2
Phthalic acid	1	1	1	1	1	1	1	1	3	3
Potassium carbonate	1	1	1	1	1	1	1	1	3	3
Potassium chromate	1	1	1	1	1	1	1		2	2
Potass. permanganate	2	3	1	1	1	1	1	1	1	
Propanol	3	3	1	1	1	1	1	1	1	
Sodium acetate	2	2	1	1	1	1	1	1	1	2
Sodium chloride	1	1	1	1	1	1	1	1	1	1
Sodium hydroxide 30 %	1	1	1	1	1	1	1	1	4	4
Sodium hydroxide 45 %	1	1	1	1	1	1	1	1	4	4
Sodium hydroxide 60 %	1	1	1	1					4	4
Sodium hypochloride	1	1	2	3	2	3	2	3	2	3
Sodium permanganate	2	3	1	1	1	1	1	1		
Sodium thiosulfate	1	1	1	1	1	1	1	1	2	2
Stearic acid	1	2	1	1	1	1	1	1	1	2
Sulphuric acid 1 – 6 %	1	2	1	1	1	1	1	1	1	1
Sulphuric acid 60 %	2	4	1	3	1	3	1	3	3	3
Sulphuric acid conc.	4	4	4	4	4	4	4	4	4	4
Tannin acid	1	1	1	1					3	3
Terpentine oil					3	4	3	4	4	4
Tetrahydrofuran	4	4	3	4	3	4	4	4	4	4
Toluene	4	4	3	4	3	4	3	4	4	4
Trichloroacetic acid	4	4	3	4	3	3	3	4	4	4
Urea	1	2	1	1	1	1	1	1	1	1
Uric acid			1		1		1		1	
Urine	3	3	1	1	1	1	1	1	1	
Xylene	4	4	4	4	2	3	2	4	4	4

1=resistant 2=limited resistant 3=moderate resistant 4=no resistance

These tables are a general guide only. As many factors can affect the chemical resistance of a given product, its suitability for a specific application should be tested.

CHEMICAL RESISTANCE OF CYCLOOLEFINS (COC / COP)

	Cycloolefin		Cycloolefin		Cycloolefin
Acetic acid 99 %	1	Dibutyl ether	4	lsopropanol	1
Acetone	1	Dichloroethane	4	Methanol	1
Acrylonitrile	1	Dichloromethane	4	Methylene chloride	4
Ammonia 33 %	1	Diethyl ether	4	Nitric acid (HNO ₃)	1
Benzaldehyde	3	Dimethyl sulfoxide	1	Octane	4
Benzene	4	DMSO	1	Pentane	4
Benzine	4	Ethanol 50 %	1	Sodium hydrox. (NaOH) 50 %	1
Butanon	1	Ethanol 96 %	1	Sulphuric acid (H ₂ SO ₄)40 %	1
Carbon tetrachloride	4	Fatty acid	4	Sulphuric acid (H ₂ SO ₄)95 %	1
Chloroform	4	Heptane (n-Heptane)	4	Toluene	4
Cyclohexane	4	Hexane	4	Xylene	4
Cyclohexanone	4	Hydrochloric acid (HCl) 36 %	1		
Detergents	1	Hydrogen peroxide water 30 %	1		

1 = resistant 2 = limited resistant 3 = moderate resistant 4 = no resistance

This table is a general guide only. As many factors can affect the chemical resistance of a given product, its suitability for a specific application should be tested.

CHEMICAL RESISTANCE OF POLYETHYLENE TEREPHTHALATE (PET) CAPILLARY PORE MEMBRANES (THINCERT® CELL CULTURE INSERTS)

	PET		PET		PET
Acetaldehyde	1	Ethanol	1	Monochlorbenzene	1
Acetic acid (10 %)	1	Ethyl acetate	1	Nitric acid (30 %)	1
Acetic acid (100 %)	3	Ethyl ether	1	Nitrobenzene	1
Acetone	1	Ethylendichloride	1	Nitropropane	1
Ammonium hydroxide (5 %)	1	Ethylene glycol	1	n-Propanol	1
Amyl acetate	1	Fluoric acid (35 %)	1	Pentane	1
Amyl alcohol	1	Formaldehyde	1	Perchlorethylene	1
Aniline	1	Formic acid (50 %)	1	Petroleum ether	1
Benzene	3	Freon	1	Phosphoric acid (85 %)	3
Benzyl alcohol	1	Glutaraldehyde	1	Potassium hydroxide	4
Benzyl benzoate	1	Glycerol	1	Propyl acetate	1
Boric acid (5 %)	1	H ₂ O ₂ (30 %)	1	Pyridine	1
Butanol	1	Halogenated phenoles	4	Silicon oil	1
Butyl acetate	1	Hexane	1	Sodium hydroxide	4
Butyl cellusolve	1	Hydrochloric acid (20 %)	1	Sulphuric acid (25 %)	1
Carbon tetrachloride	1	i-Propanol	1	Terpentine oil	1
Chloroform	1	lsopropyl myristate	1	Tetrahydrofurane	1
Concentrated strong acids	4	Methanol	1	Tetraline	1
Cyclohexane	1	Methyl acetate	1	Toluene	3
Cyclohexanone	3	Methyl cellusolve	1	Trichlorbenzene	1
Dekaline	1	Methylenchloride	3	Trichlorethylene	1
Dimethylacetamide	1	Methylethylketone	1	Triethanolamin	1
Dimethylformamide	1	Methylglycol acetate	1	Trikresyl phosphate	1
Dimethylsulfoxide	1	Methylisobutylketone	1	Xylene	3
Dioxane	1	Mineral oils	1		

For the solvents effecting slight changes the user should test the compatibility under the specific application conditions. All tests have been performed at RT. Please be aware that ThinCert[®] cell culture inserts are made of PET membranes sealed on polystyrene housings. Therefore, solvents shown compatible with PET membranes in the above table might be incompatible with the polystyrene housing. Please check solvent compatibility with polystyrene.

Resistance scale from 1 to 4	Res	sistar	nce	scale	from	1	to	4
------------------------------	-----	--------	-----	-------	------	---	----	---

1=resistant	i.e. the plastics may be treated with the chemical compound at mentioned temperature over several years without any significant alterations in its physical, optical and chemical properties
2 = limited resistant	i.e. the plastics may be treated with the chemical compound at mentioned temperature over several weeks without any significant alterations in its physical, optical and chemical properties
3 = moderate resistant	i.e. the plastics may be treated with the chemical compound at mentioned temperature for short time only (several minutes to one hour) without any alterations in physical, optical and chemical properties (mixing and measuring is possible)
4 = no resistance	i.e. treating the plastics with the substance named may cause alterations in physical, optical and chemical properties within seconds

CHEMICAL RESISTANCE OF SEALERS

	EASYseal (Art. No. 676001)	VIEWseal (Art. No. 676070)	AMPLIseal (Art. No. 676040)	SILVERseal (Art. No. 676090)
Acetone	4	4	4	3
Acetonitrile	3	3	4	1
Acetic acid 1 %	3	1	4	3
Glacial acetic acid	1	3	4	3
Chloroform	4	4	4	4
DMSO	3	3	3	1
Ethanol	3	1	1	1
Hydrochloric acid 32 %	3	1	3	4
Isopropanol	3	1	1	1
Methanol	3	1	4	1
Phenol	3	3	4	3
Sulphuric acid 0.5 M	1	1	1	1

1=Stable

no visible change in the sealer after one week's incubation

3 = Moderately stable

after one week, optical and physical changes in the sealer (clouding tears on removal)

4 = Unstable adhesive and foil are dissolved, wells not leak-tight

This table can only be used as an orientation aid for the suitability of the respective sealers, since their behaviour against chemicals depends on the respective application. Tests under practical conditions are absolutely essential in many cases.

TEMPERATURE STABILITY OF SEALERS

	Temperature Stability
EASYseal	-40 °C to + 120 °C
VIEWseal	-70 °C to + 100 °C
AMPLIseal	-80 °C to + 110 °C
SILVERseal	-70 °C to + 100 °C
BREATHseal	n.a. / Evaporation rate 4200 g H ₂ 0/m ² in 24 h

This table can basically be used as an orientation aid for the temperature stability of the respective sealers, since the behaviour of the product depends on the respective application. Tests under practical conditions are absolutely essential in many cases.

PHYSICAL PROPERTIES OF VARIOUS MATERIALS

Material	Sterilisation by		Auto- clavability	Thermal Stability[°C]	Transparency	Gas Permeability²		WVTR ³			
	gamma irradiation	chemicals (formalin, ethanol)	dry heat	gas¹				02	N ₂	C0 ₂	
Polystyrene	•	•		•		-20 to +60	clear	4.7	853	17.8	108 - 155
Polypropylene	•	•		•	•	-196 to +121	translucent	3.7	744	12.4	3.9
HDPE	•	•		•		-50 to +100	translucent	2.9	651	9	4.6 - 6.2
LDPE	•	•		•		-50 to +80	translucent	7.8	2.8	41.9	15.5 -23.3
UV-Star®	•			•		-20 to +40	clear				
PETG	•	•		•		-40 to +60	clear	388	155	1.2	62
PET	•	some		•		-40 to +60	clear	46.5	10.9	236	15 - 20
Cycloolefin	•			•		-80 to +100	clear				

Exemptions are mentioned in the respective product data sheets.

¹ Ethylene oxide, formaldehyde
 ² [cc x mm/m² x 24 h x Bar]
 ³ at 37°C, 90 % humidity [g x mm/m² x 24 h x Bar]

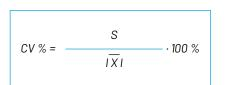
Material	Refractive Index
Polystyrene	1.59
UV-Star®	1.53
Cycloolefin	1.53
Glass	1.53

These tables are a general guide only. As many factors can affect the resistance of a given product, its suitability for a specific application should be tested.

MANUAL CALCULATION

COEFFICIENT OF VARIATION (CV)

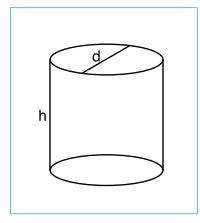
The coefficient of variation compares the variability of several random samples with different means, taking into account the different dimensions of means:




/ where S is the standard deviation and I X I is the absolute value of the arithmetic mean.

VOLUME OF DIVERSE BODIES

VOLUME OF A CYLINDER:

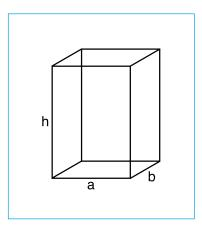


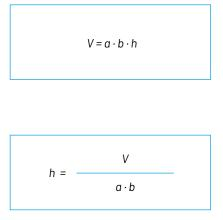


$$h = \frac{4 \cdot V}{\pi}$$

 This formula can be used for calculating the filling level in relation to the filling volume in a 96 well microplate with cylindrical wells.

VOLUME OF A CUBOID:



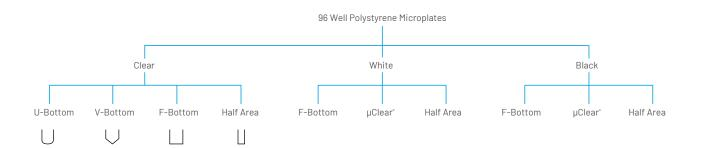


/ This formula can be used for calculating the filling level in relation to the filling volume in 384 and 1536 well microplates with rectangular wells.

OVERVIEW METRIC PREFIXES

G	=	giga	=	10 ⁹
Μ	=	mega	=	10 6
k	=	kilo	=	10 ³
С	=	centi	=	10 -2
m	=	milli	=	10 -3
μ	=	micro	=	10 -6
n	=	nano	=	10 -9
р	=	pico	=	10 -12
f	=	femto	=	10 -15
а	=	atto	=	10 -18
Ζ	=	zepto	=	10 -21

LABORATORY INFORMATION FOR MICROPLATES WELL PROFILES OF 96 WELL MICROPLATES



WELL PROFILE

The well profile is a critical aspect in a 96 well microplate. Different well shapes are available for each application (Fig. 1 – Fig. 4):

U-BOTTOM

The "U" describes the round bottom shape (Fig. 1). U-bottom microplates are ideally suited for agglutination tests.

- No sharp corners to facilitate easy and residue-free pipetting
- / Suitable for +/- analyses

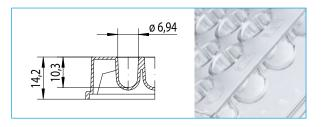


Figure 1: Well profile: 96 well U-bottom, polystyrene Total volume: 323 µl Working volume: 40 – 280 µl

V-BOTTOM

The "V" stands for the conically tapered well bottom (Fig. 2). These microplates are ideally suited for applications in which the entire sample volume must be pipetted off.

- / For precise pipetting
- / Ideally suited for the storage of samples
- / Suitable for +/- analyses

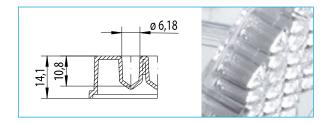


Figure 2: Well profile: 96 well V-bottom, polystyrene Total volume: 234 µl Working volume: 40 - 200 µl

F-BOTTOM/STANDARD (ST)

The "F" refers to the flat well bottom (Fig. 3). This well type is ideal for precise optical measurements. The measuring light source is not deflected by the well profile.

- / Excellent optical properties
- / For precise optical measurements
- / For microscopic applications (bottom reading)

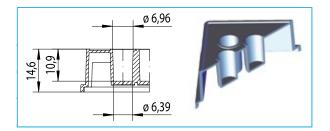


Figure 3: Well profile: 96 well F-bottom / ST, polystyrene Total volume: 382 µl Working volume: 25 – 340 µl Growth area: 32 mm²

F-BOTTOM/CHIMNEY WELL

The standard flat bottom microplate (Fig. 3) has the same well profile as the chimney well microplate (Fig. 4). The difference from the standard plate is the chimney-like arrangement of the wells. Each well stands on its own. Therefore the risk of sample carryover and cross contamination is minimised.

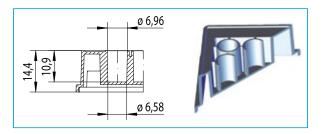


Figure 4: Well profile: 96 well F-bottom / chimney well, polystyrene Total volume: 392 µl Working volume: 25 – 340 µl Growth area: 34 mm²

HALF AREA

Half Area microplates (Fig. 5) offer an interesting alternative to conventional 96 well microplates. They can be pipetted manually without any problem but at the same time allow a reduction of the sample volume by up to 50 %.

- / Reduction of sample volume of up to 50 %
- / Standardised pathlength (1 cm=170 µl, 0.5 cm=80 µl)

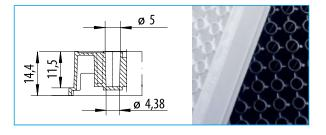
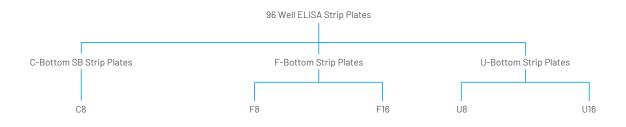


Figure 5: Well profile: 96 well Half Area Total volume: 199 µl Working volume: 15-175 µl Growth area: 15 mm²

WELL PROFILES OF 96 WELL ELISA STRIP PLATES

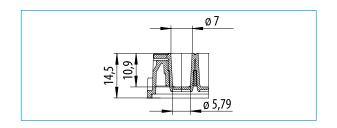


WELL PROFILE

Microplates in strip format offer the advantage of greater flexibility in diagnostics. Individual strips can be removed from the support frame so that the number of tests to be performed can be adjusted to the number of samples, and is not predetermined by the microplate format used. In addition, the individual strips of a microplate can be subjected to a wide variety of different test conditions.

C-BOTTOM SB (SINGLE-BREAK) STRIP PLATES

The "C" describes a flat-bottom profile with rounded corners (Fig. 1). The rounded corners mean that the individual wells can be pipetted without leaving a residue, and the flat bottom still enables precise optical measurements. C-bottom SB strips are supplied as twelve 8 well strips, in a support frame with 96 spaces (12 x 8 matrix). The individual wells can be broken off separately ("single-break" option) and the number of tests performed can thus be precisely adjusted to the number of samples. C-bottom SB strip plates are available in clear polystyrene and additionally with a red, green, blue or yellow colour coding on the well rim.





U-BOTTOM STRIP PLATES

96 well strip plates with a round bottom (U-bottom, Fig. 2) are available as both 8 well and 16 well strips. The "U" describes the round bottom form. U-bottom strip plates are ideally suited for agglutination tests.

- / No corners, therefore simple and clean pipetting
- / Suitable for +/- analyses

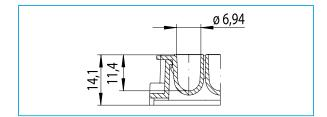
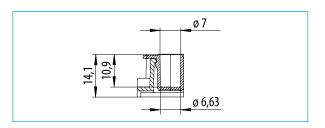


Figure 2: Well profile: U-bottom Total volume: 312 µl Working volume: 50-280 µl



F-BOTTOM STRIP PLATES

96 well strip plates with a flat bottom

(F-bottom, Fig. 3) are available as 8 well strips

and as 16 well strips. The "F" stands for the

flat bottom of the wells. This well type is ideal

for the most precise optical measurements as the measuring light beam is not deflected

by the well profile. F-bottom strip plates are

available in clear polystyrene (MICROLON) and additionally in black (FLUOTRAC) and white

Figure 3: Well profile: F-bottom Total volume: 388 µl Working volume: 20-350 µl

(LUMITRAC).

LABORATORY INFORMATION FOR LIQUID HANDLING COMPATIBILITY FOR SAPPHIRE PIPETTE TIPS AND PIPETTES

				PIPETT	E TIPS (STAND	ARD / LOW RET	ENTION)		
Volume [µl]		10	10 extended	20	100	200	300	1000	1250
Volume range [µl]		0.2-10	0.5-10	2-20	2-100	5-200	10-300	50-1000	50-1250
Tip version		Tip/	Tip/			Tip/	Tip/	Tip	Tip/
Article no.		Filter tip 7713XX	Filter tip 7723XX	Filter tip 7733XX	Filter tip 7743XX	Filter tip 7753XX	Filter tip 7763XX	7773XX	Filter tip 7783XX
PIPETTE MODELS		7713XX	772388	773388	774388	775388	7703XX	///3۸۸	110377
GREINER BIO-ONE									
			Single-	channel pipet	tes				
Sapphire	0.2-2 µl	•	•						
	1-10 µl	•	•						
	2-20 µl			•		T●IF-			
	10-100 µl			•	•	T●IF-			
	20-200 µl			•		•	•		
	100-1000 µl							•	•
	500-5000 µl								
	1000-10000 µl								
			Multi-	channel pipett	es				
Sapphire	8/12 CH 0.5-10 μl	•	•						
	8/12 CH 2-20 µl			•		T● F-			
	8/12 CH 20-200 µl			-	-	•	•		
	8/12 CH 20-300 µl			-	-	-	•		
BRAND									
BRAND			Single-	channel pipet	tes				
Transferpette® S	0.5-10 µl	•	•						
·	2-20 µl			•		T●IF-			
	10-100 μl					T●IF-			
	20-200 µl			-		•	•		
	100-1000 µl			_	_	-	-	•	T●IF-
	100-1000 μ1							•	I♥IF-
EPPENDORF									
			Single-	channel pipet	tes				
Reference®	0.5-10 µl	•	•						
	2-20 µl			٠	•	T●IF-			
	10-100 µl			-	•	T●IF-			
	50-200 µl				-	•	•		
	100-1000 µl							•	•
Research®	0.5-10 µl	•	•						
	2-20 µl			٠	•	T●IF-			
	10-100 µl			-	•	T●IF-			
	20-200 µl				-	•	•		
	100-1000 µl							•	•
Research® plus	0.5-10 µl	•	•						
	10-100 µl			-	•	T●IF-			
	20-200 µl				-	•	•		
	100-1000 µl				_	-	-	•	•
	100 1000 µi							-	•

				PIPETT	E TIPS (STAND	ARD / LOW RET	ENTION)		
Volume [µl]		10	10 extended	20	100	200	300	1000	1250
Volume range [µl]		0.2-10	0.5-10	2-20	2-100	5-200	10-300	50-1000	50-1250
Tip version		Tip/ Filter tip	Tip/ Filter tip	Filtertip	Filtertip	Tip/ Filter tip	Tip/ Filter tip	Tip	Tip/ Filter tip
Article no.		7713XX	7723XX	7733XX	7743XX	7753XX	7763XX	7773XX	7783XX
PIPETTE MODELS									
Research® pro	0.5-10 µl	•	•						
	5-100 µl				•	T●IF-			
	20-300 µl						•		
			Fixed-	volume pipett	es				
Reference®	50 µI				•	T●IF-			
	100 µl				•	T●IF-			
	500 µl							•	•
	1000 µl							•	•
Research®	500 µl							•	•
			Multi-o	channel pipett	es				
Eppendorf	8CH 10-200 µl			•		•	•		
Research®	12CH 0.5-10 µl	•	•						
Research® plus	8CH 0.5-10 µl	•	•						
	8CH 10-100 µl			•	•	•	•		
	8CH 20-300 µl			•	-	-	•		
			Elect	ronic pipettes	5				
Xplorer®	50-1000 µl							•	•
	8CH 15-300 µl				-	-	٠		
GILSON									
OIESON			Single-	channel pipet	tes				
Pipetman®	P2 (0.5-2 µl)	•	●	channerpiper	103				
ipetinan	P10(1-10 µl)	•	•						
	P20 (2-20 μl)	, in the second s	<u> </u>	•		T●IF-			
	P100 (20-100 µl)			•	•	•			
	P200 (50-200 µl)			-		•	•		
	P1000 (200-1000 µl)			-	-	-	-	•	•
Pipetman® L	P2L (0.2-2 μl)	•	•						
	P10L (1-10 µl)	•	•						
	P20L (2-20 µl)			•		T●IF-			
	P200L (20-200 µl)					•	•		
	P1000L (100-1000 µl)							•	•
			Fixed-	volume pipett	es			-	_
Pipetman®	F5 (5 µl)		. Nou	•		T●IF-			
	F10(10 µl)			•		T● F-			
	F20(20µl)			•		T● I F-			
	F25(25µl)			-		T● I F-			

T = Pipette tip F= Filter tip • compatible - not compatible

■ Pipetting volume limited to the maximum volume of the pipette tips

		PIPETTE TIPS (STANDARD / LOW RETENTION)							
Volume [µl]	10	10 extended	20	100	200	300	1000	1250	
Volume range [µl]	0.2-10	0.5-10	2-20	2-100	5-200	10-300	50-1000	50-1250	
Tip version	Tip/ Filter tip	Tip/ Filter tip	Filtertip	Filtertip	Tip/ Filter tip	Tip/ Filter tip	Tip	Tip/ Filtertip	
Article no.	7713XX	7723XX	7733XX	7743XX	7753XX	7763XX	7773XX	7783XX	
PIPETTE MODELS									

GILSON (continued)

			Fixed	-volume pipett	tes				
Pipetman [®]	F100 (100 µl)						T●IF-		
	F200 (200 µl)					•	•		
	F250 (250 µl)							•	
	F300(300µl)							•	•
	F500 (500 µI)							•	
	F1000(1000µl)							•	•
			Multi-	channel pipett	tes				
Pipetman [®] L	P8X 10L (0.5-10 μl)	•	•						
	P8X 200L (20-200 μl)			-	-	•	•		
	P8X 300L (20-300 µl)			-	-	-	•		

IKA

IKA Pette vario 100-1000 µl	•	

METTLER TOLEDO

	Single	-channel pipet	tes				
Rainin Pipette-Lite™ SL200 (20-200 µI)				•	•		
Rainin Pipette-Lite™ SL1000 (100-1000 µI)						•	•

NICHIRYO

			Single	-channel pipet	tes					
Nichipet	0.5-10 µl	•	•							
	2-20 µl					T●IF-				
	10-100 µl			-	•	•	•			
	20-200 µl					•	•			
	100-1000 µl							•	•	
Multi-channel pipettes										
Nichipet	8K 30-300 µl					•	•			

SARTORIUS

			Single	-channel pipet	tes				
Biohit Proline®	0.5-10 µl	•	•						
Biohit Proline® plus	0.5-10 µl	•	•						
	2-20 µl			•		T● F-			
	10-100 µl			-	•	•	•		
	20-200 µl				•	•	•		
	100-1000 µl							•	•
			Multi-	channel pipett	es				
Biohit Proline®	8CH 0.5-10 µl	•	•						
	8CH 25-250 µl					•	•		
	8CH 50-300 µI				-		•		

				Single	-channel pipet	tes					
Ac	ura® 825	0.5-10 µl	•	•							
274	/ www.gbo.	com				Technic	al appendix is sul	bject to error and	technical modific	ations.	

				PIPETTI	E TIPS (STAND	ARD / LOW RET	ENTION)		
Volume [µl]		10	10 extended	20	100	200	300	1000	1250
Volume range [µl]		0.2-10	0.5-10	2-20	2-100	5-200	10-300	50-1000	50-1250
Tip version		Tip/ Filter tip	Tip/ Filter tip	Filter tip	Filtertip	Tip/ Filter tip	Tip/ Filter tip	Tip	Tip/ Filter tip
Article no.		7713XX	7723XX	7733XX	7743XX	7753XX	7763XX	7773XX	7783XX
PIPETTE MODELS									
	2-20 µl			•		T●IF-			
	5-50 µl				•	T●IF-			
	10-100 µl			•	•	T●IF-			
	20-200 µl			•	-	•	•		
	100-1000 µl							•	•
Calibra® 822	1-10 µl		•						
	2-20 µl			٠		T●IF-			
	10-100 µI					T● F-			
	20-200 µl			•		•	•		
	100-1000 µl							•	•
			Multi-	channel pipett	es				
Acura® 855	8CH 5-50µI			•	•	T●IF-			
Calibra® 852	8CH 1-10 µl	•	•						
	8CH 20-200 µl				-	T●IF-			
	12CH 10-100 µl					T●IF-			
STARLAB									
STARLAD			Cingle		• • •				
Frac On c®	0105		Single-	channel pipet	les				
ErgoOne®	0.1-2.5 µl	•	•						
	0.5-10 µl	•	•	_					
	10-100 µl			•	•	T●IF-		_	-
	100-1000 µl							•	•
			Multi-o	channel pipett					
Ergo0ne®	8 CH 30-300 µl						•		
THERMO FISHER SCIE	NTIFIC								
			Single-	channel pipet	tes				
Finnpipette [™] F1	1-10 µl	•	•						
	2-20 µl			•		T●IF-	٠		
	20-200 µl				-	•	•		
	30-300 µl						•		
	100-1000 µl							•	•
Finnpipette [™] 4500	200-1000 µl							•	•
			Multi-o	channel pipett	es				
Finnpipette [™] F1 MCP8	8 CH 1-10 µl	•	•						
	8 CH 10-100 µl				•	•	•		
	8CH 30-300 µl				-	-	•		
Finnpipette [™] 4510	8CH 50-300 μl				-	-	•		
Finnpipette [™] 4500	8CH 200-1000 µl							•	•
	•					1			1

VWR

Single-channel pipettes									
Erg. High Perform.	0.5-10 µl	•	٠						
Erg. High Perform.	2-20 µl			•		T●IF-			
Erg. High Perform.	10-100 µl				•	•			
Erg. High Perform.	20-200 µl				-	•	•		
Erg. High Perform.	100-1000 µl							•	•

LABORATORY INFORMATION FOR PCR OVERVIEW PCR MICROPLATES

The use of the 96 well format allows the scale up of basic PCR work, while the 384 well format is ideal for high-throughput screening projects. All microplates are made of thin-walled polypropylene. This optimises the heat transfer from the thermoblock to the reaction solution. Our heat-resistant sealers AMPLIseal, VIEWseal and SILVERseal are ideal for sealing the microplates during PCR, and the 96 well microplate may also be sealed with 8-cap strips.

96 WELL POLYPROPYLENE MICROPLATES FOR PCR

1/ NON-SKIRTED MICROPLATES

Non-skirted microplates may be used in all commonly available thermocyclers with a 96 well block.

1a) Non-skirted microplate with raised well rims (Art. No. 652201)




-гининикалалар-

Figure 1a: View of a non-skirted microplate with raised well rims

1b) Non-skirted microplate with flat surface (Art. No. 652250)

Black alphanumeric coding enables a quick identification of samples



<u>AAAAAAAAAAAA</u>

Figure 1b: View of a non-skirted microplate with flat surface

1c) Non-skirted microplate, low profile (Art. No. 652210)



-4444444444444444-

Figure 1c: View of a non-skirted low profile microplate

2/ HALF-SKIRTED MICROPLATES

2a) Half-skirted microplate with one notch suitable for real-time PCR systems such as LightCycler[®] 480 (Art. No. 669285)

- Maximal pigmented white polypropylene and therefore most suitable for sensitive real-time PCR reactions
- / Black alphanumeric coding enables a quick identification of samples
- Notches in the rim facilitate automation due to better gripping in robotic systems



-000000

Figure 2a: View of a half-skirted microplate with one notch suitable for real-time PCR systems such as LightCycler[®] 480 from Roche

The registered trademarks of the mentioned manufacturers belong to the above mentioned companies.

2b) Half-skirted microplate with one notch suitable for ABI (Art. No. 652290)



-0000000000000

Figure 2b: View of a half-skirted microplate with one notch suitable for ABI

2c) Half-skirted microplate, recessed rim, ABI design with one notch (Art. No. 652260)



Figure 2c: View of a half-skirted microplate, recessed rim, ABI design with one notch

384 WELL POLYPROPYLENE MICROPLATES FOR PCR

The 384 well PCR microplates from Greiner Bio-One are manufactured in an advanced injection moulding process following stringent quality criteria. Minimal distortion and sagging curvature, homogeneous heat transfer and sealing of the individual wells are essential quality criteria here. The footprint of all 384 well PCR microplates is compatible with automated systems.

1/ FULL-SKIRTED 384 WELL MICROPLATE WITH ONE NOTCH SUITABLE FOR ABI (ART. NO. 785290)






Figure 4: Full-skirted 384 well microplate with one notch and alphanumeric coding suitable for ABI

3/ FULL-SKIRTED MICROPLATE WITH ONE NOTCH (ART. NO. 652270)



Figure 3: View of full-skirted microplate with one notch

2/ FULL-SKIRTED 384 WELL MICROPLATE WITH TWO NOTCHES (ART. NO. 785201)

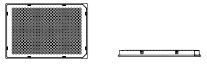


Figure 5: Full-skirted 384 well microplate with two notches and alphanumeric coding

3/ FULL-SKIRTED 384 WELL MICRO-PLATE WITH TWO NOTCHES FOR REAL-TIME PCR SYSTEMS (ART. NO. 785285)

- / White pigmentation boosts real-time PCR signal
- / Black alphanumeric coding enables a quick identification of samples



Figure 6: Full-skirted 384 well microplate with two notches for real-time PCR systems such as LightCycler[®] 480 from Roche

m

The registered trademarks of the mentioned manufacturers belong to the above mentioned companies.

COMPATIBILITY FOR PCR MICROPLATES

			652201 unskirted, chimneytop	652250 unskirted, universal	652210 unskirted, low-profile	652260 semi-skirted, ABI-Design	652270 skirted	652290 semi-skirted, suitable for ABI	669285 semi-skirted, RT-PCR	785201 skirted	785285 skirted, RT-PCR	785290 skirted, suitable for ABI
	▲ Optimal Fit	Model	855	99 m m	<u>o</u> n <u>0</u>	ଞ≋ଞ 96 well	88. 8	65 se su fo	66 se RT	8. ¥	ଝ ର ଜ 384 well	78 % 2
		2700		•		•		•			004 wen	•
		2720				•						•
	Thermal	6100										
	Cyclers	9600	•	•		•		•				
		9700	•	•		A		•				
		Veriti 0.2 ml				•						•
		5700		•		•		•				
s		PRISM 7000		•								
Applied Biosystems		7300										
s/s.	Real Time	7500		•								
Bio	Thermal	7700				•						
lied	Cyclers	7900HT						_				
App		ViiA7		•		_ _						•
		Quant Studio 12K Flex				•						
		PRISM 310		•		•		A				Ţ
		PRISM 3100						-				•
		3130(XL)	•					•				-
	Sequencers	3700										-
		PRISM 3730 (XL)	•	•								-
		3500(XL)	•	•				-				-
		Gene Cycler				•						•
		PTC-100	•	•		•						
		PTC-200	•	•	•		▲ ▲	•				•
		PTC-225 Tetrad	•	•	•			•				•
			•	•	•		▲ ▲	•				•
	Thermol	Dyad/Dyad Disciple	•	•	•			•				•
	Thermal Cyclers	iCycler	•	•			•	•				
	Cyclers	MyCycler Mini Cradient	•	•								
Bio-Rad/MJ Research		Mini Gradient		•	•							
sea		Personal		•				•				
JRe		T100					•					
Σ́		DNA Engine family		•	•		•	•		•		•
Rac		C1000/S1000		•	•		•	•		•		•
Bio-		Opticon/Opticon2		•	•		•					
		Chromo-4			•		•					
	Real Time	iCycler	•	•			•	▲ ▲				
	Thermal	MyiQ	•	•			•	▲				
	Cyclers	iQ5	•	•			•	A				
		CFX Connect			•		•	•				
		CFX96					•					
	Sogueree	CFX384								•		•
	Sequencers	BaseStation					•					
		Mastercycler	•	•	•		•	•				
		Mastercycler ep Gradient	•	•		•	•	•				
orf	Thermal	Mastercycler M384								•		•
Eppendorf	Cyclers	Mastercycler Nexus		•	•		•	•				
Epp.		Mastercycler Nexus Gradient		•	•		•	•				
		Mastercycler Nexus Eco		•	•		•	•				
		Mastercycler Pro		•			•	•		•		•
	Real Time T.C.	Mastercycler ep Realplex	•	•			•	•				

The registered trademarks of the mentioned manufacturers belong to the above mentioned companies. This compatibility chart is a general guide only and subject to error and modifications. We cannot accept any liability or responsibility for the above information.

	▲ Optimal Fit	Model	652201 unskirted, chimney top	652250 unskirted, universal	652210 unskirted, low-profile	652260 semi-skirted, ABI-Design	652270 skirted	652290 semi-skirted, suitable for ABI	669285 semi-skirted, RT-PCR	785201 skirted	785285 skirted, RT-PCR	785290 skirted, suitable for ABI
						96 well					384 well	
Υ ²		MegaBACE 500					•					
Amers- ham	Sequencers	MegaBACE 1000					•					
A_		MegaBACE 4000										•
Beck- mann	Sequencers	CEQ		•								
		Uno	•	•	•		•	•				
		Uno II	•	•	•			•				•
σ	- , ,	T1Thermal Cycler	•	•	•		•	•				•
Biometra	Thermal Cyclers	Tgradient	•	•	•		•	•				•
tion	oyolero	Trobot	•	•	•		•	•				•
		T3000		•	•		•					•
		T Professional		•	•		•					•
	Real Time T.C.	Toptical		•	•		•					•
Cor- bett	Thermal	PalmCycler 96					•	•				
be	Cyclers	PalmCycler 384										•
		Power Block I	•	•	•	•						
ε	These	Deltacycler I	•	•	•			•				
Ericom	Thermal Cyclers	DeltacyclerII	•	•	•	•						
ш	oyciers	Single Block	•	•	•			•				
		Twin Block	•	•	•			•				
0	- , ,	Swift	•	•				•				•
Esco	Thermal Cyclers	Gene	•	•			•	•				•
ш	oyciers	Genius	•	•			•	•				
		GS1	•	•	•	•		•				
Ę	-	GS2	•	•	•	•		•				
G-Storm	Thermal Cyclers	GS4	•	•	•	•		•				
ъ	oyololo	GSX	•	•	•	•		•				
		GSXs	•	•	•	•		•				
MWG	Thermal	Primus 96	•	•	•	•	•	•				
Σ	Cyclers	Primus 384										•
ь в в	Thermal	Robocycler 96		•				•				
Strate- gene	Cyclers	Robocycler Gradient	•	•	•	•	•	•				
	Real Time T.C.	Mx4000 and Mx3005P	•	•	•	•						
TaKa- Ra	Thermal	TP240					•					
Та	Cyclers	TP3000	•	•	•	•	•	•				
		Touchgene	•	•	•	•		•				
		Cyclogene	•	•	•	•		•				
		Genius	•	•	•	•		•				
пе	Thermal	Genius Quad	•	•	•	•		•				
Techne	Cyclers	Genius(TC412)	•	•	•	•	•	•				
μ.		Flexigene	•	•	•	•	•	•				•
		Touchgene X		•	•	•	•	•				•
		Touchgene Gradient (TC512)	•	•	•	•	•	•				•
	Real Time T.C.	Quantica			•		•					
σ		PCR Sprint	•	•	•	•	•	•				
bai		MBS Satelite (Multiblock)	•	•	•	•	•	•				•
Thermo Hybaid	Thermal	Px2 and PxE	•	•	•	•	•	•				•
rme	Cyclers	PCR Express and Omni-E	•	•	•	•	•	•				•
The		Touchdown	•	•	•	•	•	•				•
		Omnigene	•	•	•	•	•	•				•
Trans- gen- omic	Sequencers	WAVE System					•					
Ro- che	Real Time T.C.	LightCycler96							•	•		
ы К р	Real Time 1.0.	Light Cycler 480							•	•	•	•

The registered trademarks of the mentioned manufacturers belong to the above mentioned companies. This compatibility chart is a general guide only and subject to error and modifications. We cannot accept any liability or responsibility for the above information.

COMPATIBILITY FOR MINI BLOCK HEATER INSERTS

Art. no.	848916	848923	848902	848913	848921	848915	848950
No. of Tubes per Insert	15x	15x	40x	15x	15x	4x	2x
1ml Cryo.s					•		
2 ml Cryo.s					•		
4 ml Cryo.s				•			
5 ml Cryo.s				•			
1.5 ml Reaction Tube	•	•					
2 ml Reaction Tube		•					
0.5 ml PCR Tube	•	•					
0.2 ml PCR Tube			•				
1x8 PCR Tube Strip			•				
15 ml Conical Tube						•	
50 ml Conical Tube							•
4 ml, 12 x 55 mm Tube					•		
5 ml, 12 x 75 mm Tube				•			
4.5 ml, 12 x 75 mm Tube				•			
7 ml, 13 x 100 mm Tube				•			
12 ml, 16 x 100 mm Tube						•	
12 ml, 17 x 100 mm Tube						•	
20 ml, 16 x 152 mm Tube						•	
14 ml, 17 x 95 mm Tube						•	
14 ml, 18 x 95 mm Tube						•	

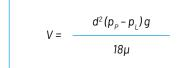
This compatibility chart is a general guide only and subject to error and modifications. We cannot accept any liability or responsibility for the above information.

LABORATORY INFORMATION FOR CENTRIFUGATION

CENTRIFUGATION – PRINCIPLE AND CALCULATION OF THE RCF (RELATIVE CENTRIFUGAL FORCE)

Sedimentation of particles in a gravitational field

If a mixture of sand and water is shaken thoroughly and then left to stand, the sedimentation of the solid particles takes place according to their size. As a result of gravitational acceleration $(g = 9.81 \text{m/s}^2)$, all of the particles are located in a gravitational field under the influence of which the coarse grains of sand collect at the bottom first and the smaller grains of sand are deposited later. After around 10-20 minutes, the following layering is produced (from bottom to top): coarse grains of sand - fine grains of sand - water. However, other particles (proteins, nucleic acids, viruses, pro- or eucaryotic cells) do not necessarily precipitate or only sediment out after they have been exposed to higher forces than the force of gravity resulting from the gravitational acceleration. If these forces exceed the counter-forces resulting from convection (heat circulation) and Brownian molecular motion, both of which cause constant mixing of solutions and suspensions, sedimentation takes place. The sedimentation rate can be calculated on the basis of Stoke's law as follows:



However, a particle will only sediment out if $p_P > p_L$. If $p_P < p_L$, V becomes negative, consequently the particle floats rather than sedimenting out.

- / V = sedimentation rate
 - p_{p} = density of the particle
 - p_1 = density of the liquid
 - $g^{-} = 9.81 \text{m/s}^2$
 - μ = viscosity of the liquid

Influence of the Centrifugation and Calculation of the RCF respectively RPM

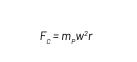
A centrifuge can be used to create a transient gravitational field under the influence of which the sedimentation of cells, cellular components and macro-molecules takes place. In a centrifuge, a suspension located in a centrifuge tube

The force acting on a particle in a centrifugal field is stated relative to gravitational acceleration, usually as so-called relative centrifugal force (*RCF*) or g-force (*x g*). It is calculated as follows:

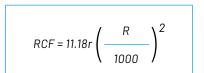
For easier conversion of the *RCF* or *g*-force into revolutions per min, the equation can be transformed as follows:

rotates around a rotational axis. Each particle of the suspension is subject to centrifugal force, which moves it radially away from the rotational axis.

The centrifugal force F_c is calculated as follows:



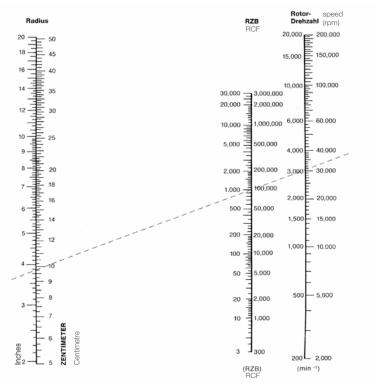
/ where $m_p =$ mass of the particle, w= angular velocity (s⁻¹) and r = distance of the particle from the rotational axis



/ where R = rotor revolutions
 per min and r = distance of the
 particle from the rotational axis
 (cm)

R = 299 \(\sqrt{RCF}\)_____

ALIGNMENT CHART



/ By use of a ruler, the third value relating to two known scale values can be read from the alignment chart.

MAXIMAL CENTRIFUGE CAPACITY OF TUBES, REACTION TUBES AND MICROPLATES

The maximum centrifuge capacity for Greiner Bio-One tubes, reaction tubes and microplates is listed in the form of the RCF in the tables below. Forcentrifugation, all products were filled with water up to their maximum filling volume. Determination of the maximum RCF in a swinging-bucket rotor was conducted in a Thermo Scientific Centrifuge (Heraeus Multifuge BSR Plus). Determination of the maximum RCF in a fixed angle rotor was conducted in a Sorvall Centrifuge (Evolution RC). Therefore special rotor inserts for different vessel shapes and sizes were used for a stable fit.

REACTION TUBES

Art. no.	Volume [ml]	max. RCF [g] fixed-angle rotor
6162XX	1.5	18000
6232XX	2.0	16000
6672XX	0.5	15000
6932XX	0.5	18000
7162XX	1.5	20000
7172XX	1.5	20000
7222XX	2.0	22000

The stated maximum RCF values are guidelines only, depending on a variety of factors such as rotor, temperature, density, pH and type of liquid. The suitability of tubes for a specific application using high centrifugation forces has to be tested.

POLYSTYRENE TUBES

Art. no.	Dimensions ø[mm] x height [mm]	max. RCF [g] swinging-bucket rotor	max. RCF [g] fixed-angle rotor
1031XX	10.5×40	5800	_1
1121XX	12 x 55	5800	6200
1151XX	12×75	5800	5800
1161XX	12 x 75	5800	_1
1201XX	12.4×75	4800	5000
1251XX	13 x 100	4000	7500
1361XX	14 x 100	4000	5200
1601XX	16 x 100	3500	5000
1631XX	17 x 100	3000	3000
1641XX	16.8×100	5000	5000
1661XX	16×110	2500	3200
1861XX	17 x 120	2500	2800
1871XX	17 x 100	5200	6600
1881XX	17 x 120	2500	4500
1911XX	18×95	4000	5500
2011XX	24×90	1000	3500

1 No fitting rotor inserts available.

POLYPROPYLENE TUBES

Art. no.	Dimensions ø [mm] x height [mm]	max. RCF [g] swinging-bucket rotor	max. RCF [g] fixed-angle rotor
1022XX	8.5×44	5800	20000
1122XX	12×55	5800	30000
1152XX	12×75	5800	34000
1212XX	12.5×48	5800	34000
1222XX	12.5×48	5800	34000
1232XX	12.5 x 42	5800	26000
1242XX	12.5×86	5800	34000
1262XX	12.4 x 47	5800	26000
1272XX	12.4×83	5800	34000
1602XX	16 x 100	5800	33000
160297	16 x 100	3500	33000
1632XX	16 x 100	5000	26000
184261	17x77	4800	34000
187201	17 x 100	4800	34000
187261	18×95	4800	34000
1882XX	17 x 120	4000	15000
1912XX	18×95	4800	34000
2102XX	30 x 115	2800	9500
2272XX	30 x 115	3200	9500
227261	30 x 115	3200	17000
227270	30 x 115	3200	17000
227281/227285	30 x 115	3200	9500
227280/227283	30 x 115	3200	9000

The stated maximum RCF values are guidelines only, depending on a variety of factors such as rotor, temperature, density, pH and type of liquid. The suitability of tubes for a specific application using high centrifugation forces has to be tested.

POLYETHYLENE TUBES

Art. no.	Dimensions ø[mm]xheight[mm]	max. RCF[g] swinging-bucket rotor	max. RCF [g] fixed-angle rotor
1123XX	12×55	4200	22000
1153XX	12×75	4200	20000
1603XX	16 x 100	3500	30000
1873XX	17 x 100	5800	20000

MULTIWELL PLATES

Art. no.	Multiwell Plate max. RCF [g] swinging-bucket rotor		
657160	6 well, PS, clear	4800	
665102	12 well, PS, clear	4800	
662160	24 well, PS, clear	4800	
677180	48 well, PS, clear	4800	

MICROPLATES

Art. no.	Microplate	max. RCF[g]swinging-bucket rotor
650101	96 well, PS, U-bottom, clear	1000
651101	96 well, PS, V-bottom, clear	1000
655101	96 well, PS, F-bottom, clear	4800
650201	96 well, PP, U-bottom, natural	4800
651201	96 well, PP, V-bottom, natural	4800
655201	96 well, PP, F-bottom, natural	4800
655209	96 well, PP, U-bottom, black	4800
655074	96 well, PS, F-bottom, white	4800
655076	96 well, PS, F-bottom, black	4800
655094	96 well, PS, µClear®, white	4800
655096	96 well, PS, µClear®, black	4800
655801	96 well, PS, UV-Star®	4800
780201	96 well, PP, MASTERBLOCK® 1 ml	4800
780270	96 well, PP, MASTERBLOCK [®] 2 ml	4800
786201	96 well, PP, MASTERBLOCK [®] 0.5 ml	4800
781101	384 well, PS, clear	4800
781073	384 well, PS, white	4800
781077	384 well, PS, black	4800
781094	384 well, PS, µClear®, white	4000
781096	384 well, PS, µClear®, black	3000
781201	384 well, PP, F-bottom, natural	4800
781280	384 well, PP, V-bottom, natural	4800
781270	384 well, PP, V-bottom, Deep Well, natural	4800
781801	384 well, PS, UV-Star®	4800

The stated maximum RCF values in these tables are guidelines only, depending on a variety of factors such as rotor, temperature, density, pH and type of liquid. The suitability of tubes and plates for a specific application using high centrifugation forces has to be tested.

MICROPLATES

Art. no.	Microplate	max. RCF [g] swinging-bucket rotor		
784101	384 well, PS, Small Volume, clear	800		
784075	384 well, PS, Small Volume, white	800		
784076	384 well, PS, Small Volume, black	800		
784201	384 well, PP, Small Volume, natural	4800		
782101	1536 well, PS, HiBase, clear	1800		
782074	1536 well, PS, HiBase, white	1500		
782077	1536 well, PS, HiBase, black	1500		
782094	1536 well, PS, µClear®, HiBase, white	1000		
782096	1536 well, PS, µClear®, HiBase, black	1500		
782270	1536 well, PP, V-bottom, Deep Well, natural	4800		
783101	1536 well, PS, LoBase, clear	4800		
783075	1536 well, PS, LoBase, white	4800		
783076	1536 well, PS, LoBase, black	4800		
783094	1536 well, PS, µClear®, LoBase, white	4800		
783096	1536 well, PS, µClear®, LoBase, black	4800		

PCR PLATES

Art. no.	PCR Plate	max. RCF [g] swinging-bucket rotor		
652270	96 well, PP, natural, full-skirt	4800		
652290	96 well, PP, natural, half-skirt, suitable for ABI	4800		
785201	384 well, PP, natural, full-skirt	4800		
785290	384 well, PP, natural, full-skirt, suitable for ABI	4800		

For centrifugation the plates were filled with water as follows: 96 well = 300μ I | 384 well = 50μ I | 1536 well = 5μ I

The stated maximum RCF values in these tables are guidelines only, depending on a variety of factors such as rotor, temperature, density, pH and type of liquid. The suitability of tubes and plates for a specific application using high centrifugation forces has to be tested.

LABORATORY INFORMATION FOR CRYO.S SAMPLE STORAGE

FREEZING PROTOCOL

Wash the cells with warm PBS solution, aspirate the solution and cover the cells with a solution containing tryps in and EDTA (a thin liquid film is enough; the concentration should be evaluated for each cell line).

Incubate the cells for max. $3-5 \min at 37$ °C.

Once the cells detach from the bottom, stop incubation by adding cell culture medium supplemented with serum and slightly suspend cells using a pipette.

Spin down the suspension (500xg, 5min) and resuspend the pellet with medium containing serum.

Determine the cell number (using a Neubauer chamber).

Spin down the cells for 5 min at 500 x g and discard the supernatant. Resuspend the pellet with an adequate volume of cell culture medium containing serum.

Mix the cell suspension 1:1 with freezing medium (60% medium, 20% FCS, 20% DMSO) and transfer it in Cryo.s. For freezing in Cryo.s, the concentration of cells should be $1-5 \times 10^6$ cells / ml.



Cryo.s containing cells should be frozen at a cooling rate of -1K/min. This can be achieved by placing them into an isopropanol-filled chamber at -70 °C. If other types of samples are contained, Cryo.s may be frozen directly at -20°C, -70°C or in the gas phase of liquid nitrogen. In order to assure even freezing of the sample, 4 and 5ml Cryo.s should be frozen at -20°C overnight before transferring them to -70°C or to the gas phase of liquid nitrogen.

Then transfer the Cryo.s into the nitrogen tank. To avoid contamination (e.g. mycoplasma) and due to safety precautions Cryo.s must only be stored in the **gas phase** above and not in the liquid nitrogen.

THAWING PROTOCOL

Immediately after removing them out of the nitrogen tank the frozen cells are thawed in about 1–2 min brandishing the Cryo.s in a water bath at 37°C. The thawing process should be performed as fast as possible.

Transfer the thawed cell suspension into a 15ml tube and mix it immediately with copious amounts of cell culture medium containing serum.

After spinning down the cells (500 x g, 5 min) discard the supernatant and resuspend the pellet in an appropriate cell culture medium supplemented with serum and transfer it into one or more cell culture flasks.



Follow the recommended cell concentration for seeding.

During the next 12 hours cells should rest.

A change of medium is recommended after 24 resp. 48 hours.

SAFETY ADVISORY FOR WORKING WITH CRYO.S

Cryo.s, tubes are intended for sample storage exclusively in the gas phase over liquid nitrogen or in freezers! If Cryo.s are stored in the liquid phase, nitrogen can seep into the tubes. Then upon thawing the vaporising nitrogen can generate high pressure, ultimately resulting in an explosion, as well as the release of any infectious material.

Alwaystakeappropriatepersonalsafetymeasures when working with Cryo.s, including wearing safety clothing, using goggles and working at a safety laboratory bench. When undertaking cryogenic preservation, Cryo.s must be evenly exposed to freezing temperatures. Uneven temperature exposures can cause formation of ice plugs (i.e. at tube top) that inhibit the expansion of freezing liquid (i.e. at tube bottom), resulting in dangerous high pressure and subsequent harm or damage of tubes.

Never exceed maximum working volumes as specified.

LABORATORY INFORMATION FOR IMMUNOLOGY

VOLUME-DEPENDENT WETTING OF IMMUNOLOGICAL PRODUCTS

Liquid volume [µl]	Covered area [mm²]	Liquid height [mm]	Area / volume ratio [cm²/ cm³]	Liquid volume [µl]	Covered area [mm²]	Liquid height [mm]	Area / volume ratio[cm²/ cm³]	
96 Well ELISA Microplate, U-Bottom			96 Well E	LISA Micropla	te, F-Bottom,	Half Area		
25	34	1.7	13.6	25	38	1.65	15.2	
50	52	2.6	10.4	50	60	3.2	12.0	
75	68	3.4	9.1	75	81.5	4.7	10.9	
100	84.6	4.2	8.5	100	103.6	6.2	10.4	
125	99	4.9	7.9	125	124.5	7.6	10.0	
150	115.5	5.7	7.7	150	144	8.9	9.6	
175	130	6.4	7.4	175	165.8	10.3	9.5	
200	145	7.1	7.3	200	181.7	11.5	9.1	
225	160	7.8	7.1		C8 Stri	p Plate		
250	174.7	8.5	7.0	25	39	1.0	15.6	
275	190	9.2	6.9	50	56	1.9	11.2	
300	205	9.9	6.8	75	73	2.8	9.7	
96 V	Vell ELISA Mic	roplate, V-Bott	tom	100	88.6	3.6	8.9	
25	35	2.3	14.0	125	104.3	4.4	8.3	
50	54.6	3.4	10.9	150	104.5	5.2	8.0	
75	72.4	4.4	9.7	175	136.5	6.0	7.8	
100	88.6	5.3	8.9	200	150.8	6.7	7.5	
125	105	6.2	8.4	225	165.4	7.4	7.4	
150	123.8	7.2	8.3	250	181	8.15	7.2	
175	140.8	8.1	8.0	275	196	8.85	7.1	
200	156	8.9	7.8	300	211	9.55	7.0	
				000				
	•	e, F-Bottom/S			F8 Strip Plate			
25	47	0.8	18.8	25	50.4	0.8	20.2	
50	62	1.55	12.4	50	64	1.45	12.8	
75	77.5	2.3	10.3	75	79.7	2.2	10.6	
100	92	3.0	9.2	100	93.5	2.85	9.4	
125	108	3.8	8.6	125	108.3	3.55	8.7	
150	123	4.5	8.2	150	123	4.25	8.2	
175	137.6	5.2	7.9	175	138	4.95	7.9	
200	152.3	5.9	7.6	200	153	5.65	7.7	
225	168	6.65	7.5	225	167	6.3	7.4	
250	183	7.35	7.3	250	182	7.0	7.3	
275	197	8.0	7.2	275	196	7.65	7.1	
300	212	8.7	7.1	300	211.5	8.35	7.1	
96 Well ELIS	SA Microplate,	F-Bottom/Ch	imney Well		U8 Stri	p Plate		
25	47	0.7	18.8	25	34	1.7	13.6	
50	64	1.5	12.8	50	52	2.6	10.4	
75	78.5	2.2	10.5	75	68	3.4	9.1	
100	93	2.9	9.3	100	84	4.2	8.4	
125	108	3.6	8.6	125	99.6	4.95	8.0	
150	122.6	4.3	8.2	150	115	5.75	7.7	
175	137.5	5.0	7.9	175	129.6	6.45	7.4	
200	152	5.7	7.6	200	144	7.15	7.2	
225	167	6.4	7.4	225	159	7.85	7.1	
250	182	7.1	7.3	250	174	8.55	7.0	
275	197	7.8	7.2	275	189	9.25	6.9	
300	212	8.4	7.1	300	204	9.95	6.8	

Liquid volume [µl]	Covered area [mm²]	Liquid height [mm]	Area / volume ratio[cm²/ cm³]	
U16 Strip Plate				
25	35	1.75	14.0	
50	52	2.6	10.4	
75	68	3.4	9.1	
100	84	4.2	8.4	
125	98.6	4.9	7.9	
150	115	5.7	7.7	
175	129.6	6.4	7.4	
200	144	7.1	7.2	
225	159	7.8	7.1	
250	174	8.5	7.0	
275	189	9.2	6.9	
300	204	9.9	6.8	

Liquid volume [µl]	Covered area [mm²]	Liquid height [mm]	Area / volume ratio [cm²/ cm³]
. Fb. 3	F16 Stri		
25	49	0.8	19.6
50	63	1.5	12.6
75	79.8	2.3	10.6
100	94.3	3.0	9.4
125	108	3.7	8.6
150	123.5	4.4	8.2
175	138	5.1	7.9
200	153	5.8	7.7
225	168	6.5	7.5
250	183	7.2	7.3
275	198	7.9	7.2
300	213	8.6	7.1
384 Well Microplate, F-Bottom			
25	39.07	2.50	15.6
50	66.60	4.8	13.3
75	94.03	7.00	12.5
100	119.63	9.05	12.0
125	145.6	11.05	11.6
132	152.6	11.50	11.6

Abbreviations

ANSI	American National Standards Institute	PLL	Poly-L-Lysine
COC	Cycloolefin co-polymer	PP	Polypropylene
COP	Cycloolefin polymer	PS	Polystyrene
CV	Coefficient of Variation	PTFE	Polytetrafluoroethylene
DMSO	Dimethyl Sulphoxide	RNA	Ribonucleic Acid
DNA	Deoxyribonucleic Acid	RNase	Ribonuclease
DNase	Deoxyribonuclease	rRNA	Ribosomal RNA
ECM	Extracellular Matrix	RT	Room Temperature
EL-Rack	EasyLoad® Rack	SBS	Society for Biomolecular Sciences
ELISA	Enzyme Linked Immuno Sorbent Assay	SPA	Scintillation Proximity Assays
EVA	Ethyl Vinyl Acetate	ST-Rack	Standard Rack
FDA	Food and Drug Administration	ТС	Tissue Culture
FIA	Fluorescence Immuno Assay	USP	United States Pharmacopoeia
F-Rack	Filter Tip Rack	UV Spectrum	Ultraviolet Spectrum
HDPE	High Density Polyethylene	VIS Spectrum	Visible Spectrum
HLA	Human Leucocyte Antigen		
HTS	High-Throughput Screening	Units	
lgG	Immunoglobulin G	°C	Degree Centigrade
ID-Card	Identity Card	Da	Dalton, the unit of molecular mass
LAL	Limulus Amoebocyte Lysate	g	Gram or Gravitational
LIA	Luminescence Immuno Assay	-	Acceleration (about 9.81 m/s²)
med.	Medium	Gy	Gray, Radiation Unit
NMWCO	Nominal Molecular Weight Cut-Offs	h	Hour
PC	Polycarbonate	1	Liter
PCR	Polymerase Chain Reaction	М	Molarity, moles of solute
PDL	Poly-D-Lysine		per litre of solution
PET	Polyethylene Terephthalate	m	Meter
PETG	Polyethylene Terephthalate Copolymer	min	Minute
рН	pH Value	Mol	Absolute Amount of Substance
PLA	Polylactate	S	Second
	•		

GLOSSARY

Advanced TC is a polymer modification increasing the cellular primary and long-term adhesion of Greiner Bio-One cell culture vessels. Based on the innovative technique the surface of the cell culture vessels is modified to positively influence cellular features and functions. Enhanced cellular adhesion and higher proliferation rates improve cell expansion and cultivation of sensitive cells or cells under restricted growth conditions.

Biobanking Tubes are $300\,\mu$ I, $600\,\mu$ I and $1000\,\mu$ I Cryo.s tubes for the efficient storage of biological samples in large-scale biorepositories. The design of tubes and racks allows for a very space-efficient storage with up to 30 % better utilisation of storage space in freezers or liquid nitrogen tanks. In addition, they are optimised for sample storage at extremely low temperatures over long periods of time.

Bioburden is used to describe the colonisation of viable microorganisms on a material or product and is the basis for determining the necessary radiation dose for sterilisation.

C-bottom stands for the well profile of a flat well bottom with rounded corners.

CELLCOAT[®] is the Greiner Bio-One brand name for all protein-coated cell culture vessels for adherent cell culture.

CELLMASTER is a quality term that refers to all roller bottles.

CELLreactor is a 15ml/50ml polypropylene tube with filter screw cap for the cultivation of suspension and spheroid cells, expansion of aerobic bacteria, yeast or other microorganisms as well as storage of components and liquids requiring gas exchange.

Cell-repellent surface reliably prevents cell attachment in suspension cultures of semi-adherent and adherent cell lines where standard hydrophobic surfaces generally used for suspension culture are insufficient.

CELLSTAR[®] is a Greiner Bio-One brand name and includes culture vessels with physically modified surfaces for adherent or suspension cell cultures.

CELLview is a quality term for cell culture products with glass bottom for high-resolution microscopic applications.

Datamatrix Code is a 2D barcode which can also be used for tracking biological and medical reagents and samples. Its small footprint provides nearly infinite scalability and large data capacity. Datamatrix codes can be scanned independent of their orientation and are very accurate due to the Reed-Solomon error correction method.

Deep Well microplates have conical bottom wells and are ideally suited for the storage of non-human samples.

EASYstrainer are cell strainers for the fast and safe filtration of cell suspensions such as those from tissue

dissociation or for flow cytometry.

F-bottom stands for a flat bottom well profile.

F-bottom/chimney well stands for the well profile of a flat well bottom in a chimney-like arrangement. In other words, each well stands on its own. The risk of contamination from sample material being carried over is minimised.

FLUOTRAC is a quality term for immunological products, referring to black microplates (fluorescence measurement).

FourWell Plate is a subdivided plate for microscopic applications facilitating the cultivation of cells and the storage of microscopic slides in an HTS-compatible plate complying with ANSI standards.

Hanging Drop is a technique for protein crystallisation based on \rightarrow vapour diffusion, where droplets literally hang from the top of an upper substrate.

HiBase is a special plate profile of 384 well > Small Volume and 1536 well microplates. In contrast to the > LoBase profile, the HiBase profile is particularly well suited for top-reading systems, since the measuring optic has a minimal separation from the upper edge of the well in this plate profile.

High binding microplates (= MICROLON 600, FLUOTRAC 600 and LUMITRAC 600) are immunological microplates with a high-binding polystyrene surface. Hydrophilic groups are introduced to the polystyrene surface by physical treatment. The high binding surface contains more hydrophilic groups than the less hydrophilic , medium binding surface.

LoBase is a special plate profile in 1536 well microplates. In contrast to the > HiBase profile, the LoBase profile is particularly well suited for bottom-reading sytems, since the measuring optic has a minimal separation from the well bottom in this plate profile.

LUMITRAC is a quality term for immunological products, referring to white microplates (luminescence measurement).

MASTERBLOCK[®] is a brand name that stands for polypropylene microplates that are suitable for the storage of non-human sample material. They are also ideally suited for cultivating bacteria or yeast.

Med. binding (medium binding) microplates (= MICROLON 200, FLUOTRAC 200 and LUMITRAC 200) are immunological microplates with a less hydrophobic surface than > high binding microplates.

Microbatch under oil is a method for protein crystallisation where the droplet is covered with oil. The oil generally used is paraffin wax and/or silicone oil. Paraffin wax allows little to no diffusion of water out of the droplet. Hence, all the reagents involved in the crystallisation process, as well as the protein, are present at defined concentrations, and no significant increase of concentration occurs within the crystallisation droplet. When paraffin wax is mixed with silicone oil, it is possible for water to diffuse out of the droplet through the oil and both protein and reagent concentrations increase within the droplet.

μClear[®] (Micro-Clear) microplates, in contrast to standard microplates with a solid bottom, have a very thin foil bottom. μClear[®] microplates are ideal for cell-based test systems, microscopic analyses, as well as for bottom-reading systems.

MICROLON is a quality term for immunological products, referring to clear microplates (transmission measurement).

Non-binding microplates are characterised by low protein, DNA, RNA and peptide binding properties.

OneWell Plate is a non-divided HTS plate for tissue culture applications complying with the ANSI standards. The plate is also available in a non-TC-treated version for bacteriology.

Sapphire is a quality term for pipette and filter tips. The product family comprises standard pipette tips, standard filter tips as well as a low-retention version of both. All tips are transparent, graduated and allow precise pipetting with maximal recovery. They can be used with all common pipettes.

SCREENSTAR is a quality term for microplates manufactured out of high-quality cycloolefin with an ultra-clear film bottom for high-content and high-throughput screening.

Sitting Drop is a technique for protein crystallisation based on > vapour diffusion, where droplets sit on the bottom of a substrate.

Small Volume is a well profile that was developed in 384 well format for reducing the sample volume.

In contrast to the 384 well standard microplate, the sample volume can be considerably reduced, while the detection limit remains the same or is even improved.

TC surface treatment stands for a special physical procedure with which the surfaces of CELLSTAR® products for adherent cell culture are treated. This treatment leads to the incorporation of polar groups, such as carboxy and hydroxy groups, into the plastic surface making it hydrophilic. This enables the adhesion of cells to the plastic surface.

U-bottom stands for well profile of wells with round bottom.

UV-Star® microplates are made of polyolefin and have a film bottom. In contrast to standard microplates with a solid bottom, they are characterised by an extended transparency range to as low as 200 nm.

Vapour diffusion is the most commonly used method for protein crystallisation. In this method a crystallisation droplet, formed by combining a protein solution with a reagent solution, is incubated together with a larger volume of the same reagent solution within a closed system. The reagent solution can contain a wide range of chemicals, e.g. buffers, salts or precipitating agents. Due to mixing the reagent and protein solutions, the concentration of reagents within the crystallisation droplet becomes lower than the concentration of the reagent solution itself. This causes water to evaporate out of the droplet until equilibrium is reached. During this process, the concentration of protein and chemicals in the crystallisation droplet is continuously rising, and, if optimal conditions have been chosen, protein crystals will begin to form. Vapour diffusion experiments are most often set up as > hanging or > sitting drop.

V-bottom stands for the well profile of wells with a conically tapered well bottom.

GLOSSARY OF SYMBOLS



NUMERICAL INDEX

102201 182
102261 182
102270 182
112101181
112201 181
115001 166
115061 166
115070 166
115071 166
115071
115101
11E201 101
115201181
115261 187
115262 187
12016073
120161 187
120180 187
12019073
121261 198
121263 198
121277 198
121278 198
121279 198
121280 198
122261 198
122263 198
122263-2D3203
122263-2DG203
122263-TRI 198
122277 198
122278 198
122279 198
122280 198
123261 197
123263 197
120200
123263-2D3203
123263-2D32O3 123263-2DG2O3
123263-2D3203
123263-2D3203 123263-2DG203 123263-TRI 197
123263-2D3203 123263-2DG203 123263-TRI 197 123277 197
123263-2D3203 123263-2DG203 123263-TRI 197
123263-2D3203 123263-2DG203 123263-TRI 197 123277 197 123278 197
123263-2D3203 123263-2DG203 123263-TRI 197 123277 197 123278 197 123279 197
123263-2D3203 123263-2DG203 123263-TRI 197 123277 197 123278 197
123263-2D32O3 123263-2DG2O3 123263-TRI 197 123277 197 123278 197 123279 197 123280 197
123263-2D3203 123263-2DG203 123263-TRI 197 123277 197 123278 197 123279 197 123280 197 123280 197 124261 200
123263-2D32O3 123263-2DG2O3 123263-TRI 197 123277 197 123278 197 123279 197 123280 197 124261 200 124263 200
123263-2D32O3 123263-2DG2O3 123263-TRI 197 123277 197 123278 197 123279 197 123280 197 124261 200 124263 200
123263-2D32O3 123263-2DG2O3 123263-TRI 197 123277 197 123278 197 123279 197 123280 197 124261 200 124263 200 124273 200
123263-2D32O3 123263-2DG2O3 123263-TRI 197 123277 197 123278 197 123279 197 123280 197 124261 200 124263 200 124273 200
123263-2D32O3 123263-2DG2O3 123263-TRI 197 123277 197 123278 197 123279 197 123280 197 124261 200 124263 200 124273 200
123263-2D32O3 123263-2DG2O3 123263-TRI 197 123277 197 123278 197 123279 197 123280 197 124261 200 124263 200 124273 200 124274 200
123263-2D32O3 123263-2DG2O3 123263-TRI 197 123277 197 123278 197 123279 197 123280 197 124261 200 124263 200 124277 200 124275 200 124276 200
123263-2D32O3 123263-2DG2O3 123263-TRI 197 123277 197 123278 197 123279 197 123280 197 124261 200 124263 200 124273 200 124274 200
123263-2D32O3 123263-2DG2O3 123263-TRI 197 123277 197 123278 197 123279 197 123280 197 124261 200 124263 200 124273 200 124274 200 124275 200 124276 200 124276 198
123263-2D3203 123263-2DG203 123263-TRI 197 123277 197 123278 197 123279 197 123280 197 124261 200 124263 200 124277 200 124274 200 124275 200 124276 200 124275 200 124276
123263-2D32O3 123263-2DG2O3 123263-TRI 197 123277 197 123278 197 123279 197 123280 197 124261 200 124263 200 124273 200 124274 200 124275 200 124276 200 124276 198
123263-2D3203 123263-2DG203 123263-TRI 197 123277 197 123278 197 123279 197 123280 197 124261 200 124263 200 124277 200 124275 200 124275 200 124276 200 124276 200 124276 200 124261 198 126261
123263-2D3203 123263-2DG203 123263-TRI 197 123277 197 123278 197 123279 197 123280 197 124261 200 124263 200 124277 200 124275 200 124275 200 124276 200 124276 200 124276 200 124276 200 124276 200 124263 198 126263
123263-2D3203 123263-2DG203 123263-TRI 197 123277 197 123278 197 123279 197 123280 197 124261 200 124263 200 124277 200 124275 200 124275 200 124276 200 124276 200 124276 200 124261 198 126261
123263-2D3203 123263-2DG203 123263-TRI 197 123277 197 123278 197 123279 197 123280 197 124261 200 124263 200 124277 200 124275 200 124275 200 124276 200 124276 200 124276 200 124276 200 124276 200 124276 200 126261
123263-2D32O3 123263-2DG2O3 123263-TRI 197 123277 197 123278 197 123279 197 123280 197 124261 200 124263 200 124274 200 124275 200 124275 200 124276 200 124276 198 126263 198 126263-TRI 198 126263-TRI 198
123263-2D32O3 123263-2DG2O3 123263-TRI 197 123277 197 123278 197 123279 197 123280 197 124261 200 124263 200 124274 200 124275 200 124275 200 124276 200 124276 200 124276 200 126261 198 126263-2D12O3 126263-TRI 198 126263-TRI 198 126277 199
123263-2D32O3 123263-2DG2O3 123263-TRI 197 123277 197 123278 197 123279 197 123280 197 124261 200 124263 200 124274 200 124275 200 124275 200 124276 200 124276 198 126263 198 126263-TRI 198 126263-TRI 198
123263-2D32O3 123263-2DG2O3 123263-TRI 197 123277 197 123278 197 123279 197 123280 197 124261 200 124263 200 124273 200 124274 200 124275 200 124276 200 124276 200 124276 200 126261 198 126263 198 126263-2DI203 126263-TRI 198 126277 199 126278 199 126279 199
123263-2D3203 123263-2DG203 123263-TRI 197 123277 197 123278 197 123279 197 123280 197 123280 197 124261 200 124263 200 124273 200 124274 200 124275 200 124276 200 124276 200 124276 200 124276 200 124276 200 124276 200 126261 198 126263 198 126263 198 126263 198 126263 198 126263 198 126263 198 126263 198 126263 198 126267 198 126277 198 126278 199 126279 199 126280 199
123263-2D32O3 123263-2DG2O3 123263-TRI 197 123277 197 123278 197 123279 197 123280 197 124261 200 124263 200 124273 200 124274 200 124275 200 124276 200 124276 200 124276 200 126261 198 126263 198 126263-2DI203 126263-TRI 198 126277 199 126278 199 126279 199
123263-2D3203 123263-2DG203 123263-TRI197 123277197 123278197 123279197 123280197 123280197 124261200 124263200 124273200 124274200 124275200 124276200 124276200 124276200 126261198 126263198 126263198 126263198 126263198 126263198 126263198 126263198 126263198 126263198 126263198 126263198 126263198 1262677
123263-2D3203 123263-2DG203 123263-TRI197 123277197 123278197 123279197 123280197 123280197 124261200 124263200 124273200 124274200 124275200 124276200 124276200 124276200 126261198 126263198 126263198 126263198 126263198 126263198 126263198 126263198 126263198 126263198 126263198 126263198 126263198 126263198 126263199 126277199 126278199 126279199 126280199 127261199 127263199
123263-2D3203 123263-2DG203 123263-TRI197 123277197 123278197 123279197 123280197 123280197 124261200 124263200 124273200 124274200 124275200 124276200 124276200 124276200 126261198 126263198 126263198 126263198 126263198 126263198 126263198 126263198 126263198 126263198 126263198 126263198 126263198 1262677
123263-2D3203 123263-2DG203 123263-TRI197 123277197 123278197 123279197 123280197 123280197 124261200 124263200 124273200 124274200 124275200 124276200 124276200 124276201 126261198 126263198 126263198 126263198 126263198 126263198 126263198 126263198 126263198 126263198 126263198 126263198 126263198 126263198 126263199 126278199 126279199 126280199 127261199 127263199 127263199 127263201204
123263-2D3203 123263-2DG203 123263-TRI197 123277197 123278197 123279197 123280197 123280197 123280197 124261200 124263200 124274200 124275200 124276203 1262632D1203 126263-2D1203 126263-2D1203 126263-2D198 126277198 126278199 126278199 126278199 126263199 126278199 126278
123263-2D3203 123263-2DG203 123263-TRI197 123277197 123278197 123279197 123279197 123280197 123280197 124261200 124263200 124274200 124275200 124276200 126261198 126263-2D1203 126263-2D3 126263-2D4198 126277199 126279199 126279199 126279199 126280199 127261199 127263199 127263199 127263199 127263199 127263199 127263199 127263
123263-2D3203 123263-2DG203 123263-TRI197 123277197 123278197 123279197 123280197 123280197 123280197 124261200 124263200 124274200 124275200 124276203 1262632D1203 126263-2D1203 126263-2D1203 126263-2D198 126277198 126278199 126278199 126278199 126263199 126278199 126278
123263-2D3203 123263-2DG203 123263-TRI197 123277197 123278197 123279197 123279197 123280197 123280197 123280197 124261200 124263200 124274200 124275200 124276200 126263198 126263.2D1203 126263-2D1203 126263-2D1203 126263-2D1203 126279199 126279199 126279199 126279199 127261199 127263199 127263199 127263199 127263199 127263199 127263199 127263199 127277199 127277
123263-2D3203 123263-2DG203 123263-TRI197 123277197 123278197 123279197 123280197 123280197 123280197 123280197 124261200 124263200 124274200 124275200 124276200 126261198 126263-2D1203 126263-2D1203 126263-2D1203 126267198 126279199 126279199 126279199 127261199 127263199 127263199 127263199 127263199 127263199 127277
123263-2D3203 123263-2DG203 123263-TRI197 123277197 123278197 123279197 123279197 123280197 123280197 123280197 124261200 124263200 124274200 124275200 124276200 126263198 126263.2D1203 126263-2D1203 126263-2D1203 126263-2D1203 126279199 126279199 126279199 126279199 127261199 127263199 127263199 127263199 127263199 127263199 127263199 127263199 127277199 127277
123263-2D3203 123263-2DG203 123263-TRI197 123277197 123278197 123278197 123278197 123278197 123278197 123278197 123279197 123280197 124261200 124263200 124274200 124275200 124276200 124276203 126263201203 126263-201203 126263-201203 126263-201203 126263201203 126277198 126278199 126278199 127261198 127263199 127263199 127263199 127277199 127278199 127278199 127278199 127278
123263-2D3203 123263-2DG203 123263-TRI197 123277197 123278197 123279197 123279197 123280197 123280197 123280197 124261200 124263200 124274200 124275200 124276203 126263198 126263203 126263203 126263198 126263198 126263198 126263198 126263198 126263198 126277198 126278199 126278199 126263199 126278199 127261199 127263199 127263199 127277199 127278199 127279
123263-2D3203 123263-2DG203 123263-TRI197 123277197 123278197 123278197 123278197 123278197 123278197 123278197 123279197 123280197 124261200 124263200 124274200 124275200 124276200 124276203 126263201203 126263-201203 126263-201203 126263-201203 126263201203 126277198 126278199 126278199 127261198 127263199 127263199 127263199 127277199 127278199 127278199 127278199 127278

132202 209
132263208
133202 211
133263210
136101181
160101 181
160201181
16316073
163177 186
163288 189
163289 189
163290 189
16416073
164161 186
164180 186
169101181
186171 187
187101181
187201181
187261 187
187262 187
188161 186
188171 187
18824173
188241 186
188261-N 184
188271-N 184
188271-TRI 184
188280 184
188281 184
188283 184
188285 184
19116073
191161 187
191180 187
201150191
201152191
201170191
201172 191
205101 192
210261 185
210270 185
217101 192
224170191
225170 191
225180 191
22724573
227245 186
227250 189
227255 189
227261 185
227261-N 185
227261-TRI 185
227270-N 185
227280 185
227281 185
227283 185
227285 185
227288 189
227289 189
227290 189
303321 182
310321 182
330070 193
332070 193
332070 193

354070 193
001070100
700700 000
366380 220
366383 220
366384 220
366385 220
366386 220
373250229
373270229
373273229
373274229
373275229
373276229
373277229
373281229
381061150
381070 150
381080 150
381081150
385270212
385273212
385274 212
385275212
385276
385277212
385278
385279212
420161 175
420180 175
421084 175
421161 175
421180 175
501870 152
503850 153
503870 152
54107045
F/1000 /F
54108045
541080
54200075
54200075 54204075
54200075
54200075 54204075 54207075
542000
54200075 54204075 54207075
54200075 54204075 54207075 54210075 54212075
54200075 54204075 54207075 54210075 54212075 54214075
$\begin{array}{c} 542000 \dots75 \\ 542040 \dots75 \\ 542070 \dots75 \\ 542100 \dots75 \\ 542120 \dots75 \\ 542140 \dots75 \\ 542140 \dots75 \\ 542170 \dots75 \end{array}$
$\begin{array}{c} 542000 \dots75 \\ 542040 \dots75 \\ 542070 \dots75 \\ 542100 \dots75 \\ 542120 \dots75 \\ 542140 \dots75 \\ 542140 \dots75 \\ 542170 \dots75 \end{array}$
$\begin{array}{c} 542000 \dots75 \\ 542040 \dots75 \\ 542070 \dots75 \\ 542100 \dots75 \\ 542120 \dots75 \\ 542140 \dots75 \\ 542170 \dots75 \\ 543078 \dots113 \\ \end{array}$
$\begin{array}{c} 542000 \dots 75 \\ 542040 \dots 75 \\ 542070 \dots 75 \\ 542100 \dots 75 \\ 542120 \dots 75 \\ 542140 \dots 75 \\ 542170 \dots 75 \\ 543078 \dots 113 \\ 543079 \dots 113 \end{array}$
$\begin{array}{c} 542000 \dots75 \\ 542040 \dots75 \\ 542070 \dots75 \\ 542100 \dots75 \\ 542120 \dots75 \\ 542140 \dots75 \\ 542170 \dots75 \\ 543078 \dots113 \\ \end{array}$
$\begin{array}{c} 542000 \dots 75 \\ 542040 \dots 75 \\ 542070 \dots 75 \\ 542100 \dots 75 \\ 542120 \dots 75 \\ 542140 \dots 75 \\ 542170 \dots 75 \\ 543078 \dots 113 \\ 543079 \dots 113 \\ 543978 \dots 113 \end{array}$
$\begin{array}{c} 542000 \dots 75 \\ 542040 \dots 75 \\ 542070 \dots 75 \\ 542100 \dots 75 \\ 542120 \dots 75 \\ 542140 \dots 75 \\ 542170 \dots 75 \\ 543078 \dots 113 \\ 543079 \dots 113 \\ 543978 \dots 113 \\ 543979 \dots 113 \end{array}$
$\begin{array}{c} 542000 \dots 75 \\ 542040 \dots 75 \\ 542070 \dots 75 \\ 542100 \dots 75 \\ 542120 \dots 75 \\ 542140 \dots 75 \\ 542170 \dots 75 \\ 543078 \dots 113 \\ 543079 \dots 113 \\ 543978 \dots 113 \end{array}$
$\begin{array}{c} 542000 \dots75 \\ 542040 \dots75 \\ 542070 \dots75 \\ 542100 \dots75 \\ 542120 \dots75 \\ 542140 \dots75 \\ 542170 \dots75 \\ 543078 \dots113 \\ 543079 \dots113 \\ 543978 \dots113 \\ 543979 \dots113 \\ 543979 \dots113 \\ 604107 \dots247 \end{array}$
$\begin{array}{c} 542000 \dots 75 \\ 542040 \dots 75 \\ 542070 \dots 75 \\ 542100 \dots 75 \\ 542120 \dots 75 \\ 542140 \dots 75 \\ 542170 \dots 75 \\ 543078 \dots 113 \\ 543079 \dots 113 \\ 543978 \dots 113 \\ 543979 \dots 113 \\ 543979 \dots 113 \\ 604107 \dots 247 \\ 604160 \dots 247 \end{array}$
$\begin{array}{c} 542000 \dots75 \\ 542040 \dots75 \\ 542070 \dots75 \\ 542100 \dots75 \\ 542120 \dots75 \\ 542120 \dots75 \\ 542140 \dots75 \\ 543078 \dots113 \\ 543079 \dots113 \\ 543978 \dots113 \\ 543979 \dots113 \\ 543979 \dots113 \\ 604107 \dots247 \end{array}$
54200075 54204075 54207075 54210075 54212075 54214075 54217075 543078113 543079113 543978113 543979113 604107247 604160247
54200075 54204075 54207075 54210075 54212075 54214075 54217075 543078113 543079113 543978113 543979113 604107247 604160247 604160.TRI248 604181247
54200075 54204075 54207075 54210075 54212075 54214075 54217075 543078113 543079113 543978113 543979113 604107247 604160247 604160.TRI248 604181247
54200075 54204075 54207075 54210075 54212075 54214075 54217075 543078113 543079113 543978113 543979113 604107247 604160247 604160.TRI248 604181247
54200075 54204075 54207075 54210075 54212075 54214075 54217075 543078113 543079113 543978113 543979113 604107247 604160247 606160247
54200075 54204075 54207075 54210075 54212075 54214075 54217075 543078113 543079113 543978113 543979113 604107247 604160247 604160.TRI248 604181247
54200075 54204075 54207075 54210075 54212075 54214075 54217075 543078113 543079113 543978113 543979113 604107247 604160247 604160.TRI248
54200075 54204075 54207075 54210075 54212075 54214075 54217075 543078113 543079113 543978113 543979113 604107247 604160247 604160.TRI248 604181247 606160247
54200075 54204075 54207075 54210075 54212075 54214075 54217075 543078113 543079113 543978113 543979113 604107247 604160247 604160.TRI248 604181247 606160247 606160.TRI248 606180247
54200075 54204075 54207075 54210075 54212075 54214075 54217075 543078113 543079113 543978113 543979113 604107247 604160247 604160.TRI248 604181247 606160247 606160.TRI248 606180247
54200075 54204075 54207075 54210075 54212075 54214075 54217075 543078113 543079113 543978113 543979113 604107247 604160247 604160247 606160247 606160247 606160247 606160248 606180247
54200075 54204075 54207075 54210075 54212075 54214075 54217075 543078113 543079113 543978113 543978113 604107247 604160247 604160.TRI248 604181247 606160247 606160.TRI248 606180247 606190248 607107247
54200075 54204075 54207075 54210075 54212075 54214075 54217075 543078113 543079113 543978113 543979113 604107247 604160247 604160247 606160247 606160247 606160247 606160248 606180247
54200075 54204075 54207075 54210075 54212075 54214075 54217075 543078113 543079113 543978113 543979113 604107247 604160247 604160247 606160247 606160247 606160247 606160247 606180247 606190248 607107248
54200075 54204075 54207075 54210075 54212075 54214075 54217075 543078113 543079113 543978113 543979113 604107247 604160247 604160247 606160247 606160247 606160247 606160247 606180247 606190248 607107248 607107248 607160247
54200075 54204075 54207075 54210075 54212075 54214075 54217075 543078113 543079113 543978113 543979113 604107247 604160247 604160247 606160247 606160247 606160247 606160247 606180247 606190248 607107248
54200075 54204075 54207075 54210075 54212075 54214075 54217075 543078113 543079113 543978113 543979113 604107247 604160247 604160247 606160247 606160247 606160247 606160247 606160247 606180247 606190248 607107248 607107248 607107248 607160247
54200075 54204075 54207075 54210075 54212075 54214075 54217075 543078113 543079113 543978113 543978113 543979113 604107247 604160247 604160247 606160247 606160247 606160247 606160247 606160247 606160247 606190248 606190248 607107248 607107248 607160247 607160247 607160247 607160248 607180248 607190248
54200075 54204075 54207075 54210075 54212075 54214075 54217075 543078113 543079113 543978113 543979113 604107247 604160247 604160247 606160247 606160247 606160247 606160247 606160247 606180247 606190248 607107248 607107248 607107248 607160247
54200075 54204075 54207075 54210075 54212075 54214075 54217075 543078113 543079113 543978113 543978113 543978113 604107247 604160247 604160247 606160247 606160247 606160247 606160247 606160247 606160247 606160247 606160247 606190248 607107248 607107248 607107248 607160247 607160247 607160247 607160247 607160248 607180247 607190248 608281228
54200075 54204075 54207075 54210075 54212075 54214075 54217075 543078113 543079113 543978113 543979113 604107247 604160247 604160247 604160-TRI248 604181247 606160247 606160247 606160247 606160247 606160247 606160247 606190248 607107248 607107248 607180247 607160247 607160247 607160247 607160247 607160247 607190248 608281228 60910152
54200075 54204075 54207075 54210075 54212075 54214075 54217075 543078113 543079113 543978113 543978113 604107247 604160247 604160247 604160247 606160247 606160247 606160247 606160247 606160247 606180247 606190248 607190248 607180247 607160247 607160247 607160247 607160247 607160247 607160247 607190248 608281228 609101152 609120152
54200075 54204075 54207075 54210075 54212075 54214075 54217075 543078113 543079113 543978113 543979113 604107247 604160247 604160247 604160-TRI248 604181247 606160247 606160247 606160247 606160247 606160247 606160247 606190248 607107248 607107248 607180247 607160247 607160247 607160247 607160247 607160247 607190248 608281228 60910152

609180 152	
609801 152	2
609820 152	,
609830 152	2
609871 152	2
612301249	h
612361249	9
612362249	9
613101 222	
614101 222	2
616201	C
616283 219	9
622201 220	ſ
622261 220	
623201	9
627102 173	ζ
62716049	J
62717049	9
6278605	1
62786011	1
6278615	1
62786111	l
62787052	2
62787011	1
6278715	1
62787111	1
62796049	
6279655	I
62796511	1
62797552	>
6279795	1
6279799	1
628102 173	ζ
62816049	
628160-TRI49	9
628161 173	3
62891050	h
62892050)
62893050)
62894050	h
62895050	J
62896049	9
628979 5	1
0200701111110	1
6289799	1
629161 173	ζ
629180174	
632180 173	3
633180 173	ζ
633181 173	5
635102174	ł
639102 173	
63916049	9
639160-TRI49	9
639161 173	
63996050)
64320142	
643201 176	
6432034	7
643203 176	
6434014	
643401 176	6
6442014	7
644201 176	
6442034	
644203 176	3

64					
	4440	01.			47
64	4440	D1.			176
64	4620	11.			. 47
	4620				
	4620				
	4620				
64	4640	01.			47
64	4640	01.			176
64	4920	01.			47
	4920				
	4920				
	4920				
	4940				
64	4940	01.	••••		176
65	5000	01.			. 161
65	5008	31.			. 161
65	5006	31.			. 161
	5010				
	5016				
	5016				
65	5018	0.	••••		65
65	5018	5.	••••		68
65	5020	01.			129
65	5020)9.			129
	5028				
	5090				
	5097				
	5097				
	5100				
65	5106	1	••••		. 161
65	5110	1			127
65	51160	0			65
65	51161	1			127
	51180				
		0		•••••	
	5120	1			120
65	5120	9.			129
65		9.			129
65 65	5120	9. 4			129 97
69 69 69	5120 5152	9. 4 6			129 97 98
90 90 90 90	5120 5152 5159	9. 4 6		· · · · · · · · · · · · · · · · · · ·	129 97 98 142
90 90 90 90 90	5120 5152 5159 5190	9. 4 1 0		·····	129 97 98 142 92
90 90 90 90 90 90	5120 5152 5159 5190 5197 5220	9. 4 1 0		· · · · · · · · · · · · · · · · · · ·	129 97 98 142 92 231
90 90 90 90 90 90 90	5120 5152 5159 5190 5197 5220 5221	9 . 4 1 0 0 .		· · · · · · · · · · · · · · · · · · ·	129 97 98 142 92 231 231
90 90 90 90 90 90 90 90 90	5120 5152 5159 5190 5197 5220 5221 5225	9. 4 6 1 0 0. 50.		· · · · · · · · · · · · · · · · · · ·	129 97 98 142 92 231 231 231
90 90 90 90 90 90 90 90 90 90 90	5120 5152 5159 5190 5197 5220 5221 5225 5226	9. 4 6 1 0 50. 50.		· · · · · · · · · · · · · · · · · · ·	129 97 98 142 92 231 231 231 231
90 90 90 90 90 90 90 90 90 90 90 90	5120 5152 5159 5190 5197 5220 5221 5225 5226	9. 4 1 0 0 50. 50. 70.			129 97 142 92 231 231 231 231 231
90 90 90 90 90 90 90 90 90 90 90 90	5120 5152 5159 5190 5197 5220 5221 5225 5226	9. 4 1 0 0 50. 50. 70.			129 97 142 92 231 231 231 231 231
90 90 90 90 90 90 90 90 90 90 90	5120 5152 5159 5190 5197 5220 5221 5225 5226	9. 4 6 1 0 50. 50. 50. 70. 90.			129 97 98 142 231 231 231 231 231 231
20 20 20 20 20 20 20 20 20 20 20 20 20 2	5120 5152 5159 5190 5197 5220 5220 5220 5220 5220 5220 5220 522	9. 4 6 1 0 0 50. 50. 70. 90. 0.			129 97 142 231 231 231 231 231 231 231 231
20 20 20 20 20 20 20 20 20 20 20 20 20 2	5120 5152 5159 5190 5197 5220 5221 5226 5226 5226 5226 5226 5226 5226	9. 4 1 0 0 50. 50. 50. 50. 50. 50. 50			129 97 98 142 231 231 231 231 231 231 168 168
20 20 20 20 20 20 20 20 20 20 20 20 20 2	5120 5152 5159 5190 5197 5220 5221 5220 5220 5220 5220 5220 5220	9. 4 6 1 0 50. 50. 50. 70. 90. 0. 0.			129 97 142 92 231 231 231 231 231 231 168 168
20 20 20 20 20 20 20 20 20 20 20 20 20 2	5120 5152 5159 5190 5197 5220 5221 5226 5227 5226 5227 5228 5227 5228 5227 5228 5227 5228 5318 5319 5418	9 . 4 6 1 0 . 0 . 30 . 30 . 0 . 0 . 0 . 0 . 0 . 0 .			129 97 98 142 231 231 231 231 231 231 168 168 168 161
20 20 20 20 20 20 20 20 20 20 20 20 20 2	5120 5152 5159 5190 5197 5220 5221 5222 5222 5222 5222 5222 5222	9 . 4 6 1 0 . 50. 50. 50. 70. 50. 70. 50. 70. 51.			129 97 98 142 231 231 231 231 231 231 168 168 168 .161 .161
20 20 20 20 20 20 20 20 20 20 20 20 20 2	5120 5152 5159 5190 5197 5220 5221 5222 5222 5222 5222 5222 5222	9. 4 6 1 0 0 50. 50. 50. 70. 50. 70. 51. 73.			129 97 98 142 231 231 231 231 231 231 168 168 .161 65
20 20 20 20 20 20 20 20 20 20 20 20 20 2	5120 5152 5159 5190 5197 5222 5221 5222 5222 5222 5222 5222 522	9 . 4 6 1 0 . 50. 50. 70. 50. 70. 50. 70. 71. 51. 73. 74.			129 97 98 142 231 231 231 231 231 231 168 168 .161 65 127
20 20 20 20 20 20 20 20 20 20 20 20 20 2	5120 5152 5159 5190 5197 5220 5221 5222 5222 5222 5222 5222 5222	9 . 4 6 1 0 . 50. 50. 70. 50. 70. 50. 70. 71. 51. 73. 74.			129 97 98 142 231 231 231 231 231 231 168 168 .161 65 127
20 20 20 20 20 20 20 20 20 20 20 20 20 2	5120 5152 5159 5190 5197 5220 5221 5222 5222 5222 5222 5222 5222	9 . 4 6 0 . 0 . 50. 70 . 50 . 70 . 70 . 71 . 71 . 75 . 75 . 76 .			129 97 98 142 231 231 231 231 231 231 168 168 65 127 127 127
20 20 20 20 20 20 20 20 20 20 20 20 20 2	5120 5152 5159 5190 5197 5220 5221 5222 5222 5222 5222 5222 5222	9 . 4 6 0 . 0 . 50. 70 . 50 . 70 . 70 . 71 . 71 . 75 . 75 . 76 .			129 97 98 142 231 231 231 231 231 231 168 168 65 127 127 127
20 20 20 20 20 20 20 20 20 20 20 20 20 2	5120 5152 5159 5190 5197 5220 5221 5222 5222 5222 5222 5222 5222	9. 4 6 0. 0. 0. 0. 0. 0. 0. 0. 0. 0. 0. 0.			129 97 98 142 231 231 231 231 231 231 168 168 .161 65 127 127 127
20 20 20 20 20 20 20 20 20 20 20 20 20 2	5120 5152 5159 5190 5197 5220 5221 5226 5227 5226 5227 5226 5227 5226 5227 5226 5227 5227	9 . 4 6 1 0 . 1 0 . 5 0 . 5 0 . 5 0 . 5 0 . 7 0 . 7 0 . 7 1 . 7 5 . 7 7 . 7 7 . 7 9 .			129 97 98 142 92 231 231 231 231 231 168 168 161 65 127 127 127 65
20 20 20 20 20 20 20 20 20 20 20 20 20 2	5120 5152 5159 5190 5197 5220 5221 5220 5221 5220 5220 5220 5220	9 . 4 6 1 0 . 1 0 . 1 0 . 1 0 . 1 0 . 1 1 0 . 1			129 97 98 142 231 231 231 231 231 231 168 168 168 168 168 168 161 65 127 127 127 65 161
20 20 20 20 20 20 20 20 20 20 20 20 20 2	5120 5152 5159 5190 5197 5222 5222 5222 5222 5222 5222 5222 52	9.4 6 1 0 0 0 0 0 0			129 97 98 142 231 231 231 231 231 231 168 168 65 127 127 127 127 65 65 61 61
20 20 20 20 20 20 20 20 20 20 20 20 20 2	5120 5152 5159 5190 5197 5222 5222 5222 5222 5222 5222 5222 52	9 . 6 . 11 . 01 . <td></td> <td></td> <td>129 97 98 142 231 231 231 231 231 231 231 168 168 168 .161 65 127 127 127 127 127 65 .161 65</td>			129 97 98 142 231 231 231 231 231 231 231 168 168 168 .161 65 127 127 127 127 127 65 .161 65
20 20 20 20 20 20 20 20 20 20 20 20 20 2	5120 5152 5159 5190 5197 5220 5221 5222 5222 5222 5222 5222 5222	9.4 6 0 0 0 0 0 0			129 97 98 142 231 231 231 231 231 231 231 168 168 65 127 127 127 127 65 65
20 20 20 20 20 20 20 20 20 20 20 20 20 2	5120 5152 5159 5190 5197 5220 5221 5222 5222 5222 5222 5222 5222	9.4 6 1 0 60. 60. 60. 60. 60. 70. 70. 70. 71. 73. 74. 75. 77. 73. 74. 75. 77. 73. 73. 74. 75. 77. 73. 73. 73. 73. 73. 73. 73. 73. 73			129 97 98 142 231 231 231 231 231 231 231 168 168 .161 65 65 66
20 20 20 20 20 20 20 20 20 20 20 20 20 2	5120 5152 5159 5190 5197 5220 5221 5220 5221 5220 5220 5220 5220	9.4 6 1 0 0 0 0 0 0			129 97 98 142 231 231 231 231 231 168 168 168 65 65 66
 50 <	5120 5152 5159 5190 5220 5221 5222 5225 5225 5225 5225 522	9.4 6 0 0 0 0 0 0			129 97 98 142 231 231 231 231 168 168 168 65 65 66 66
 50 <	5120 5152 5159 5190 5197 5220 5221 5220 5221 5220 5220 5220 5220	9.4 6 0 0 0 0 0 0			129 97 98 142 231 231 231 231 168 168 168 65 65 66 66
 50 <	5120 5152 5159 5190 5220 5221 5222 5225 5225 5225 5225 522	9.4 6 0 50.0 50 50.0 50 50.0 50 50 50.0 50 50			129 97 98 142 231 231 231 231 231 168 168 65 127 127 127 127 127 65 66 66 127

655096 127	65763158	66216054	673277228	682201227
655097 127	657631100	66261060	673281228	682273227
65509866	65763858	662610 102	673283228	682274227
655101 127				
	657638100	66263060	675001161	682275228
65516065	65764058	662630102	675061161	682276228
655161 127	657640100	66263160	675074 128	682277228
655161 127	65764158	662631 102	675075 128	682281228
65516265	657641100	66263860	675076128	68261279
65516763	65782497	662638102	675077128	68261579
65516963	65782596	66264060	67508366	68262479
65518065	65783096	662640102	67508666	68262579
65518265	65784096	66264160	67509067	68266079
65518568	657841	662641	675096 128	68267079
655201 129	65784398	66282596	675101128	68267279
655209 129	65784698	66283096	675161 128	68267879
65563063	65785097	66284096	67518066	683201227
65564063	657852	662892119	675801147	683271227
65564163	65789697	66293055	676001	683273227
65568063	65793055	66294055	676040149	683274227
655801147	65794055	66295055	676050149	683275227
65583095	65795055	66296055	676051 150	683276227
65584095	65796054	66297056	676070149	683277227
65584195	657970	66297092	676090149	684201
65584697	65797092	664102 173	67710254	688102174
65585095	658170 41	66416049	67718054	690160 41
655866117	658170-TRI 41	664160-TRI49	67797056	690160-TRI 41
655891 115	658175 41	664161 173	67797092	690170 41
655892119	658175-TRI 41	66491050	67798055	690175 41
655900142	65819043	66492050	67810182	690175-TRI 41
655901142	658190-TRI43	66494050	678101-CF184	69019043
655903142	65819543	66495050	678101-EXF83	690190-TRI43
655904142	658195-TRI43	66496050	67810482	69019543
655906	65891043	664970 51	678104-CF184	690195-TRI43
65593067	65892043	66497091	678104-CF284	69091043
65593667	65894042	66510254	678104-EXF83	69092043
65594067	65895042	665110 61	67810882	69094042
65594467	65897042	665110 103	678108-CF184	69095042
65594667	65897542	66518054	678108-CF284	69097542
65594867				690980 44
	658980 44	66561059	678108-EXF83	
65595067	65898091	665610101	67811282	69098091
65595667	658985 44	66563059	678112-CF184	690985 44
65597092	65898591	665630101	678112-CF284	69098591
65597692	659180 168	66563159	678112-EXF83	69110171
	659190 168	665631101	678116	691101149
655976-SIN92				
65598068	660160 41	66563859	678116-CF184	69116171
655981 115	660160-TRI 41	665638101	678116-CF284	691161149
65598368	660175 41	66564059	678116-EXF83	700361249
65598668	660175-TRI 41	665640101	67812482	700370249
655990	660190	66564159	678124-CF184	705063164
655994145	660190-TRI43	665641101	678124-CF284	705065164
655997145	66096042	66597092	678124-EXF83	705066164
65610171	66097542	66598054	67814082	705070164
656101149	660980 44	667201 219	678140-CF184	705071164
656161	66098091	668102 220	678140-CF284	705073164
656161	660985	669285 231	678140-EXF83	705074
656170 71			67890482	705075
	66098591	670102174		
656170 149	661160 41	67018052	67890882	705076164
65617171	661175 41	67019052	67891282	710107247
656171149	66119043	671201227	67891682	710160247
656190 71	66119543	671221228	67892482	710160-TRI248
656190 149	661195-TRI43	671273227	67894082	710180
65619171	66191043	671274227	680190 80	710183248
656191149	66192043	671275227	680195 80	716201219
657102174	66194043	671276227	68064579	717201 219
65711060	66195042	671277227	68064879	722201
657110 102	661980 44	671281227	68065879	724410191
65716054	66198092	673210228	68066079	724411191
65718554	661985 44	673271228	68066579	724412191
65761058		0000	68066879	724413191
00/010	66198592	673273228	000000	/24413131
657610 100	66198592 66210254	673274228 673274228	68167079	724413191
657610100	66210254	673274228	68167079	724414192

729101 220	775364241	781801147	78997993	977561208
731101 175	775365241	78183096	792870-906 140	977563208
731161 175	775390245	78184095	793855140	977564208
731165 175	776350242	78184196	802202 201	977565208
731170 175	776351242	78184697	802203 201	977566208
731171 175	776352242	78185096	802204 201	977567208
731175 175	776353242	781866 117	802206 201	977568208
731180 176	776354242	781892119	802225 201	977569208
731181 176	776355242	781900 142	802501 200	977570 209
731185 176	776361242	781901	802506 204	977580 209
745290245	776362242	781903 142	802576 204	977583 209
754061163	776363242	781904 142	803202 204	977584 209
754070 163	776364242	781906 142	803270 204	977585 209
756070 163	776365242	78193069	843070253	977586 209
756071 163	777350243	78193669	844070254	977587 209
760107	777351243	78194069	845070254	977588 209
760160247	777352243	78194469	846070253	977589 209
760160-TRI248	777354243	78194669	847070249	978501 213
760180 247	777355243	78194869	848070255	978561210
762070 163	777361243	78195069	848902255	978563210
762071 163	777362243	78195669	848913255	978564210
762074	777364243	78197092	848915	978565
762075163	777365243	78197492	848916255	978566 210
762076163	778350243	78197692	848921255	978567210
762077 163	778351244	781976-SIN93	848923255	978568210
767070 163	778352244	78198369	848950256	978569210
767071 163	778353244	78198669	849050 214	978570211
768160	778354244	781990 145	849070	978580211
768160-TRI248	778355244	781995 145	852076-AU 213	978583211
768180247	778361244	781997145	852076-CN 213	978584211
769190 168	778362244	782061 135	852076-EU 213	978585211
770310244	778363244	78207370	852076-JP 213	978586211
770320244	778364244	782074 135	852076-NA 213	978587211
770330244	778365244	782075 135	852076-UK 213	978588211
770340244	779160 44	782076 135	852078-AU 213	978589211
770370244	77919045	782077 135	852078-CN 213	89000002235
770380244				
	780201	78207870	852078-EU 213	89000010235
771350238	780215 137	78208070	852078-JP 213	89000020235
771351238	780261 137	78208670	852078-NA 213	89000099236
771352238	780270 137	78209270	852078-UK 213	89000100235
771353238	780271137	78209370	87807186	89000200235
771354238	780285 137	782095 135	87807285	89000500235
771355238	781061131	782096 135	87807385	89000810235
771361238	78107369	782097 135	87807485	89000820235
771362238	781074131	782101135	87807586	89001000235
771363238	781075131	78218070	95070046	89001210236
771364238	781076131	782261 138	95170046	89001220236
771365238	781077131	782270 138	95270046	89008200236
772350239	78107969	782855140	960161 192	89008300236
772351239	78108069	782900143	960177	89010000235
772352239	78108669	782904143	968177192	89012200236
772353239	78109069	78294670	975502 137	89012300236
772354239	78109169	78297493	975570 137	9607730752
772355239	78109269	783892119	976501 212	
772361239	78109369	784075132	976561206	
772362239	781095131	784075-25 132	976563206	
772363239	781096131	784076 132	976564206	
772364239	781097131	784076-25 132	976565206	
772365239	78109869	78408070	976566206	
773353240	781101131	78408670	976567206	
773363240	781162131	784101132	976568206	
774353240	78116569	784201 132	976569206	
774363240	78118269	784900143	976570207	
775350241	781185 131	784904143	976580207	
775351241	781186 131	78494670	976583207	
775352241	781201132	785285	976584207	
775353241	781201-906 132	785290	976585207	
775354241	781201-906 140	786201 137	976586207	
775355241	781209 133	786261 137	976587207	
775361241	781270 138	78797993	976588207	
775362241	781271138	788876147	976589207	
775363241	781280 133	789866117	977501 212	

GLOSSARY

1536 Well Microplates	
2 ml aspiration pipette	
24 Well ComboPlate	
384 Well Microplates131,1	
384 Well PCR Microplates	
3D Cell Culture	
48-way Datamatrix Cryo Rack	
81-way Datamatrix Cryo Rack	
96 Well ELISA Microplates	
96 Well ELISA Strip Plates	
96 Well Microplates	
96 Well PCR Microplates 96 Well Storage Box	
96-way Datamatrix Cryo Rack	
Advanced TC	54 55
Analyser Cups	
AutoFlask - Cell Culture Flask	
Bacteriology	
Biobanking Tubes	
CELLCOAT [®]	
CELLdisc	
CELLevator	
CELLhandle	85
CELLreactor	
CELLring	
CELLstage	
CELLview Dish	
CELLview Plate	
CELLview Slide	
CapMats	
Ceaprene stopper	
Cell Culture	
Cell Culture Dishes	
Cell Culture Dishes - Advanced TC	
Cell Culture Dishes - CELLCOAT® Cell Culture Dishes - Cell-Repellent Surface	
Cell Culture Flasks	
Cell Culture Flasks - Advanced TC	
Cell Culture Flasks - CELLCOAT®	
Cell Culture Inserts	
Cell Culture Microplates	
Cell Culture Multiwell Plates	
Cell Culture Roller Bottles	
Cell Culture Tubes	
Cell Scraper	
Cell Strainer	
Cell-Repellent Surface	
Contact Dishes	173
Containers for Plant Cultures	
Cryo Tubes	
Cryo storage box	
Cryo.s	
Cryo.s Biobanking Tubes sterile	
Cryo.s Rack Scanner	
Cryo.s with Barcode	
CrystalBridge	
CrystalQuick	
CrystalQuick Plus	152
Determentation and ad Omera in the	007.007
Datamatrix coded Cryo.s tubes	
Datamatrix rack for cryo tubes Disposable Inoculation Loops / Needles	
pishosanie illocalation Foohs / Meenles	

Disposal Bags Drosophila Containers	
Drosophila Containers	192
EASYstrainer Cell Strainers	
ELISA Microplates	
ELISA Strip Plates	
FourWell Plate	52
Gel-Load Pipette Tips	
Glass Bottom Microplates	
Grip stopper	
HTS-Microplates	127,128,129,131,132,135
Immuno Tubes	
Inserts for Mini Block Heater	
Lab Equipment	
Leucosep	
Lids	
Lids / Sealers / CapMats	
MASTERBLOCK [®]	
Macro Pipette Tip	
MagPen	
Magnetic 3D Cell Culture	
Magnetic Levitation	
Mass Cell Culture	
MaxiPette	
Microbiology	
Microplate Centrifuge	
Microplates	
Microplates for Compound Storage	
Mini Block Heater Mini Centrifuge	
Mini Vortex Mixer	
Molecular Biology	
Multi-Channel Pipettes	
Multipurpose Containers / Beakers	
Multiwell Plates	
Non-binding Microplates	
OncoQuick®	
OneWell Plate	
PCR 8-Tube Strips	
PCR Microplates	
PCR Tubes	
Pasteur / Serum Pipettes	
Petri Dishes	
Pipette Carrousel	
Pipette Tips238,239	
Pipettes	
Polypropylene Tubes	
Polystyrene Tubes	
Polystyrene drosophila containers	
Products for Microscopy	
Protein Crystallisation Plates	
Rack for pipette tips	
Reaction Tubes	
Roller Bottles	

SCREENSTAR Microplates	
Sapphire PCR 8-Cap Strips	
Sapphire Pipette Tips2	35,238,239,240,241,242,243,244
Sapphire Pipettes	
Screening	
Screw Caps	
Sealers	
Semi-micro / Macro Cuvette	
SensoPlate	
Separation Tubes	
Serological Pipettes	
Single-Channel Pipettes	
Single-break Strip Plates	
Streptavidin-coated microplates	
Support Rack	
Suspension Culture Flasks	
Swab Tube	

Terasaki Plates	168
ThinCert®62,100,101,	102
ThinCert® Cell Culture Inserts	,60
ThinCert® Plate	102
Transfer Pipettes	249
Triple Packed Products	248
Tube	.73
Tubes / Multipurpose Beakers	192
Two-position Cap	187
UV-Star® Microplates	147
Vortex Mixer	254
inoculation loop	175
inoculation needle	175

making a difference

making a difference

www.gbo.com

GREINER BIO-ONE GMBH FRICKENHAUSEN, GERMANY

 PHONE
 +49 7022 948-0

 FAX
 +49 7022 948-514

 E-MAIL
 info@de.gbo.com

Devices of Greiner Bio-One are to be used by properly qualified persons only in accordance with the relevant Instructions for Use (IFU), where applicable. For more information contact your local Greiner Bio-One sales representative or visit our website

All information is provided without guarantee despite careful processing. Any liability, warranty or guarantee of Greiner Bio-One GmbH is excluded. All rights, errors and changes are reserved. If not stated otherwise, Greiner Bio-One GmbH has all copyrights and/or other (user-)rights in this documents, in particular to signs such as the mentioned (word-picture-) brands and logos. Any use, duplication or any other use of the rights of Greiner Bio-One GmbH is expressly prohibited.

Media owner: Greiner Bio-One GmbH / Represented by Managing Director Bernd Klingel. The company is registered in the Commercial Register at the first instance court in Stuttgart, HRB 224604 / VAT Number: DE812585719.

(www.gbo.com).



20

LOCAL PARTNER ON OUR WEBSITE.

5

areiner

BIO-ONE